



Kuriyama of America, Inc.





## Index of Products by Series Diastixs Series Diastixs



2001™ Series Hose	10	SBDC™ TigerClamps™	59
2020™ Series Hose	12	SBDCR™ TigerClamps™	59
AL-MHA	59	SH™ Series Hose	
AL-MHD	59	SLV-DRP™ Banding Sleeves	58
AL-MHM	59	SLV-VAP™ Banding Sleeves	58
AL-MHS	59	SLV-VLT™ Banding Sleeves	58
AMPH™ Amphibian™ Series Hose	24	STIG™ Series Hose	2
BARK™ "Bark Hose" Series Hose	35	TAQ™	NEW16
BCCF™ Banding Coils	57	TBLU™ Tiger™ Blue Series Hose	52
BCRT™ Banding Coils	57	TG™ Tiger™ Green Series Hose	50
BCWF™ Banding Coils	57	TR1™ Tiger™ Series Hose	22
BW™ "Blue Water" Series Hose	42	THT™ Tiger™ Series Hose	25
CF™ Cold Flex™ Series Hose	43	TRED™ Tiger™ Red Series Hose	52
CG™/CG-SL™ "Cover Guard" Series Hose	39	TSD™ Tiger™ Series Hose	
F™ Tiger™ Suction Series Hose	41	TY™ Tiger™ Yellow Series Hose	5 <sup>-</sup>
FMCR™ "Spa Hose" Series Hose	49	UBK™ Series Hose	29
FT™ Series Hose	19	UF1™ Ureflex™ Series Hose	2
G™ Tiger™ Suction Series Hose	41	UF2™ Ureflex™ Series Hose	20
GC-C™ "Ground Cover" Series Hose	33	UFC™ Ureflex™ Series Hose	28
GT™ Series Hose	38	UV1™ Urevac™ Series Hose	3
GTF™ Series Hose	20	UVE™ Urevac™ Series Hose	3
GTFE™ Series Hose	20	UV2™ Urevac™ Series Hose	3 <sup>.</sup>
GTG™ Series Hose	38	UV3™ Urevac™ Series Hose	30
H™ Series Hose	40	UVF™ Series Hose	2 <sup>.</sup>
J™ Series Hose	40	UVFE™ Series Hose	
K™ Series Hose	40	UVPE™ Series Hose	
LK™ Lawn King™ Series Hose		VLT-SD™ Voltbuster™ Series Hose	1;
LKC <sup>™</sup> Lawn King <sup>™</sup> Series Hose	36	VOLT™ Voltbuster™ Series Hose	1 <sup>-</sup>
MH™ "Marine Hose" Series Hose	48	W™ Series Hose	4
MILK™ Series Hose	18	WBS™ Series Hose	1
MILK-LT™ Series Hose	18	WE™ Series Hose	
MULCH™ Series Hose	34	WG™ Series Hose	4
MULCH-LT™ Series Hose	34	WH™ Series Hose	4
ORV™ Series Hose	55	WOR™ Series Hose	54
OV™ Oil Vac™ Series Hose	56	WST™ Series Hose	40
PF™ Plas-T-Flow™ Series Hose	14	WSTF™ Series Hose	17
S™ Tiger™ Suction Series Hose	41	WT™ Series Hose	8

## **Index of Reference Pages**

Accessories59	Index of Products by Series	
Application Guide6-7	Index of Reference Pages	2
Care and Maintenance65	PVC and Polyurethane Resistance Guide	69-72
Cautionary Statement and Limited Warranty Back Cover	Quality Assurance	63
Chemical Resistance Guides and Warning 68-74	Recommended Practices	6
Compliance Footnotes for Tigerflex <sup>™</sup> Catalog Products63	SBR Chemical Resistance Guide	74
Effect of Temperature on Working Pressure & Vacuum Ratings67	Storage and Handling	66
EPDM Chemical Resistance Guide73	Table of Contents	
Features and Advantages Catalog Icon Guide4	Tigerflex <sup>™</sup> Accessories Compatability Chart	60-62
Features and Advantages Guide by Hose Series5	Tigerflex <sup>™</sup> Products Custom Inquiry Form	75
Flexibility64	Working Pressure Ratings	67

NOTE: Although every effort has been made to accurately show the color of the Tigerflex™ hoses in this catalog, because of the limitations of four-color process printing some of the colors shown herein may not be exact.

Because we continually examine ways to improve our products, we reserve the right to alter specifications or discontinue products without prior notice.

## **Table of Contents**



Application Guide	0-/
Features and Advantages Catalog Icon Guide	4
Features and Advantages Guide by Hose Series	5
Index of Products by Series	2
Index of Reference Pages	2
Table of Contents	3
Food Grade:	
WT™ Series Hose	8
WE™ Series Hose	9
2001™ Series Hose	10
Voltbuster™ VOLT™ Series Hose	12
2020™ Series Hose	13
Voltbuster™ VLT-SD™ Series Hose	14
WBS™ Series Hose	15
TAQ™ Series HoseIEW	16
WSTF™ Series Hose	17
MILK™ Series Hose	18
MILK-LT™ Series Hose	
FT™ Series Hose	
GTF™ Series Hose	
GTFE™ Series Hose	
UVF™ Series Hose	
UVFE™ Series HoseNEW	
Plas-T-Flow <sup>TM</sup> PF <sup>TM</sup> Series Hose	14
Material Handling:	
Material namumu:	
•	22
Tiger™ TR1™ Series Hose	
Tiger <sup>™</sup> TR1 <sup>™</sup> Series Hose Tiger <sup>™</sup> THT <sup>™</sup> Series Hose	23
Tiger <sup>™</sup> TR1 <sup>™</sup> Series Hose	23 24
Tiger <sup>TM</sup> TR1 <sup>TM</sup> Series Hose	23 24 26
Tiger <sup>TM</sup> TR1 <sup>TM</sup> Series Hose	23 24 26
Tiger <sup>TM</sup> TR1 <sup>TM</sup> Series Hose	23 24 26 27
Tiger <sup>TM</sup> TR1 <sup>TM</sup> Series Hose	23 24 26 27 29
Tiger <sup>TM</sup> TR1 <sup>TM</sup> Series Hose	23 24 26 27 29 28
Tiger <sup>TM</sup> TR1 <sup>TM</sup> Series Hose	23 24 26 27 29 30 31
Tiger <sup>TM</sup> TR1 <sup>TM</sup> Series Hose Tiger <sup>TM</sup> THT <sup>TM</sup> Series Hose Amphibian <sup>TM</sup> AMPH <sup>TM</sup> Series Hose Ureflex <sup>TM</sup> UF2 <sup>TM</sup> Series Hose Ureflex <sup>TM</sup> UF1 <sup>TM</sup> Series Hose UBK <sup>TM</sup> Series Hose Ureflex <sup>TM</sup> UFC <sup>TM</sup> Series Hose Urevac <sup>TM</sup> UV3 <sup>TM</sup> Series Hose Urevac <sup>TM</sup> UV2 <sup>TM</sup> Series Hose UVPE <sup>TM</sup> Series Hose	23 24 26 27 29 28 30 31
Tiger <sup>TM</sup> TR1 <sup>TM</sup> Series Hose Tiger <sup>TM</sup> THT <sup>TM</sup> Series Hose Amphibian <sup>TM</sup> AMPH <sup>TM</sup> Series Hose Ureflex <sup>TM</sup> UF2 <sup>TM</sup> Series Hose Ureflex <sup>TM</sup> UF1 <sup>TM</sup> Series Hose UBK <sup>TM</sup> Series Hose Ureflex <sup>TM</sup> UFC <sup>TM</sup> Series Hose Urevac <sup>TM</sup> UV3 <sup>TM</sup> Series Hose Urevac <sup>TM</sup> UV2 <sup>TM</sup> Series Hose Urevac <sup>TM</sup> UV2 <sup>TM</sup> Series Hose UVPE <sup>TM</sup> Series Hose "Ground Cover" GC-C <sup>TM</sup> Series Hose	23 24 26 29 28 30 31 32
Tiger <sup>TM</sup> TR1 <sup>TM</sup> Series Hose Tiger <sup>TM</sup> THT <sup>TM</sup> Series Hose Amphibian <sup>TM</sup> AMPH <sup>TM</sup> Series Hose Ureflex <sup>TM</sup> UF2 <sup>TM</sup> Series Hose Ureflex <sup>TM</sup> UF1 <sup>TM</sup> Series Hose UBK <sup>TM</sup> Series Hose Ureflex <sup>TM</sup> UFC <sup>TM</sup> Series Hose Urevac <sup>TM</sup> UV3 <sup>TM</sup> Series Hose Urevac <sup>TM</sup> UV2 <sup>TM</sup> Series Hose UVPE <sup>TM</sup> Series Hose  UVPE <sup>TM</sup> Series Hose "Ground Cover" GC-C <sup>TM</sup> Series Hose MULCH <sup>TM</sup> Series Hose	23 24 26 27 29 30 31 32 33
Tiger <sup>TM</sup> TR1 <sup>TM</sup> Series Hose Tiger <sup>TM</sup> THT <sup>TM</sup> Series Hose Amphibian <sup>TM</sup> AMPH <sup>TM</sup> Series Hose Ureflex <sup>TM</sup> UF2 <sup>TM</sup> Series Hose Ureflex <sup>TM</sup> UF1 <sup>TM</sup> Series Hose UBK <sup>TM</sup> Series Hose Ureflex <sup>TM</sup> UFC <sup>TM</sup> Series Hose Urevac <sup>TM</sup> UV3 <sup>TM</sup> Series Hose Urevac <sup>TM</sup> UV2 <sup>TM</sup> Series Hose UVPE <sup>TM</sup> Series Hose "Ground Cover" GC-C <sup>TM</sup> Series Hose MULCH-LT <sup>TM</sup> Series Hose	23 24 26 27 29 30 31 32 33 34
Tiger <sup>TM</sup> TR1 <sup>TM</sup> Series Hose Tiger <sup>TM</sup> THT <sup>TM</sup> Series Hose Amphibian <sup>TM</sup> AMPH <sup>TM</sup> Series Hose Ureflex <sup>TM</sup> UF2 <sup>TM</sup> Series Hose Ureflex <sup>TM</sup> UF1 <sup>TM</sup> Series Hose UBK <sup>TM</sup> Series Hose Ureflex <sup>TM</sup> UFC <sup>TM</sup> Series Hose Urevac <sup>TM</sup> UV2 <sup>TM</sup> Series Hose Urevac <sup>TM</sup> UV2 <sup>TM</sup> Series Hose UVPE <sup>TM</sup> Series Hose "Ground Cover" GC-C <sup>TM</sup> Series Hose MULCH <sup>TM</sup> Series Hose MULCH <sup>TM</sup> Series Hose "Bark Hose" BARK <sup>TM</sup> Series Hose	23 24 26 29 30 31 32 33 34 34
Tiger <sup>TM</sup> TR1 <sup>TM</sup> Series Hose Tiger <sup>TM</sup> THT <sup>TM</sup> Series Hose Amphibian <sup>TM</sup> AMPH <sup>TM</sup> Series Hose Ureflex <sup>TM</sup> UF2 <sup>TM</sup> Series Hose Ureflex <sup>TM</sup> UF1 <sup>TM</sup> Series Hose UBK <sup>TM</sup> Series Hose Ureflex <sup>TM</sup> UFC <sup>TM</sup> Series Hose Urevac <sup>TM</sup> UV3 <sup>TM</sup> Series Hose Urevac <sup>TM</sup> UV2 <sup>TM</sup> Series Hose UVPE <sup>TM</sup> Series Hose "Ground Cover" GC-C <sup>TM</sup> Series Hose MULCH <sup>TM</sup> Series Hose MULCH-LT <sup>TM</sup> Series Hose "Bark Hose" BARK <sup>TM</sup> Series Hose STIG <sup>TM</sup> Series Hose	23 24 26 29 30 31 32 33 34 34
Tiger <sup>TM</sup> TR1 <sup>TM</sup> Series Hose Tiger <sup>TM</sup> THT <sup>TM</sup> Series Hose Amphibian <sup>TM</sup> AMPH <sup>TM</sup> Series Hose Ureflex <sup>TM</sup> UF2 <sup>TM</sup> Series Hose Ureflex <sup>TM</sup> UF1 <sup>TM</sup> Series Hose UBK <sup>TM</sup> Series Hose Ureflex <sup>TM</sup> UFC <sup>TM</sup> Series Hose Urevac <sup>TM</sup> UV3 <sup>TM</sup> Series Hose Urevac <sup>TM</sup> UV2 <sup>TM</sup> Series Hose UVPE <sup>TM</sup> Series Hose "Ground Cover" GC-C <sup>TM</sup> Series Hose "Ground Cover" GC-C <sup>TM</sup> Series Hose MULCH-LT <sup>TM</sup> Series Hose "Bark Hose" BARK <sup>TM</sup> Series Hose STIG <sup>TM</sup> Series Hose	2324262930313233343435
TigerTM TR1TM Series Hose TigerTM THTTM Series Hose AmphibianTM AMPHTM Series Hose UreflexTM UF2TM Series Hose UreflexTM UF1TM Series Hose UreflexTM UF1TM Series Hose UreflexTM UFCTM Series Hose UrevacTM UV3TM Series Hose UrevacTM UV2TM Series Hose UVPETM Series Hose "Ground Cover" GC-CTM Series Hose MULCHTM Series Hose MULCH-LTTM Series Hose "Bark Hose" BARKTM Series Hose STIGTM Series Hose  Ducting: Lawn KingTM LKTM Series Hose	232426292830313233343524
TigerTM TR1TM Series Hose TigerTM THTTM Series Hose AmphibianTM AMPHTM Series Hose UreflexTM UF2TM Series Hose UreflexTM UF1TM Series Hose UBKTM Series Hose UreflexTM UFCTM Series Hose UrevacTM UFCTM Series Hose UrevacTM UV2TM Series Hose UrevacTM UV2TM Series Hose UVPETM Series Hose "Ground Cover" GC-CTM Series Hose MULCHTM Series Hose MULCHTM Series Hose "Bark Hose" BARKTM Series Hose STIGTM Series Hose Ducting: Lawn KingTM LKTM Series Hose Lawn KingTM LKCTM Series Hose	2324262928303132333434353435
TigerTM TR1TM Series Hose TigerTM THTTM Series Hose AmphibianTM AMPHTM Series Hose UreflexTM UF2TM Series Hose UreflexTM UF1TM Series Hose UreflexTM UF1TM Series Hose UreflexTM UFCTM Series Hose UrevacTM UV3TM Series Hose UrevacTM UV2TM Series Hose UVPETM Series Hose "Ground Cover" GC-CTM Series Hose MULCHTM Series Hose MULCH-LTTM Series Hose "Bark Hose" BARKTM Series Hose STIGTM Series Hose Ducting: Lawn KingTM LKTM Series Hose UrevacTM UV1TM/UVETM Series Hose UrevacTM UV1TM/UVETM Series Hose	
TigerTM TR1TM Series Hose TigerTM THTTM Series Hose AmphibianTM AMPHTM Series Hose UreflexTM UF2TM Series Hose UreflexTM UF1TM Series Hose UreflexTM UF1TM Series Hose UreflexTM UFCTM Series Hose UrevacTM UV3TM Series Hose UrevacTM UV2TM Series Hose UVPETM Series Hose "Ground Cover" GC-CTM Series Hose MULCHTM Series Hose MULCH-LTTM Series Hose "Bark Hose" BARKTM Series Hose STIGTM Series Hose Ducting: Lawn KingTM LKTM Series Hose UrevacTM UV1TM/UVETM Series Hose UrevacTM UV1TM/UVETM Series Hose UrevacTM UV1TM/UVETM Series Hose UrevacTM UV1TM/UVETM Series Hose GTTM Series Hose	232426293031323334352436363738
TigerTM TR1TM Series Hose TigerTM THTTM Series Hose AmphibianTM AMPHTM Series Hose UreflexTM UF2TM Series Hose UreflexTM UF1TM Series Hose UreflexTM UF1TM Series Hose UreflexTM UFCTM Series Hose UrevacTM UV3TM Series Hose UrevacTM UV2TM Series Hose UVPETM Series Hose "Ground Cover" GC-CTM Series Hose MULCHTM Series Hose MULCH-LTTM Series Hose "Bark Hose" BARKTM Series Hose STIGTM Series Hose Ducting: Lawn KingTM LKTM Series Hose UrevacTM UV1TM/UVETM Series Hose UrevacTM UV1TM/UVETM Series Hose	

Liquid Suction:
H <sup>™</sup> Series Hose40
J™ Series Hose40
K™ Series Hose40
Tiger™ Suction F™ Series Hose41
Tiger™ Suction G™ Series Hose41
Tiger™ Suction S™ Series Hose41
"Blue Water" BW™ Series Hose42
Coldflex <sup>TM</sup> CF <sup>TM</sup> Series Hose43
W™ Series Hose44
WH™ Series Hose45
SH™ Series Hose45
WST™ Series Hose46
WG™ Series Hose47
"Marine Hose" MH™ Series Hose48
"Spa Hose" FMCR™ Series Hose49
Tiger™ Green TG™ Series Hose50
Tiger™ Yellow TY™ Series Hose51
Tiger™ Red TRED™ Series Hose
Tiger™ Blue TBLU™ Series Hose
Tiger™ TSD™ Series Hose53
WOR™ Series Hose54
ORV™ Series Hose55
Oil Vac <sup>™</sup> OV <sup>™</sup> Series Hose56
Oil Vac <sup>™</sup> OV <sup>™</sup> Series Hose
Accessories:
Accessories:  Banding Coils
Accessories:  Banding Coils
Accessories:  Banding Coils
Accessories:Banding Coils
Accessories:         57           Banding Coils
Accessories:       57         Banding Coils
Accessories:Banding Coils
Accessories:  Banding Coils
Accessories:  Banding Coils
Accessories:  Banding Coils
Accessories:  Banding Coils
Accessories:  Banding Coils
Accessories:  Banding Coils
Accessories:  Banding Coils
Accessories:  Banding Coils
Accessories:  Banding Coils
Accessories:  Banding Coils
Accessories:  Banding Coils

The trademarks contained in this publication are trademarks of Kuriyama of America, Inc. The "Tigerflex" design trademarks contained in this publication are trademarks of Tigers Polymer Corporation.

NOTE: Although every effort has been made to accurately show the color of the Tigerflex™ hoses in this catalog, because of the limitations of four-color process printing some of the colors shown herein may not be exact.

## Features & Advantages Catalog Icon Guide DIASTIX





**Abrasion Resistant** – Indicates hoses designed to help resist internal wear caused by the transfer of abrasive materials.



**Abrasion Resistant Plus** – Indicates hoses designed to help resist internal wear caused by the transfer of highly abrasive materials.



"Cold-Flex" Materials – Indicates hoses formulated to remain flexible in sub-zero temperatures.



**Easy Slide** – Indicates hoses with an external rigid helix designed to slide easily over rough surfaces. Easy-to-handle.



**Food Grade** – Indicates hoses which comply with applicable FDA requirements for food contact. Several of these hoses also meet USDA and 3-A requirements.



**Oil Resistant** – Indicates hoses which exhibit resistance to animal and petroleum based oils.



**Static Dissipative** – Indicates hoses formulated with static dissipative compounds or hoses containing a grounding wire to help prevent the build-up of static electricity.



**Transparent Construction** – Indicates hoses with a transparent or semi-transparent tube. These hoses allow the user visual confirmation of material flow, and the ability to see if material or condensation has collected in the hose tube.



**Water** – Indicates hoses which can be used for freshwater and saltwater transfer.

## Features & Advantages Guide By Hose Series















STATIC





	ABRASION RESISTANT	ABRASION RESISTANT PLUS	"COLD-FLEX" MATERIALS	EASY SLIDE	FOOD GRADE	OIL RESISTANT	STATIC DISSIPATIVE	TRANSPARENT CONSTRUCTION	WATER
Food Grade:									
2001		v			V	V	v	v	
2020		X	х	Х	X	X	X	X	
FT		_ ^		^	X		^	X	х
GTF				X	X			X	X
GTFE				х	X		х	X	Х
MILK					Х			Х	X
MILK-LT			Х		х			Х	Х
PF		х	х	х		х	х	х	
TAQ				х	Х				Х
UVF	х		х	х	х	х		х	
UVFE	х		x	x	х	х	х	х	
VOLT/VLT-SD		х	х	х	х	х	х	х	
WBS	х				х		х	х	х
WE	х				х		х	х	х
WSTF				х	х			х	х
WT	х				х			х	х
Material Handling:									
АМРН		х	х			х	х		х
BARK	х			х				х	х
GC-C	х	1	х			х		х	
MULCH	х	i i				ĺ		х	х
MULCH-LT	х	i	х					х	х
STIG		х	х			х	х		
TR1		х	х				х		х
ТНТ	х		х	х			х		х
UBK		х	х	х		х	х		
UF1		х	х			х	х		
UF2		х	х			х	х		
UFC		х	х			х	х	х	
UV-2	х		х	х		х	х	х	
UV-3		х	х	х		х	х	х	
UVPE	х		х			x	х	х	
Ducting:									
CG/CG-SL				х				х	х
GT				х				х	x
GTG				x				- 7.	X
LK	Х		Х	x					X
LKC	X		X	X				х	X
UV1/UVE	X		X	X		х	х	X	^
	^			^		^	^	^	
Liquid Suction:			v					v	v
CF	v		x				х	Х	X
F/G/S	Х		^				^	Х	X
H/J/K								х	X
MH						3.5			X
ORV		Y	Y			X		Y	Х
ov		х	Х			Х		Х	
SPA									X
TG/TY/TRED/TBLU			X	X					X
TSD			X	х					Х
W			Х					х	Х
WG									х
WH/SH			х					х	х
WOR						х			х
WST								х	х

NOTE: For details regarding the features & advantages listed, refer to the catalog page for each product.

Because we continually examine ways to improve our products, we reserve the right to alter specifications or discontinue products without prior notice.

## **Application Guide**



<ul><li><b>+</b> = Primary Applications</li><li>✓ = Secondary Applications</li></ul>		Food Grade									Material Handling													
	2001	2020	FT	GTF/ GT FE	MILK/ MILK- LT	PF	TAQ	UVF/ UVFE	VLT- SD	VOLT	WBS	WE	WSTF	WT	AMPH	BARK	GC- C	MULCH/ MULCH- LT	STIG	TR1	THT	UBK	UF1	UF2
Agricultural dry fertilizers				-											+							+	+	
Agricultural liquid fertilizers						İ															+			
Agri-foam systems																								
Air seeder lines															+							+	+	
Bulk truck and railcar unloading	1	+				+			+	+		~		~					~	~			~	~
Cable and hose bundle protection																								
Concrete resurfacing dust collection																					~			
Drain lines														~										
Ducting, ventilation & fume removal				+				+													~			
Dust collection				~			Ì	+													~			
Fish suction													~											
Fly ash collection										+					+				+	+	+	+	+	+
Food grade blower and ducting systems				+			+	+																
Food grade liquids - water, beer, wine and juice			+	_	+		+	_					+	+										
Food grade material handling - heavy duty abrasive	+	+			•				+	+	~	~		-										
		<u>T</u>							<b>T</b>		+	+	+											
Food grade material handling - standard duty	~	-	~	~				-		-	+	+	+	+										
Gold dredging															_			~		_	_			
Hydro excavation			-	-	-		-								+					+	+			
Ice transfer			+	~	+		+						+	~										
Industrial vacuum equipment	~	~							+	+	~	~		~	+				+	+	+	+	+	+
Insulation blowing		ļ							<u> </u>															
Irrigation lines																								
Lawn and leaf collection																+	~	~						
Liquid manure handling		<u> </u>		<u> </u>	<u> </u>	<u> </u>								<u> </u>										Ш
Marine bilge discharge																								
Marine plumbing																								
Material chutes	~	~		~	<u> </u>	~		~	+	+	~	~		~	~				+	~	+	~	+	+
Material handling - heavy duty abrasive	+	+				+			+	+	~	~		~	+		+		+	+	~	+	+	+
Material handling - standard duty	~	~	~	~				~	1	~	+	+		+	~	+	+	+	~	+	+	~	~	1
Material handling - light duty				+				~			1	~		~							>			
Milk and dairy product transfer			+		+																			
Milling machine scrap recovery						+			+	+					+				+	+	+	+	+	+
Mining applications (MSHA)																								
Mulch, bark, wood chips, other surfacing materials																+	+	+						
Oil skimming																								
Oil sluries															V									
Oil suction		~				V			~	V					~				~			~	~	~
Pharmaceutical product transfer	+			+				+		+	+	+	~	+										
Plastic processing equipment	+	1	1	1		+		~	+	+	+	+		+								~	~	
Pneumatic conveying systems	+		V			Ť			+	+	+	+		+										
Poultry processing			+		1				-	•				+										
Pumps, rental and construction dewatering														•							~			
Pumps, trash																								
Recreational vehicle (RV) pluming																								
Rock dusting																					~			
Rock, gravel, sand and crushed concrete vacuuming						~									+				+	+	+	+	+	+
Septic and wastewater handling																			•		~			
Sewer truck boom hose															+				\ \ \ \	+	+	~	_	1
Shot blast recovery															+				+	+	-	+	+	+
-															+				•	+		•		
Slurry handling															T					_	+			
Soil, seed and compost delivery																+	+	+						
Spa, pool and hot tub pluming																								
Suction and discharge		+					+		+				+											
Wand hose							_									~				+		~		
Water suction - heavy duty			+				+						+		~				~	~				~
Water suction - standard duty			~		+		~				~		~	~										

**CAUTION NOTE:** This application guide provides information on typical hose applications. Actual results may vary due to variances in the operating conditions involving temperature, chemical resistance, working pressure, etc. Please refer to the specifications printed for each product in this catalog, along with information regarding chemical resistance and our Cautionary Statement, to better insure successful results.

## **Application Guide**



<b>+</b> = Primary Applications  ✓ = Secondary Applications			eri dlii			Ducting						Liquid Suction											
	UFC	UV2	UV3	UVPE	CG/ CG-SL	GT/ GTG	LK/ LKC	UV1/ UVE	UVFE	BW	CF	F/G/S	H/J/K	МН	OV	SPA	TG/TY/ TRED/ TBLU	TSD	W	WG	WH/ SH	WOR/ ORV	WST
Agricultural dry fertilizers	+	+									~	~	V										
Agricultural liquid fertilizers										~	~	~	+				+	+	~	~			
Agri-foam systems											1	~	~				V	+					
Air seeder lines	+	+									~	~	+										
Bulk truck and railcar unloading																							
Cable and hose bundle protection					+	~	~														~		
Concrete resurfacing dust collection		~						+															
Drain lines					~	+				~		~	+	+		+			~	V	+		
Ducting, ventilation & fume removal					~	+	1	+	+														
Dust collection		+	+		V	+	+	+	+												+		
Fish suction										V									+	+			+
Fly ash collection																							
Food grade blower and ducting systems									+														
Food grade liquids - water, beer, wine and juice																							
Food grade material handling - heavy duty abrasive																							
Food grade material handling - standard duty									~														
Gold dredging										~									+	+	+		~
Hydro excavation																							
Ice transfer										~	~								~				
Industrial vacuum equipment	+		~	~																			
Insulation blowing		1	1			1		+											~	v	1		
Irrigation lines										V	+	+	+				+	~	~	~			+
Lawn and leaf collection		İ	İ			~	+	~													~		
Liquid manure handling											~						+	+					
Marine bilge discharge										V	V		~	+			+	~			~		
Marine plumbing														+									
Material chutes	+	+	1	~		1	~	+	~						+								
Material handling - heavy duty abrasive	+	V	+	+											+								
Material handling - standard duty	1	+	1	+		V	~	+	~		+				1				1	1			
Material handling - light duty						+	+	V	~												1		
Milk and dairy product transfer																							
Milling machine scrap recovery	+		+	V											~								
Mining applications (MSHA)					+								+										
Mulch, bark, wood chips, other surfacing materials						~	~																
Oil skimming															~							+	
Oil sluries															1							+	
Oil suction	~	~	V	~											+							+	
Pharmaceutical product transfer			*	•					+						-								
Plastic processing equipment	+		+	+					-														
Pneumatic conveying systems	•		<u>٠</u>	-					_														
Poultry processing																							
Pumps, rental and construction dewatering										+	+	+	+				+	+	+	+			+
Pumps, trash										+	+	+	+				+	+	+	+			+
Recreational vehicle (RV) pluming													•	+				•			_		•
Rock dusting												~	+							+			
Rock, gravel, sand and crushed concrete vacuuming			V	~									_							-			
Septic and wastewater handling										~	~						+	+					
Sewer truck boom hose																							
Shot blast recovery	+		V																				
Slurry handling										~	+	~						V	+		_		
1 *							1				_								_				
Soil, seed and compost delivery  Spa, pool and hot tub pluming																+							
																-		_					
Suction and discharge								,										+					+
Wand hose		+					~	~										_	-				
Water suction - heavy duty										~	+	+	-					+	+	+			+
Water suction - standard duty										+	~	~	+	~	~	~	+	~	~	~	+	~	~













### **General Applications:**

- Food grade liquids such as potable water, beer, wine and juice
- Food grade material handling standard duty
- Material handling standard duty
- Pharmaceutical product transfer
- Plastic processing equipment
- Pneumatic conveying equipment
- Poultry processing

Construction: PVC tube with rigid PVC helix.

### **Service Temperature Range:**

-4°F (-20°C) to +150°F (+65°C)\*

### **Features and Advantages:**

 Superior Product Design - Tigerflex™ WT™ series hoses are an industry standard for pneumatic material handling due to our specially engineered compound, innovative design and uncompromising quality control. Provides the ideal combination of light weight, flexibility and durability.



- Food Grade Materials Hose complies with applicable FDA<sup>(03)</sup> and 3-A<sup>(01)</sup> requirements. Hose approved by USDA<sup>(12)</sup> for use in meat and poultry plants.
- **Transparent Construction** "See-the-flow." Allows for visual confirmation of material flow.
- Convoluted Outer Cover Provides increased hose flexibility.
- Phthalate Free

Nomina	Nominal Specifications														
Series	ı	D	0	D		king re (psi)		uum Hg (in)	Min. Bending Radius	Standard Length	Weight				
Number	(in)	(mm)	(in)	(mm)	68°F	104°F	68°F	104°F	at 68°F (in)	(ft)	(lbs/ft)				
WT100	1	25.4	1.30	33.0	55	30	28	28	2	100/50	0.21				
WT125	1-1/4	31.7	1.60	40.6	50	25	28	28	2	100/50	0.28				
WT150	1-1/2	38.1	1.92	48.8	50	25	28	28	3	100/50	0.35				
WT200	2	50.8	2.40	61.0	40	20	28	24	4	100/50	0.56				
WT225	2-1/4	57.2	2.74	69.6	40	20	28	24	4.5	100/50	0.65				
WT250	2-1/2	63.5	2.99	75.9	40	20	28	24	5	100/50	0.77				
WT300	3	76.2	3.64	92.5	40	20	28	24	6	100/50	1.10				
WT350	3-1/2	88.9	4.21	107.0	35	18	28	24	8	100/50	1.48				
WT400	4	101.6	4.72	120.0	35	18	24	22	10	100/50	1.80				
WT500	5	127.0	5.74	145.8	30	15	24	22	16	100/50/20	2.34				
WT600	6	152.4	6.91	175.5	30	15	24	22	18	100/50/20	3.70				
WT800	8	203.2	8.97	227.8	20	10	20	18	36	50/20	5.53				
WT45M	1.77	45.0	2.09	53.0	45	25	28	24	4	100/50	0.44				
WT57M	2.24	57.0	2.68	68.0	40	20	28	24	4.5	100/50	0.64				
WT60M	2.36	60.0	2.8	71.1	40	20	28	24	4.5	100/50	0.71				

NOTE: Service life may vary depending on operating conditions and type of material being conveyed.

NOTE: For details of the following compliances, refer to footnotes listed on page 63.

\*Actual service temperature range is application dependent.

 $3A^{(01)}$ , BSE/TSE<sup>(02)</sup>, FDA<sup>(03)</sup>, PHTHALATE FREE<sup>(10)</sup>, RoHS<sup>(11)</sup>, USDA<sup>(12)</sup>















 Superior Product Design - Tigerflex™ WE™ series hoses are an industry standard for pneumatic material handling, due to our specially engineered compound, innovative design and uncompromising quality control. Provides the ideal combination of light weight, flexibility and durability.

**Features and Advantages:** 

• Food Grade Materials - Hose complies with applicable FDA(03) requirements. Hose approved by USDA<sup>(12)</sup> for use in meat and poultry plants.

**Nominal Specifications** 

## **WE**<sup>™</sup> Series



#### **General Applications:**

- Food grade material handling standard duty
- Material handling standard duty
- Pharmaceutical product transfer
- Plastic processing equipment
- Pneumatic conveying equipment

Construction: PVC tube with rigid PVC helix and grounding wire.

### **Service Temperature Range:**

-4°F (-20°C) to +150°F (+65°C)\*

- **Grounding Wire –** Multi-strand wire helps prevent the build-up of static electricity for added safety and to help keep material flowing smoothly. It's embedded within the rigid helix to prevent contamination of transferred materials.
- Transparent Construction "See-the-flow." Allows for visual confirmation of material flow.
- Convoluted Outer Cover Provides increased hose flexibility.
- Phthalate Free

#### Min. Working Vacuum Bending **Standard** ID OD. Pressure (psi) Rating Hg (in) Series Length Weight Radius 68°F 104°F 68°F 104°F (in) (mm) (in) (mm) at 68°F (in) (lbs/ft) Number (ft) WE100 0.21 25.4 1.30 33.0 55 30 28 28 2 100/50 1 WE125 1-1/4 32.0 1.65 42.0 50 25 28 28 2 100/60/50 0.33 WE150 1-1/238.1 1.93 49.0 50 25 28 28 3 100/60/50 0.43 WE200 2 50.8 2.48 63.0 40 20 28 24 4 100/60/50 0.58 WE225 2-1/4 57.2 2.80 40 20 28 24 71.0 4.5 100/60/50 0.65 WE250 2-1/2 63.5 3.07 76.5 40 20 28 24 5 100/60/50 0.89 WE300 3 76.2 91.5 40 20 28 24 6 100/60/50 1.25 3.64 WE350 3-1/288.9 4.27 108.5 35 18 28 24 8 100/60/50 1.55 WE400 120.0 24 20 100/60/50 4 101.6 4.72 35 18 10 1.93 5 WE500 127.0 5.74 146.0 30 15 24 20 16 60/50/20 2.40 6 175.5 30 20 60/50/20 WE600 152.4 6.81 15 24 18 3.70 8 230.0 WE800 204.8 9.06 20 10 20 18 36 20 5.62 1.77 2.20 55.8 45 25 28 24 60 WE45M 45.0 4 0.46

2.80 NOTE: Service life may vary depending on operating conditions and type of material being conveyed.

2.76

NOTE: For details of the following compliances, refer to footnotes listed on page 63.

\*Actual service temperature range is application dependent.

2.24

2.36

✓ CAUTION: This product is designed to dissipate static electricity when the embedded grounding wire is physically extracted and securely connected to ground, through the fitting or by other means.

40

40

20

20

28

28

24

24

4.5

4.5

60

100/50

**BSE/TSE**<sup>(02)</sup>, **FDA**<sup>(03)</sup>, **PHTHALATE FREE**<sup>(10)</sup>, **RoHS**<sup>(11)</sup>, **USDA**<sup>(12)</sup>
Because we continually examine ways to improve our products, we reserve the right to alter specifications or discontinue products without prior notice.

57.0

60.0

70.0

71.1

0.64

0.71

WE57M

WE60M











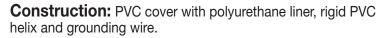


## 2001<sup>™</sup> Series

**Heavy Duty Food Grade Polyurethane Lined Material Handling Hose** With Grounding Wire

#### **General Applications:**

- Food grade material handling heavy duty abrasive
- Material handling heavy duty abrasive
- Pharmaceutical product transfer
- Plastic processing equipment
- Pneumatic conveying equipment





-4°F (-20°C) to +150°F (+65°C)\*

## **Features and Advantages:**

- Extra Thick Abrasion Resistant Polyurethane **Liner -** Designed for dry applications where severe abrasion is a factor. Provides for longer hose life and lower operating costs versus rubber or PVC hoses.
- Food Grade Materials Hose cover complies with applicable FDA(03) requirements. Hose liner complies with applicable FDA(04) requirements. Hose approved by USDA<sup>(12)</sup> for use in meat and poultry plants.
- Phthalate Free







- **Grounding Wire –** Multi-strand wire helps prevent the build-up of static electricity for added safety and to help keep material flowing smoothly. It's embedded within the rigid helix to prevent contamination of transferred materials.
- Transparent Construction "See-the-flow." Allows for visual confirmation of material flow.
- Convoluted Outer Cover Provides increased hose flexibility.

9

60

• Oil Resistant Polyurethane Liner - Resists most animal and petroleum based oils.

#### **Nominal Specifications** Min. Working **Vacuum Standard** ID 0D Pressure (psi) Bending Rating Hg (in) **Series** Weight Radius Length (in) (mm) 68°F 104°F 68°F 104°F Number (mm) (in) at 68°F (in) (lbs/ft) (ft) 1-1/2 1.88 2001-150 38.1 47.8 50 25 Full 28 0.48 6 60 2001-200 50.8 40 20 28 7 60 2 2.44 62.0 Full 0.67 2-1/2 63.5 40 Full 28 8 0.92 2001-250 3.12 77.2 20 60

40

2001-300 3.70 2001-400 4 101.6 4.80 122.0 35 18 Full 28 15 60/20 2.17 2001-500 5 127.0 5.81 147.6 35 18 28 25 23 60/20 2.77 2001-600 152.4 6.93 176.0 30 15 28 25 26 60/20 3.90 25 30 2001-700 178.8 8.08 205.2 30 15 28 60/20 5.20 36 2001-800 203.2 9.28 235.8 30 15 25 20 6.65

20

Full

28

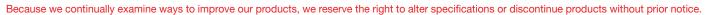
NOTE: Service life may vary depending on operating conditions and type of material being conveyed.

NOTE: For details of the following compliances, refer to footnotes listed on page 63.

76.2

3

BSE/TSE<sup>(02)</sup>, FDA<sup>(03)</sup>, FDA<sup>(04)</sup>, PHTHALATE FREE<sup>(10)</sup>, RoHS<sup>(11)</sup>, USDA<sup>(12)</sup>



94.1

1.35

<sup>\*</sup>Actual service temperature range is application dependent.

**CAUTION:** This product is designed to dissipate static electricity when the embedded grounding wire is physically extracted and securely connected to ground, through the fitting or by other means.





















## **VOLT™ Series**

## **Heavy Duty Food Grade Static Dissipative Polyurethane Material Handling Hose**

### General Applications:

- Bulk truck and railcar unloading
- Fly ash collection
- Food grade material handling heavy duty abrasive
- Material handling heavy duty abrasive
- Milling machine scrap recovery
- Pharmaceutical product transfer
- Plastic processing equipment
- Pneumatic conveying equipment

**Construction:** Static dissipative polyurethane tube, rigid helix and grounding wire (patent pending).

## **Service Temperature Range:**

-40°F (-40°C) to +150°F (+65°C)\*

### **Features and Advantages:**

- Superior Static Protection! A properly grounded Voltbuster<sup>™</sup> hose will not retain an electrostatic charge sufficient to create a propagating brush discharge. Hose material, using the embedded grounding wire, shows a charge decay time constant of < 1 second, based on independent lab testing.
- Food Grade Materials Hose tube complies with FDA<sup>(05)</sup> requirements. Grounding wire embedded in external helix to prevent material contamination.
- Extra Thick Abrasion Resistant Single-Ply **Polyurethane Tube -** Provides for longer hose life and lower operating costs versus rubber or PVC hoses.
- Transparent Construction "See-the-flow". Allows for visual confirmation of material flow.
- "Cold-Flex" Materials Hose remains flexible in sub-zero temperatures.
- Easy Slide Helix Rigid helix design protects hose tube from wear; allows hose to slide easily over rough surfaces. Easy to handle.
- Phthalate Free

Nomina	Speci	ifications
	- Opco	<u> </u>

	Series	ID (mm)					king re (psi)		uum Hg (in)	Min. Bending Radius	Standard Length	Weight
	Number	(in)	(mm)	(in)	(mm)	68°F	104°F	68°F	104°F	at 68°F (in)	(ft)	(lbs/ft)
	V0LT150	1-1/2	38.1	1.87	47.5	40	20	Full	28	2	100/60	0.31
	VOLT200	2	51.1	2.52	63.9	40	20	Full	28	6	100/60	0.61
	VOLT250	2-1/2	63.5	2.96	75.2	40	20	Full	28	7	100	0.76
,	VOLT300	3	76.2	3.60	91.4	40	20	Full	28	9	100/60/20	0.91
	VOLT400	4	101.6	4.69	121.0	35	17	28	25	12	100/60/20	1.70
	VOLT500	5	127.0	5.75	146.8	35	17	28	25	14	60/20	2.13
	VOLT600	6	153.4	6.81	173.2	30	15	25	20	16	60/20	2.53
	VOLT800	8	203.5	8.76	223.3	30	15	25	20	18	20	3.30
•	V0LT1000	10	255.5	11.04	280.5	25	10	22	16	25	20	4.99

NOTE: Service life may vary depending on operating conditions and type of material being conveyed.

NOTE: For details of the following compliances, refer to footnotes listed on page 63.

✓ CAUTION: This product is designed to dissipate static electricity when the embedded grounding wire is physically extracted and securely. connected to ground, through the fitting or by other means.

BSE/TSE<sup>(02)</sup>, FDA<sup>(05)</sup>, Phthalate Free<sup>(10)</sup>, RoHS<sup>(11)</sup>

<sup>\*</sup>Actual service temperature range is application dependent.



















# Heavy Duty Food Grade Polyurethane Fabric Reinforced Material Handling Hose With Grounding Wire

## **General Applications:**

- Bulk truck and railcar unloading
- Food grade material handling heavy duty abrasive
- Material handling heavy duty abrasive
- Suction and discharge

**Construction:** Extra thick double-ply polyurethane tube, polyester fabric reinforcement, rigid PVC helix and grounding wire.

## **Service Temperature Range:**

-40°F (-40°C) to +150°F (+65°C)\*

### **Features and Advantages:**

- Extra Thick Abrasion Resistant Double-Ply
   Polyurethane Tube Designed for dry applications
   where severe abrasion is a factor. Provides for longer
   hose life and lower operating costs versus rubber or
   PVC hoses.
- **Food Grade Materials** Hose liner complies with applicable FDA<sup>(04)</sup> requirements. Hose approved by USDA<sup>(12)</sup> for use in meat and poultry plants.
- **Fabric Reinforcement** Designed with high tensile strength, food grade<sup>(05)</sup>, polyester yarn jacket to handle both suction, and higher pressure discharge applications.



- **Grounding Wire** Multi-strand wire helps prevent the build-up of static electricity for added safety and to help keep material flowing smoothly. It's embedded within the rigid helix to prevent contamination of transferred materials.
- **Transparent Construction –** "See-the-flow." Allows for visual confirmation of material flow.
- "Cold-Flex" Materials Hose remains flexible in subzero temperatures.
- **Easy Slide Helix** Rigid helix design protects hose tube from cover wear, and allows hose to slide easily over rough surfaces. Easy-to-handle.
- Oil Resistant Polyurethane Tube Resists most animal and petroleum based oils.
- Phthalate Free

Nomir	nal Sp	ecific	ation	S								
Cariaa	Geries ID		0	D		king re (psi)		uum Hg (in)	Min. Bending Radius	Standard Length	Woight	
Number	(in)	(mm)	(in)	(in) (mm)		104°F	68°F	104°F	at 68°F (in)	(ft)	Weight (lbs/ft)	
2020-200	2	50.1	2.65	67.5	75	40	Full	28	9	100	0.94	
2020-300	3	76.2	3.78	96.0	70	35	Full	28	10	100/50/20	1.20	
2020-400	4	101.6	4.84	123.0	65	30	Full	28	12	100/50/20	1.60	
2020-500	5	127.0	5.79	147.0	45	22	28	25	14	50/25/20	2.45	
2020-600	6	152.4	6.93	176.0	40	22	28	25	16	50/25/20	2.86	
2020-800	8	206.0	9.21	234.0	30	15	24	20	22	50/20	4.69	

NOTE: Service life may vary depending on operating conditions and type of material being conveyed.

**NOTE:** For details of the following compliances, refer to footnotes listed on page 63.

✓ CAUTION: This product is designed to dissipate static electricity when the embedded grounding wire is physically extracted and securely connected to ground, through the fitting or by other means.

BSE/TSE $^{(02)}$ , FDA $^{(04)}$ , FDA $^{(05)}$ , Phthalate Free $^{(10)}$ , RoHS $^{(11)}$ , USDA $^{(12)}$ 

<sup>\*</sup>Actual service temperature range is application dependent.



















## **VLT-SD™** Series

## **Heavy Duty Food Grade Static Dissipative Polyurethane Fabric Reinforced Material Handling Hose**

## **General Applications:**

- Bulk truck and railcar unloading
- Food grade material handling heavy duty abrasive
- Material handling heavy duty abrasive
- Milling machine scrap recovery
- Plastic processing equipment
- Pneumatic conveying equipment
- Suction and discharge

**Construction:** Static dissipative polyurethane tube, polyester fabric reinforcement, rigid helix and grounding wire (patent pending).

## **Service Temperature Range:**

• Fabric Reinforcement - Designed with high

-40°F (-40°C) to +150°F (+65°C)\*

20

- tensile strength, food grade FDA(06), polyester yarn jacket to handle both suction, and higher pressure discharge applications.
- Transparent Construction "See-the-flow". Allows for visual conformation of material flow.
- "Cold-Flex" Materials Hose remains flexible in sub-zero temperatures.
- Easy Slide Helix Rigid helix design protects hose from wear; allows hose to slide easily over rough surfaces. Easy to handle.

23

20

## **Features and Advantages:**

- Superior Static Protection! A properly grounded Voltbuster™ hose will not retain an electrostatic charge sufficient to create a propagating brush discharge. Hose material, using the embedded grounding wire, shows a charge decay time constant of < 1 second, based on independent lab testing.
- Food Grade Materials Hose tube complies with FDA<sup>(05)</sup> requirements. Grounding wire embedded in external helix to prevent material contamination.
- Extra Thick Abrasion Resistant Double-Ply Polyurethane Tube - Provides for longer hose life and lower operating costs versus rubber or PVC hoses.

Nomir	nai Sp	ecitic	ation	S							
Corios	Series ID		C	)D		king re (psi)		uum Hg (in)	Min. Bending Radius	Standard Length	Weight
Number	(in)	(mm)	(in)	(mm)	68°F	104°F	68°F	104°F	at 68°F (in)	(ft)	Weight (lbs/ft)
VLT-SD200	2	51.1	2.67	67.0	75	40	Full	28	9	100/50	0.77
VLT-SD300	3	77.0	3.78	96.0	70	35	Full	28	12	100/20	1.22
VLT-SD400	4	102.2	4.84	123.0	65	30	Full	28	13	100/60/20	1.85
VLT-SD500	5	128.0	5.79	152.0	45	22	28	25	14	60/20	2.43
VLT-SD600	6	153.4	6.93	177.4	40	22	28	25	17	60/20	3.05

NOTE: Service life may vary depending on operating conditions and type of material being conveyed.

235.0

9.25

NOTE: For details of the following compliances, refer to footnotes listed on page 63.

✓ CAUTION: This product is designed to dissipate static electricity when the embedded grounding wire is physically extracted and securely connected to ground, through the fitting or by other means.

35

BSE/TSE<sup>(02)</sup>. FDA<sup>(05)</sup>. FDA<sup>(06)</sup>. PHTHALATE FREE<sup>(10)</sup>. RoHS<sup>(11)</sup>

4.70

VLT-SD800

<sup>\*</sup>Actual service temperature range is application dependent.

















## Plas-T-Flo™ **PF™ Series**

**Heavy Duty Food Grade Polyurethane Material Handling Hose** With Grounding Wire

### **General Applications:**

- Bulk truck & railcar unloading
- Material handling heavy duty abrasive
- Milling machine scrap recovery
- Plastic processing equipment

**Construction:** Polyurethane tube with rigid PVC helix and grounding wire.

#### **Service Temperature:**

-40°F (-40°C) to +150°F (+65°C)\*

## **Features and Advantages:**

- Extra Thick Single-Ply Abrasion Resistant Polyurethane Tube - Our thickest single-ply polyurethane tube! Designed for dry applications where severe abrasion is a factor. Provides for longer hose life and lower operating costs versus rubber or PVC hoses.
- Grounding Wire Multi-strand wire helps prevent the build-up of static electricity for added safety and to help keep material flowing smoothly. It's embedded within the rigid helix to prevent contamination of transferred materials.



- Transparent Construction "See-the-flow." Allows for visual confirmation of material flow.
- "Cold-Flex" Materials Hose remains flexible in sub-zero temperatures.
- Easy Slide Helix Rigid helix design protects hose tube from cover wear, and allows hose to slide easily over rough surfaces. Easy-to-handle.
- Oil Resistant Polyurethane Tube Resists most animal and petroleum based oils.
- Phthalate Free

Nomir	ıal Sp	ecitic	ations

	I	D	O	D	Working Vacuum Pressure (psi) Rating Hg (in)		Min. Bending Radius	Standard			
Series Number	(in)	(mm)	(in)	(mm)	68°F	104°F	68°F	104°F	at 68°F (in)	Length (ft)	Weight (lbs/ft)
PF300	3	76.2	3.39	86.0	35	15	28	25	10	100/20	1.50
PF400	4	101.6	4.84	123.0	30	15	28	25	12	100/50/20	1.96
PF500	5	127.0	5.87	149.0	30	15	25	22	13	100/50/20	2.50
PF600	6	152.4	6.91	175.5	30	15	25	22	16	100/50/20	3.18

NOTE: Service life may vary depending on operating conditions and type of material being conveyed.

NOTE: For details of the following compliances, refer to footnotes listed on page 63.

**BSE/TSE**<sup>(02)</sup>, **FDA**<sup>(03)</sup>, **FDA**<sup>(04)</sup>, **PHTHALATE FREE**<sup>(10)</sup>, **RoHS**<sup>(11)</sup>, **USDA**<sup>(12)</sup>
Because we continually examine ways to improve our products, we reserve the right to alter specifications or discontinue products without prior notice.

<sup>\*</sup>Actual service temperature range is application dependent.

<sup>✓</sup> CAUTION: This product is designed to dissipate static electricity when the embedded grounding wire is physically extracted and securely connected to ground, through the fitting or by other means.



















## **WBS**<sup>™</sup> Series

## Food Grade PVC **Material Handling Hose**

**With Static Dissipative Additives** 

#### **General Applications:**

- Food grade material handling standard duty
- Material handling standard duty
- Pharmaceutical product transfer
- Plastic processing equipment
- Pneumatic conveying equipment

**Construction:** Static dissipative PVC tube with rigid PVC helix.

#### Service Temperature Range:

-4°F (-20°C) to +150°F (+65°C)\*

### **Features and Advantages:**

- Abrasion Resistant PVC Tube Formulated from highly durable PVC compounds for increased abrasion resistance.
- Food Grade Materials Hose complies with applicable FDA(03) requirements. Hose approved by USDA<sup>(12)</sup> for use in meat and poultry plants.
- Static Dissipative Tube Specially formulated to help prevent the build-up of static electricity for added safety and to help keep material flowing smoothly.
- Transparent Construction "See-the-flow." Allows for visual confirmation of material flow.
- Convoluted Outer Cover Provides increased hose flexibility.
- Phthalate Free

	Nominal Specifications													
	Series	I	D	C	)D	Working Pressure (psi)		Vacuum Rating Hg (in)		Min. Bending Radius	Standard Length	Weight		
١	Number	(in)	(mm)	(in)			104°F	68°F	104°F	at 68°F (in)	(ft)	(lbs/ft)		
Ī	WBS150	1-1/2	38.1	1.92	48.8	50	25	28	28	3	100	0.35		
	WBS200	2	50.8	2.40	61.0	40	20	28	24	4	100	0.56		
	WBS250	2-1/2	63.5	2.99	75.9	40	20	28	24	5	100	0.77		
	WBS300	3	76.2	3.64	92.5	40	20	28	24	6	100	1.10		
	WBS400	4	101.6	4.76	121.0	35	20	24	20	10	100/50	1.92		

NOTE: Service life may vary depending on operating conditions and type of material being conveyed.

NOTE: The effectiveness of static dissipation is application-dependent, based upon humidity, material conveyed, and length of hose.

NOTE: For details of the following compliances, refer to footnotes listed on page 63. \*Actual service temperature range is application dependent.











## Tiger<sup>™</sup> Aqua **TAQ<sup>™</sup> Series**

## **Potable Water Suction and Discharge Hose** Hose is not NSF Approved

### **General Applications:**

- Transfer of potable water in residential, oilfield, airport and marine (ship) applications
- Ice transfer
- Food grade liquids such as beer, wine, and juice

**Construction:** Double-ply PVC tube, polyester fabric reinforcement and rigid PVC helix

#### **Service Temperature:**

-40°F (-40°C) to +150°F (+65°C)\*

#### **Features and Advantages:**

- NSF Listed Liner Hose liner material approved under NSF 51 and 61 for use in potable water applications. The hose itself is not certified with NSF.
- Food Grade Materials Hose complies with applicable FDA(03) requirements.
- Opaque Construction Solid white cover blocks out UV, reducing instances of algae growth.









- Fabric Reinforcement Designed with a high tensile strength, food grade<sup>(05)</sup>, polyester yarn jacket to handle suction and pressure applications.
- Easy Slide Helix Rigid helix design protects hose tube from cover wear, and allows hose to slide easily over rough surfaces. Easy-to-handle.

18

20

Phthalate Free

Nomir	Nominal Specifications													
	ID		OD		Working Pressure (psi)		Vacuum Rating Hg (in)		Min. Bending Radius	Standard				
Series Number	(in)	(mm)	(in)	(mm)	68°F	104°F	68°F	104°F	at 68°F (in)	Length (ft)	Weight (lbs/ft)			
TAQ150	1-1/2	38.1	1.95	49.5	110	70	FULL	28	2.5	100	0.42			
TAQ200	2	50.8	2.60	66.0	100	65	FULL	28	4	100	0.74			
TAQ300	3	76.2	3.62	92.0	100	50	FULL	28	6	100	1.13			
TAQ400	4	101.6	4.76	121.0	75	37	FULL	28	8	100	1.74			
TAQ600	6	152.4	7.17	182.1	70	35	28	25	13	100/20	3.88			

NOTE: Service life may vary depending on operating conditions and type of material being conveyed.

234.0

NOTE: For details of the following compliances, refer to footnotes listed on page 63.

\*Actual service temperature range is application dependent.

203.2

BSE/TSE<sup>(02)</sup>, FDA<sup>(03)</sup>, FDA<sup>(05)</sup>, NSF<sup>(09)</sup>, PHTHALATE FREE<sup>(10)</sup>, RoHS<sup>(11)</sup>

9.21

5.57

**TAQ800** 













## **WSTF<sup>™</sup> Series**

## Food Grade PVC **Fabric Reinforced Suction & Discharge Hose**

#### **General Applications:**

- Food grade liquids such as wine, beer and juice
- Food grade material handling standard duty
- Ice transfer
- Suction and discharge
- Water suction heavy duty

Construction: Double-ply PVC tube, polyester fabric reinforcement and rigid PVC helix.

#### **Service Temperature Range:** -4°F (-20°C) to +150°F (+65°C)\*

#### **Features and Advantages:**

- Food Grade Materials Hose complies with applicable FDA(03) and 3-A(01) requirements. Hose approved by USDA(12) for use in meat and poultry plants.
- Fabric Reinforcement Designed with high tensile strength, food grade, FDA(06) polyester yarn jacket to handle both suction, and higher pressure discharge applications.
- Transparent Construction "See-the-flow." Allows for visual confirmation of material flow.
- Easy Slide Helix Rigid helix design protects hose tube from cover wear, and allows hose to slide easily over rough surfaces. Easy-to-handle.
- Phthalate Free

Nomir	Nominal Specifications													
Series	ı	D	OD			Working Pressure (psi)		uum Hg (in)	Min. Bending Radius	Standard Length	Weight			
Number	(in)	(mm)	(in)	(mm)	68°F	104°F	68°F	104°F	at 68°F (in)	(ft)	(lbs/ft)			
WSTF150	1-1/2	38.1	1.95	49.5	110	70	Full	28	2.5	100	0.42			
WSTF200	2	50.8	2.60	66.0	100	65	Full	28	4	100	0.74			
WSTF300	3	76.2	3.62	92.0	100	50	Full	28	6	100/20	1.13			
WSTF400	4	101.6	4.76	121.0	75	37	Full	28	8	100/20	1.74			
WSTF600	6	152.4	7.17	182.1	70	35	28	25	13	100/20	3.88			

NOTE: Service life may vary depending on operating conditions and type of material being conveyed.

NOTE: For details of the following compliances, refer to footnotes listed on page 63.

**3A**(01), **BSE/TSE**(02), **FDA**(03), **FDA**(06), **PHTHALATE FREE**(10), **RoHS**(11), **USDA**(12)

Because we continually examine ways to improve our products, we reserve the right to alter specifications or discontinue products without prior notice.

Kuriyama of America, Inc.

<sup>\*</sup>Actual service temperature range is application dependent.













## **MILK™** Series

Food Grade
PVC Liquid Suction Hose

## **MILK-LT™** Series

Low Temperature Food Grade PVC Liquid Suction Hose



- Food grade liquids such as milk, beer, wine and juice
- Ice transfer
- Milk and dairy product transfer
- Water suction standard duty

**Construction:** PVC tube with rigid PVC helix.

Service Temperature Range (MILK):

-4°F (-20°C) to +150°F (+65°C)\*

**Service Temperature Range (MILK-LT):** 

-40°F (-40°C) to +150°F (+65°C)\*

## **Features and Advantages:**

- Precision Controlled ID and OD Dimensions Facilitates insertion of sanitary fittings.
- Food Grade Materials Hose complies with applicable FDA<sup>(03)</sup> and 3-A<sup>(01)</sup> requirements. Hose approved by USDA<sup>(12)</sup> for use in meat and poultry plants.



- "Cold-Flex" Materials (MILK-LT only) Hose remains flexible in severe sub-zero temperatures.
- Transparent Construction "See-the-flow." Allows for visual confirmation of material flow.
- **Smooth Outer Cover –** Provides increased pressure rating and smooth surface for banding.
- Phthalate Free

Nominal Specifications													
Series	ı	D	OD		Working Pressure (psi)		Vacuum Rating Hg (in)		Min. Bending Radius	Standard Length	Woight		
Number	Number (in)		(in) (mm)		68°F	104°F	68°F 104°F		at 68°F (in)	(ft)	Weight (lbs/ft)		
MILK150	1-1/2	38.1	1.79	45.5	75	50	Full	26	4	100	0.45		
MILK200	2	50.8	2.33	59.2	75	50	28	25	6	100	0.63		
MILK250	2-1/2	63.5	2.87	73.0	55	40	28	24	10	100	0.81		
MILK300	3	76.2	3.42	86.9	55	40	28	24	11	100	1.18		
MILK-LT150	1-1/2	38.1	1.79	45.5	75	50	Full	26	4	100	0.45		
MILK-LT200	2	50.8	2.33	59.2	75	50	28	25	5	100	0.65		
MILK-LT250	2-1/2	63.5	2.87	73.0	55	40	28	24	8	100	0.84		
MILK-LT300	3	76.2	3.42	86.9	55	40	28	24	11	100	1.20		

NOTE: Service life may vary depending on operating conditions and type of material being conveyed.

NOTE: For details of the following compliances, refer to footnotes listed on page 63.

\*Actual service temperature range is application dependent.

 $3A^{(01)}$ , BSE/TSE<sup>(02)</sup>, FDA<sup>(03)</sup>, Phthalate Free<sup>(10)</sup>, RoHS<sup>(11)</sup>, USDA<sup>(12)</sup>











## **FT**<sup>™</sup> Series

## **Heavy Duty Food Grade PVC Suction Hose**

#### **General Applications:**

- Food grade liquids such as milk, beer, wine and juice
- Food grade material handling standard duty
- Ice transfer
- Milk and dairy product transfer
- Poultry processing
- Water suction heavy duty

Construction: PVC tube with rigid PVC helix.

## **Service Temperature Range:**

-4°F (-20°C) to +150°F (+65°C)\*

### **Features and Advantages:**

• Food Grade Materials - Hose complies with applicable FDA<sup>(03)</sup> and 3-A<sup>(01)</sup> requirements. Hose approved by USDA(12) for use in meat and poultry plants.

- Transparent Construction "See-the-flow." Allows for visual confirmation of material flow.
- Smooth Outer Cover Provides increased pressure rating and smooth surface for banding.
- Phthalate Free

Nominal Specifications													
Series			OD			Working Pressure (psi)		uum Hg (in)	Min. Bending Radius	Standard Length	Weight		
Number	(in)	(mm)	(in)	(mm)	68°F	104°F	68°F	104°F	at 68°F (in)	(ft)	(lbs/ft)		
FT075	3/4	19.0	0.94	24.0	115	75	Full	28	3	100	0.17		
FT100	1	25.5	1.28	32.5	100	70	Full	28	3	100	0.24		
FT125	1-1/4	32.0	1.56	39.6	90	65	Full	28	4	100	0.44		
FT150	1-1/2	38.1	1.80	46.5	85	60	Full	28	6	100	0.50		
FT200	2	50.8	2.36	60.0	85	60	Full	26	8	100	0.71		
FT250	2-1/2	63.5	2.88	73.2	65	45	Full	26	10	100	0.94		
FT300	3	76.2	3.42	86.9	55	40	Full	24	11	100	1.14		
FT400	4	101.6	4.51	114.6	50	35	Full	24	18	100/60	1.91		
FT500	5	127.0	5.51	140.0	40	25	28	23	28	100/20	2.41		
FT600	6	153.4	6.59	167.4	30	20	28	15	48	20	3.28		
FT800	8	204.7	8.85	224.7	25	15	28	10	60	20	5.67		

NOTE: Service life may vary depending on operating conditions and type of material being conveyed.

NOTE: For details of the following compliances, refer to footnotes listed on page 63.

\*Actual service temperature range is application dependent.

 $3A^{(01)}$ , BSE/TSE $^{(02)}$ , FDA $^{(03)}$ , Phthalate Free $^{(10)}$ , RoHS $^{(11)}$ , USDA $^{(12)}$ 

Because we continually examine ways to improve our products, we reserve the right to alter specifications or discontinue products without prior notice.













## **GTF**<sup>™</sup> Series

**Food Grade PVC Ducting/Material Handling Hose** 

## **GTFE™ Series**

**Food Grade PVC Ducting/Material Handling Hose** with Grounding Wire



- Ducting, ventilation and fume removal
- Food grade blower and ducting systems
- Material handling light duty
- Pharmaceutical product transfer


Construction: PVC tube with rigid PVC helix and grounding wire (GTFE Series).

## **Service Temperature Range:**

-4°F (-20°C) to +150°F (+65°C)\*

### **Features and Advantages:**

- Food Grade Materials Hose complies with applicable FDA(03) and 3-A(01) requirements. Hose approved by USDA(12) (GTF only) for use in meat and poultry plants.
- Grounding Wire (GTFE only) Multi-strand wire helps prevent the build-up of static electricity for added safety and to help keep material flowing smoothly. It's embedded within the rigid helix to prevent contamination of transferred materials.







- Transparent Construction "See-the-flow." Allows for visual confirmation of material flow.
- Easy Slide Helix Exposed rigid helix design protects hose tube from cover wear, and allows hose to slide easily over rough surfaces. Easy-tohandle.
- Phthalate Free

## **Nominal Specifications**

	Monimum opcomodations													
Series ID		ID		OD		Working Pressure (psi)		uum Hg (in)	Min. Bending	Standard Length	Weight			
Number	(in)	(mm)	(in)	(mm)	68°F	104°F	68°F	104°F	Radius at 68°F (in)		(lbs/ft)			
GTF/GTFE150	1-1/2	38.1	1.82	46.2	20	7	22	14	1	100	0.23			
GTF/GTFE200	2	50.8	2.39	60.8	15	6	21	12	2	100	0.30			
GTF/GTFE250	2-1/2	63.5	2.89	73.4	10	5	19	10	2	100	0.39			
GTF/GTFE300	3	76.2	3.46	87.9	10	5	18	10	3	100/50	0.50			
GTF/GTFE400	4	101.6	4.50	114.3	8	4	13	7	3	100/50	0.77			
GTF/GTFE600	6	152.4	6.54	166.1	6	3	7	5	6	50	1.08			
GTF/GTFE800	8	203.2	8.59	218.2	4	2	5	3	8	50	1.74			

NOTE: Service life may vary depending on operating conditions and type of material being conveyed. Not for liquid handling use. NOTE: For details of the following compliances, refer to footnotes listed on page 63.

\*Actual service temperature range is application dependent.



<sup>✓</sup> CAUTION: This product is designed to dissipate static electricity when the embedded grounding wire is physically extracted and securely con
the control of the con nected to ground, through the fitting or by other means.






















## **UVF™** Series

## Food Grade Polyurethane Ducting/ Material Handling Hose

#### **General Applications:**

- · Ducting, ventilation and fume removal
- Dust collection
- Food grade blower and ducting systems
- Food grade material handling standard duty
- Pharmaceutical product transfer

**Construction:** Polyurethane tube with rigid PVC helix

**Service Temperature:** -40°F (-40°C) to 150°F (+65°C)\*

### Features and Advantages:

- Durable Lightweight Polyurethane Tube Designed for dry applications where abrasion is a factor. Provides longer hose life and lower operating costs versus rubber or PVC hoses.
- Food Grade Materials Hose complies with applicable FDA<sup>(04)</sup> requirements. Hose approved by USDA<sup>(12)</sup> for use in meat and poultry plants.
- Transparent Construction "See-the-flow". Allows for visual confirmation of material flow.
- "Cold-Flex" Materials Hose remains flexible in sub-zero temperatures.
- Easy Slide Helix Exposed rigid helix design protects hose tube from cover wear, and allows hose to slide easily over rough surfaces. Easy-to-handle.
- Oil Resistant Polyurethane Hose Resists most animal and petroleum based oils.
- Phthalate Free

Nominal Specifications													
	ID	ID	OD	OD		king Ire (psi)		uum (in. Hg)	Min. Bending Radius	Standard Length	Weight		
Series	(in.)	(mm)	(in.)	(mm)	68°F	104°F	68°F	104°F	(in. @ 68°F)	(ft.)	(lbs/ft.)		
UVF150	1-1/2	38.1	1.82	46.2	20	7	22	14	1	50	0.23		
UVF200	2	50.8	2.39	60.7	15	6	21	12	1.5	50	0.32		
UVF250	2-1/2	63.5	2.89	73.4	10	5	19	10	1.5	50	0.39		
UVF300	3	76.2	3.46	87.9	10	5	18	10	2.5	50	0.55		
UVF400	4	101.6	4.50	114.3	8	4	13	8	3	50	0.77		
UVF500	5	127.0	5.50	139.7	7	3	10	7	4	50	0.89		
UVF600	6	152.4	6.54	166.1	6	3	7	5	5	50	1.15		
UVF800	8	203.2	8.59	218.1	4	2	5	3	7	50/20	1.75		

**NOTE:** Service life may vary depending on operating conditions and type of material being conveyed.

NOTE: For details of the following compliances, refer to footnotes listed on page 62.

\*Actual service temperature range is application dependent.

BSE/TSE<sup>(O2)</sup>, FDA<sup>(O4)</sup>, PHTHALATE FREE<sup>(O9)</sup>, RoHS<sup>(10)</sup>, USDA<sup>(11)</sup>

Because we continually examine ways to improve our products, we reserve the right to alter specifications or discontinue products without prior notice.















## **General Applications:**

- Fly ash collection
- Grain Handling
- Hydro excavation
- Industrial vacuum equipment
- Material handling heavy duty abrasive
- Milling machine scrap recovery
- Rock, gravel, sand and crushed concrete vacuuming
- Sewer truck boom hose
- Shot blast recovery
- Slurry handling

Construction: SBR rubber tube with rigid PVC helix.

#### **Service Temperature Range:**

-40°F (-40°C) to +150°F (+65°C)\*

#### **Features and Advantages:**

 Superior Rubber Compounds - Tigerflex<sup>™</sup> uses specially engineered compounds which provide the ideal combination of excellent abrasion resistance, light weight, flexibility, static dissipation and superior long-lasting durability.





- **Static Dissipative Tube** Specially formulated to help prevent the build-up of static electricity for added safety and to help keep material flowing smoothly.
- "Cold-Flex" Materials Hose remains flexible in sub-zero temperatures.
- Convoluted Outer Cover Provides increased hose flexibility.

Nominal Specifications													
Series	ı	D	OD			Working Pressure (psi)		uum Hg (in)	Min. Bending Radius	Standard Length	Woight		
Number	(in)	(mm)	(in)	(mm)	68°F	104°F	68°F	104°F	at 68°F (in)	(ft)	Weight (lbs/ft)		
TR1-150	1-1/2	38.5	1.94	49.2	35	26	Full	28	1.5	100	0.50		
TR1-200	2	50.8	2.38	60.5	32	23	Full	26	1.5	100/50	0.70		
TR1-250	2-1/2	63.4	3.05	77.5	30	22	Full	26	2.0	100/50	0.84		
TR1-300	3	76.2	3.56	90.5	28	20	Full	26	2.5	100/50/20	1.00		
TR1-400	4	101.6	4.67	118.5	26	18	Full	26	4.5	100/50/20	1.70		
TR1-500	5	126.8	5.73	145.5	21	16	28	24	5.0	100/50/20	2.38		
TR1-600	6	153.4	7.03	178.8	19	13	28	24	9.5	100/50/20	4.25		
TR1-800	8	204.8	9.27	255.6	19	13	27	23	14	50/20	7.18		

NOTE: Service life may vary depending on operating conditions and type of material being conveyed.

\*Actual service temperature range is application dependent.

Available with grounding wire upon request. Minimum order required, contact Kuriyama customer service for details.

Kuriyama of America, Inc.

**RoHS**(11)















## Tiger™ "HiTemp" THT™ Series

Wire Reinforced EPDM
Wet or Dry Material
Handling Hose

### General Applications:

- Agricultural liquid fertilizer
- Fly ash collection
- Hydroexcavation
- Industrial vacuum equipment
- Material chutes
- Milling machine scrap recovery
- Sewer truck boom hose
- Slurry handling

**Construction:** EPDM tube and polyethylene helix with steel helical wire.

### **Service Temperature Range:**

-40°F (-40°C) to +220°F (+104°C)\*

## **Features and Advantages:**

- Wire Reinforced Helix Highly durable steel helical wire provides strength and allows for use at higher temperatures without risk of hose deformation. Wire can be grounded for additional static dissipation.
- Static Dissipative Tube Specially formulated to help prevent the build-up of static electricity for added safety and to help keep material flowing smoothly.
- "Cold-Flex" Materials Hose remains flexible in sub-zero temperatures.
- Convoluted Cover Design Provides increased hose flexibility.

## **Nominal Specifications**

Carias	II	D	0	D	Worl Pressu		Vacuum Rating Hg (in)				Wainh
Series Number	(in)	(mm)	(in)	(mm)	68°F	104°F	68°F	104°F	at 68°F (in)	Length (ft)	Weight (lbs/ft)
THT300	3	76.2	3.59	91.2	40	33	Full	28	5.5	100	1.33
THT400	4	101.6	4.63	117.6	29	21	Full	26	5.5	100/20	1.90
THT500	5	127.0	5.78	146.8	25	19	Full	25	8.5	100/20	2.95
THT600	6	152.4	6.87	178.4	19	14	27	24	10.0	100/50/20	3.65
THT800	8	204.8	9.06	229.8	14	10	27	24	15.0	50/20	5.94

NOTE: Service life may vary depending on operating conditions and type of material being conveyed.

✓ CAUTION: This product is designed to dissipate static electricity when the embedded grounding wire is physically extracted and securely connected to ground, through the fitting or by other means.

**RoHS**(11)

<sup>\*</sup>Actual service temperature range is application dependent.















## Amphibian™

## **AMPH<sup>™</sup> Series**

Heavy Duty Polyurethane Lined Wet or Dry Material Handling Hose

## General Applications:

- Agricultural dry fertilizers
- Air seeder lines
- Fly ash collection
- Hydro excavation
- Industrial vacuum equipment
- Material handling heavy duty abrasive
- Milling machine scrap recovery
- Rock, gravel, sand and crushed concrete vacuuming
- Sewer truck boom hose
- Shot blast recovery
- Slurry handling

**Construction:** PVC cover with polyurethane liner and rigid PVC helix.

#### **Service Temperature:**

-40°F (-40°C) to +150°F (+65°C)\*

## Features and Advantages:

- Thick Amphibian™ Abrasion Resistant
   Polyurethane Liner Designed for wet or dry
   applications where severe abrasion is a factor.
   Provides longer hose life and lower
   operating costs versus rubber or PVC hoses.
- Static Dissipative Cover Specially formulated to help prevent the build-up of static electricity for added safety and to help keep material flowing smoothly.



- "Cold-Flex" Materials Hose remains flexible in sub-zero temperatures.
- Convoluted Cover Design Provides increased hose flexibility.
- Oil Resistant Polyurethane Liner Resists most animal and petroleum based oils.
- Phthalate Free

## **Nominal Specifications**

Series	Series ID		eries ID OD			Working Vac Pressure (psi) Rating			Min. Bending Radius	Standard Length	Weight
Number	(in)	(mm)	(in)	(mm)	68°F	104°F	68°F	104°F	at 68°F (in)	(ft)	(lbs/ft)
AMPH400	4	101.6	4.76	120.9	35	18	Full	28	8	100	1.95
AMPH500	5	127.0	5.75	146.0	36	18	28	25	15	100/20	2.42
AMPH600	6	152.4	6.81	173.0	30	15	28	25	18	100/20	3.50
AMPH800	8	203.2	9.18	233.2	30	15	28	25	22	50/21	5.91
AMPH1000	10	254.0	11.60	294.6	22	10	24	18	26	20	9.90

NOTE: Service life may vary depending on operating conditions and type of material being conveyed.

**NOTE:** For details of the following compliances, refer to footnotes listed on page 63.

\*Actual service temperature range is application dependent.











Silver Tiger™

The closest thing to metal hose™

## **STIG™** Series **Extremely Heavy Duty Polyurethane Lined Material Handling Hose**

**Our Most Internal Abrasion Resistant Hose!** 





### **General Applications:**

- Fly ash collection
- Industrial Vacuum Equipment
- Material chutes
- Material handling heavy duty abrasive
- Milling machine scrap recovery
- Rock, gravel, sand and crushed concrete vacuuming
- Shot blast recovery

**Construction:** PVC cover with extra thick polyurethane liner, rigid PVC helix and grounding wire.

### **Service Temperature Range:**

-4°F (-20°C) to +150°F (+65°C)\*

## **Features and Advantages:**

- Extra Thick Abrasion Resistant Polyurethane **Liner –** Designed for dry applications where severe abrasion is a factor. Provides for longer hose life and lower operating costs versus rubber or PVC hoses.
- Grounding Wire Multi-strand wire helps prevent the build-up of static electricity for added safety and to help keep material flowing smoothly. It's embedded within the rigid helix to prevent contamination of transferred materials.
- Convoluted Outer Cover Provides increased hose flexibility.
- Oil Resistant Polyurethane Liner Resists most animal and petroleum based oils.
- Phthalate Free

## **Nominal Specifications**

	I	D	0	)D		king re (psi)	Vac Rating	uum Hg (in)	Min. Bending	Standard	
Series Number	(in)	(mm)	(in)	(mm)	68°F	104°F	68°F	104°F	Radius at 68°F (in)	Length (ft)	Weight (lbs/ft)
STIG250	2-1/2	63.5	3.04	77.2	45	22	Full	28	7	100	0.92
STIG300	3	76.2	3.77	95.8	45	22	Full	28	8	100	1.50
STIG400	4	101.6	4.86	123.5	40	20	Full	28	12	100/20	2.32
STIG500	5	127.0	5.86	148.8	35	18	Full	28	16	60/20	3.43
STIG600	6	153.4	7.18	182.4	35	18	Full	28	20	100/50/20	4.54
STIG800	8	204.8	9.49	241.0	35	18	28	25	25	50/20	7.53

NOTE: Service life may vary depending on operating conditions and type of material being conveyed.

\*Actual service temperature range is application dependent.

✓ CAUTION: This product is designed to dissipate static electricity when the embedded grounding wire is physically extracted and securely connected to ground, through the fitting or by other means.













## **Ureflex**<sup>™</sup>

## **UF2<sup>™</sup> Series**

Extra Heavy Duty Polyurethane Lined Material Handling Hose

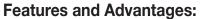
### **General Applications:**

- Fly ash collection
- Industrial vacuum equipment
- Material chutes
- Material handling heavy duty abrasive
- Milling machine scrap recovery
- Rock, gravel, sand and crushed concrete vacuuming
- Shot blast recovery

**Construction:** PVC cover with polyurethane liner and rigid PVC helix.



-40°F (-40°C) to +150°F (+65°C)\*



- Extra Thick Abrasion Resistant Polyurethane
   Liner Designed for dry applications where severe
   abrasion is a factor. Provides for longer hose life
   and lower operating costs versus rubber or PVC
   hoses.
- Static Dissipative Cover Specially formulated to help prevent the build-up of static electricity for added safety and to help keep material flowing smoothly.



- "Cold-Flex" Materials Hose remains flexible in sub-zero temperatures.
- Convoluted Outer Cover Provides increased hose flexibility.
- Oil Resistant Polyurethane Liner Resists most animal and petroleum based oils.
- Phthalate Free

## **Nominal Specifications**

Series	ID (mm)		OD			king re (psi)		uum Hg (in)	Min. Bending Radius	Standard Length	Weight
Number	(in)	(mm)	(in)	(mm)	68°F	104°F	68°F	104°F	at 68°F (in)	(ft)	(lbs/ft)
UF2-150	1-1/2	38.1	1.88	47.8	50	25	Full	28	3	100	0.46
UF2-200	2	50.8	2.44	62.0	40	20	Full	28	4	100	0.65
UF2-250	2-1/2	63.5	3.12	79.2	40	20	Full	28	5	100	0.89
UF2-300	3	76.2	3.70	94.1	40	20	Full	28	6	100/50	1.23
UF2-400	4	101.6	4.80	122.0	35	18	Full	28	10	100/50	2.02
UF2-500	5	127.0	5.81	147.6	35	18	28	25	15	100/50/20	2.50
UF2-600	6	152.4	6.87	174.5	30	15	28	25	18	100/50/20	3.84
UF2-800	8	203.2	9.18	233.2	30	15	28	25	22	50/20	6.52
UF2-1000	10	254.0	11.61	295.0	25	12	26	20	26	20	10.92

**NOTE:** Service life may vary depending on operating conditions and type of material being conveyed.

NOTE: For details of the following compliances, refer to footnotes listed on page 63.

\*Actual service temperature range is application dependent.

PHTHALATE FREE<sup>(10)</sup>, RoHS<sup>(11)</sup>

Kuriyama of America, Inc.













## Ureflex™

## **UF1<sup>™</sup> Series**

**Heavy Duty Polyurethane Lined Material Handling Hose** 

#### **General Applications:**

- Agricultural dry fertilizers
- Air seeder lines
- Flv ash collection
- Industrial vacuum equipment
- Material chutes
- Material handling heavy duty abrasive
- Milling machine scrap recovery
- Rock, gravel, sand and crushed concrete vacuuming
- Shot blast recovery

Construction: PVC cover with polyurethane liner and rigid PVC helix.

### **Service Temperature Range:**

-40°F (-40°C) to +150°F (+65°C)\*

- "Cold-Flex" Materials Hose remains flexible in sub-zero temperatures.
- Convoluted Outer Cover Provides increased hose flexibility.
- Oil Resistant Polyurethane Liner Resists most animal and petroleum based oils.
- Phthalate Free

## **Features and Advantages:**

- Thick Abrasion Resistant Polyurethane Liner -Designed for dry applications where severe abrasion is a factor. Provides for longer hose life and lower operating costs versus rubber or PVC hoses.
- Static Dissipative Cover Specially formulated to help prevent the build-up of static electricity for added safety and to help keep material flowing smoothly.

## **Nominal Specifications**

Series	ID		0	D		king re (psi)		uum Hg (in)	Min. Bending Radius	Standard	Weight
Number	(in)	(mm)	(in)	(mm)	68°F	104°F	68°F	104°F	at 68°F (in)	Length (ft)	(lbs/ft)
UF1-125	1-1/4	31.8	1.53	39.0	50	25	Full	28	2	100	0.22
UF1-150	1-1/2	38.1	1.85	47.0	50	25	Full	28	2	100/50	0.42
UF1-200	2	50.8	2.40	61.0	40	20	Full	28	3	100/50	0.59
UF1-250	2-1/2	63.5	3.07	78.0	40	20	Full	28	3	100/50	0.80
UF1-300	3	76.2	3.64	92.5	40	20	Full	28	4	100/50	1.18
UF1-350	3-1/2	88.9	4.21	107.0	35	18	Full	28	5	100/50	1.48
UF1-400	4	101.6	4.76	120.9	35	18	Full	28	6	100/50	1.95
UF1-500	5	127.0	5.75	146.0	35	18	28	25	10	100/50/20	2.42
UF1-600	6	152.4	6.81	173.0	30	15	28	25	12	100/50/20	3.50
UF1-800	8	203.2	9.18	233.2	30	15	28	25	18	50/20	5.91
UF1-1000	10	255.0	11.60	294.5	22	10	24	18	26	20	9.90

NOTE: Service life may vary depending on operating conditions and type of material being conveyed.

NOTE: For details of the following compliances, refer to footnotes listed on page 63.

\*Actual service temperature range is application dependent.

PHTHALATE FREE<sup>(10)</sup>. RoHS<sup>(11)</sup>

Because we continually examine ways to improve our products, we reserve the right to alter specifications or discontinue products without prior notice.

















## **UFC<sup>™</sup> Series**

Heavy Duty Polyurethane Lined Material Handling Hose



- Agricultural dry fertilizer
- Air seeder lines
- Industrial vacuum equipment
- Material handling heavy duty abrasive
- Milling machine scrap recovery
- Plastic processing equipment
- Shot blast recovery

**Construction:** PVC cover with polyurethane liner and rigid PVC helix.



-40°F (-40°C) to +150°F (+65°C)\*

### **Features and Advantages:**

- Thick Abrasion Resistant Polyurethane Liner –
  Designed for dry applications where severe abrasion
  is a factor. Provides for longer hose life and lower
  operating costs versus rubber or PVC hoses.
- Static Dissipative Cover Specially formulated to help prevent the build-up of static electricity for added safety and to help keep material flowing smoothly.
- Phthalate Free







- Transparent Construction "See-the-flow." Allows for visual confirmation of material flow.
- "Cold-Flex" Materials Hose remains flexible in sub-zero temperatures.
- Convoluted Outer Cover Provides increased hose flexibility.
- Oil Resistant Polyurethane Liner Resists most animal and petroleum based oils.

Nomir	Nominal Specifications													
Corios	ı	D	C	)D		king re (psi)		uum Hg (in)	Min. Bending Radius	Standard Length	Woight			
Series Number	(in)	(mm)	(in)	(mm)	68°F	104°F	68°F	104°F	at 68°F (in)		Weight (lbs/ft)			
UFC150	1-1/2	38.1	1.85	47.0	50	25	Full	28	2	100	0.42			
UFC200	2	50.8	2.40	61.0	40	20	Full	28	3	100	0.59			
UFC250	2-1/2	63.5	3.07	78.0	40	20	Full	28	3	100	0.80			
UFC300	3	76.2	3.64	92.5	40	20	Full	28	4	100	1.18			
UFC400	4	101.6	4.76	120.9	35	18	Full	28	6	100	1.95			

NOTE: Service life may vary depending on operating conditions and type of material being conveyed.

**NOTE:** For details of the following compliances, refer to footnotes listed on page 63.

\*Actual service temperature range is application dependent.



















## **UBK<sup>™</sup> Series**

## Heavy Duty Polyurethane Lined Material Handling Hose

#### General Applications:

- Agricultural dry fertilizers
- Air seeder lines
- Fly ash collection
- Industrial vacuum equipment
- Material handling heavy duty abrasive
- Milling machine scrap recovery
- · Rock, gravel, sand and crushed concrete vacuuming
- Shot blast recovery

**Construction:** PVC cover with polyurethane liner and rigid PVC helix.

### **Service Temperature Range:**

-40°F (-40°C) to +150°F (+65°C)\*

### **Features and Advantages:**

- Thick Abrasion Resistant Polyurethane Liner –
  Designed for dry applications where severe
  abrasion is a factor. Provides for longer hose life
  and lower operating costs versus rubber or PVC
  hoses
- Static Dissipative Cover Specially formulated to help prevent the build-up of static electricity for added safety and to help keep material flowing smoothly.
- "Cold-Flex" Materials Hose remains flexible in sub-zero temperatures.
- Easy Slide Helix Rigid helix design protects hose tube from cover wear, and allows hose to slide easily over rough surfaces. Easy-to-handle.
- Oil Resistant Polyurethane Liner Resists most animal and petroleum based oils.
- Phthalate Free

## **Nominal Specifications**

Series	ID			OD .		king re (psi)		uum Hg (in)	Min. Bending Radius	Standard Length	Weight
Number	(in)	(mm)	(in)	(mm)	68°F	104°F	68°F	104°F	at 68°F (in)	(ft)	(lbs/ft)
UBK200	2	50.8	2.40	61.0	40	15	Full	28	2	100/50	0.59
UBK300	3	76.2	3.64	92.5	40	15	Full	28	4	100/50	0.83
UBK400	4	101.6	4.76	120.9	35	13	Full	28	6	100/50	1.37
UBK500	5	127.0	5.69	144.5	30	10	28	15	10	100/50/20	2.28
UBK600	6	152.4	6.81	173.0	30	10	28	15	12	100/50/20	3.10
UBK800	8	203.2	9.02	229.0	30	10	28	15	15	50/20	4.51

NOTE: Service life may vary depending on operating conditions and type of material being conveyed.

NOTE: For details of the following compliances, refer to footnotes listed on page 63.

\*Actual service temperature range is application dependent.

















## Urevac™

## **UV3<sup>™</sup> Series**

**Heavy Duty Polyurethane Material Handling Hose** With Grounding Wire

### **General Applications:**

- Dust collection
- Material handling heavy duty abrasive
- Milling machine scrap recovery
- Plastic processing equipment
- Trench suction

Construction: Single-ply polyurethane tube with rigid PVC helix and grounding wire.

### **Service Temperature Range:**

-40°F (-40°C) to +150°F (+65°C)\*







## Features and Advantages:

 Thick Abrasion Resistant Single-Ply Polyurethane Tube -

Designed for dry applications where severe abrasion is a factor. Provides for longer hose life and lower operating costs versus rubber or PVC

• **Grounding Wire –** Multi-strand wire helps prevent the build-up of static electricity for added safety and to help keep material flowing smoothly. It's embedded within the rigid helix to prevent contamination of transferred materials.

- Phthalate Free
- Transparent Construction "See-the-flow." Allows for visual confirmation of material flow.
- "Cold-Flex" Materials Hose remains flexible in sub-zero temperatures.
- Easy Slide Helix Rigid helix design protects hose tube from cover wear, and allows hose to slide easily over rough surfaces. Easy-to-handle.
- Oil Resistant Polyurethane Tube Resists most animal and petroleum based oils.

## **Nominal Specifications**

-												
	Series ID		ID OD		)D		king re (psi)		uum Hg (in)	Min. Bending Radius	Standard Length	Weight
ı	Number	(in)	(mm)	(in)	(mm)	68°F	104°F	68°F	104°F	at 68°F (in)	(ft)	(lbs/ft)
	UV3-300	3	76.2	3.60	91.4	40	20	Full	28	9	100/50	0.91
	UV3-400	4	101.6	4.66	118.4	35	17	28	25	12	100/50	1.50
	UV3-500	5	127.0	5.50	145.0	35	17	28	25	14	50/20	1.82
	UV3-600	6	152.4	6.65	172.0	30	15	25	20	16	50/20	2.24
	UV3-800	8	203.5	8.76	223.0	30	15	25	20	18	50/20	3.00

NOTE: Service life may vary depending on operating conditions and type of material being conveyed.

NOTE: For details of the following compliances, refer to footnotes listed on page 63.

\*Actual service temperature range is application dependent.

✓ CAUTION: This product is designed to dissipate static electricity when the embedded grounding wire is physically extracted and securely connected to ground, through the fitting or by other means.

























### **Features and Advantages:**

- Abrasion Resistant Polyurethane Liner –
   Designed for dry applications where severe
   abrasion is a factor. Provides for longer hose life
   and lower operating costs versus similar rubber or
   PVC hoses.
- "Cold-Flex" Materials Hose remains flexible in sub-zero temperatures.
- Static Dissipative Cover Specially formulated to help prevent the build-up of static electricity for added safety and to help keep material flowing smoothly.

## Urevac™

## **UV2<sup>™</sup> Series**

Medium Duty Polyurethane Lined Ducting/Material Handling Hose

## **General Applications:**

- Agricultural dry fertilizer
- Air seeder lines
- Dust control
- Material handling medium duty
- Wand hose

**Construction:** PVC cover with ester polyurethane (TPU) liner and rigid PVC helix.

## Service Temperature Range:

-40°F (-40°C) to +150°F (+65°C)\*

- Transparent Construction "See-the-flow."
   Allows for visual confirmation of material flow.
- Easy Slide Helix Rigid helix design protects hose tube from cover wear, and allows hose to slide easily over rough surfaces. Easy-to-handle.
- Oil Resistant Polyurethane Liner Resists most animal and petroleum based oils.
- Phthalate Free

## **Nominal Specifications**

	ID		OD			king re (psi)		cuum g Hg (in)	Min. Bending	Standard	
Series Number	(in)	(mm)	(in)	(mm)	68°F	104°F	68°F	104°F	Radius at 68°F (in)	Length (ft)	Weight (lbs/ft)
UV2-150	1-1/2	38.1	1.87	47.5	25	10	22	16	1.5	60	0.29
UV2-200	2	50.8	2.47	62.7	25	10	21	14	2.5	60	0.40
UV2-250	2-1/2	63.5	2.96	75.2	20	8	19	12	3	60	0.53
UV2-300	3	76.2	3.54	89.8	20	8	18	11	4	60	0.67
UV2-400	4	101.6	4.57	116.1	15	7	13	9	6	60	1.02
UV2-500	5	127.0	5.58	141.7	15	7	10	7	8	60	1.22
UV2-600	6	152.4	6.62	168.1	10	5	7	5	10	60	1.68
UV2-800	8	203.2	8.67	220.2	10	5	5	3	14	20	2.24

NOTE: Service life may vary depending on operating conditions and type of material being conveyed.

Kuriyama of America, Inc.

NOTE: For details of the following compliances, refer to footnotes listed on page 63.

\*Actual service temperature range is application dependent.















## Heavy Duty Polyurethane Material Handling Hose With Grounding Wire

## **General Applications:**

- Material handling heavy duty abrasive
- Plastic processing equipment

**Construction:** Polyurethane tube with rigid polypropylene helix.

Service Temperature Range: -40°F (-40°C) to +150°F (+65°C)\*







### **Features and Advantages:**

- Thick Abrasion Resistant Polyurethane Tube –
   Designed for dry applications where severe abrasion is a factor. Provides for longer hose life and lower operating costs versus rubber or PVC hoses.
- Crush Resistant Construction Hose rebounds to shape without structural damage when crushed; material keeps flowing.
- **Grounding Wire** Multi-strand wire helps prevent the build-up of static electricity for added safety and to help keep material flowing smoothly.
- "Cold-Flex" Materials Hose remains flexible in sub-zero temperatures.
- Convoluted Outer Cover Provides increased hose flexibility.
- **Transparent Construction** "See-the-flow." Allows for visual confirmation of material flow.
- Oil Resistant Polyurethane Tube Resists most animal and petroleum based oils.
- Phthalate Free

## **Nominal Specifications**

	iai Op										
Corios	ID		C	)D		king re (psi)		uum Hg (in)	Min. Bending Radius	Standard Length	Weight
Series Number	(in)	(mm)	(in)	(mm)	68°F	104°F	68°F	104°F	at 68°F (in)	(ft)	(lbs/ft)
UVPE150	1-1/2	38.1	1.87	47.5	20	7	22	14	3	100	0.39
UVPE200	2	50.8	2.44	62.0	15	6	21	12	4	100	0.48
UVPE250	2-1/2	63.5	2.99	75.9	10	5	19	10	5	100	0.55
UVPE300	3	76.2	3.64	92.5	10	5	18	10	6	100	0.68

NOTE: Service life may vary depending on operating conditions and type of material being conveyed.

**NOTE:** For details of the following compliances, refer to footnotes listed on page 63.



<sup>\*</sup>Actual service temperature range is application dependent.

<sup>✓</sup> CAUTION: This product is designed to dissipate static electricity when the embedded grounding wire is physically extracted and securely connected to ground, through the fitting or by other means.

















## "Ground Cover" GC-C™ Series

## Heavy Duty Polyurethane Lined Material Handling Hose

#### **General Applications:**

- Material handling heavy duty abrasive
- Mulch, bark, wood chips and other surfacing material delivery
- Soil, seed and compost delivery

**Construction:** PVC cover with Polyurethane liner and rigid PVC helix.

Service Temperature Range: -40°F (-40°C) to +150°F (+65°C)\*

### **Features and Advantages:**

- Abrasion Resistant Polyurethane Liner –
   Designed for dry applications where severe
   abrasion is a factor. Provides longer hose life and
   lower operating costs versus rubber or PVC hoses.
- "Cold-Flex" Materials Hose remains flexible in sub-zero temperatures.
- Phthalate Free

- Transparent Construction "See-the-flow."
   Allows for visual confirmation of material flow.
- Convoluted Outer Cover Provides increased hose flexibility. Allows for easier unwinding and winding on hose reels.
- Oil Resistant Polyurethane Liner Resists most animal and petroleum based oils.

No	Nominal Specifications													
Corio	Series Number	ID		C	)D		king re (psi)		uum Hg (in)	Min. Bending Radius	Standard Length	Weight		
		(in)	(mm)	(in)	(mm)	68°F	104°F	68°F	104°F	at 68°F (in)	(ft)	(lbs/ft)		
GC-C	2400	4	101.6	4.59	116.6	30	15	28	25	6	100	1.00		
GC-C	500	5	127.0	5.57	141.5	30	15	25	20	10	100	1.80		

NOTE: Service life may vary depending on operating conditions and type of material being conveyed.

NOTE: For details of the following compliances, refer to footnotes listed on page 63.

\*Actual service temperature range is application dependent.













## "Mulch Hose" **MULCH™** Series **Heavy Duty PVC Material Handling Hose**

## **MULCH-LT™** Series

**Heavy Duty PVC Low Temperature Material Handling Hose** 

## **General Applications:**

- Material handling standard duty
- Mulch, bark, wood chips and other surfacing material delivery
- · Soil, seed and compost delivery

Construction: PVC tube and rigid PVC helix.

**Service Temperature Range (MULCH):** 

-4°F (-20°C) to +150°F (+65°C)\*

**Service Temperature Range (MULCH-LT):** 


-40°F (-40°C) to +150°F (+65°C)\*

## **Features and Advantages:**

- Abrasion Resistant PVC Tube Formulated from highly durable PVC compounds for increased abrasion and tear resistance versus standard PVC
- "Cold-Flex" Materials (MULCH-LT only) Hose remains flexible in sub-zero temperatures.



**MULCH-LT** (low temp)







- Transparent Construction "See-the-flow." Allows for visual confirmation of material flow.
- Convoluted Outer Cover Provides increased hose flexibility.
- Phthalate Free

## **Nominal Specifications**

Sorios		D	C	)D		king re (psi)		uum Hg (in)	Min. Bending Radius	Standard Length	Woight
Series Number	(in)	(mm)	(in)	(mm)	68°F	104°F	68°F	104°F	at 68°F (in)	(ft)	Weight (lbs/ft)
MULCH400	4	101.6	4.57	116.0	35	15	Full	28	8	100	1.42
MULCH500	5	127.0	5.61	142.6	30	12	24	22	14	100	1.75
MULCH600	6	153.4	6.79	172.4	25	10	24	22	16	100	2.42
MULCH-LT400	4	101.6	4.57	116.0	35	15	Full	28	8	100	1.35

NOTE: Service life may vary depending on operating conditions and type of material being conveyed.

NOTE: For details of the following compliances, refer to footnotes listed on page 63.

\*Actual service temperature range is application dependent.













## "Bark Hose" BARK™ Series

## **Standard Duty PVC Material Handling Hose**

### **General Applications:**

- Lawn and leaf collection
- Material handling standard duty
- Mulch, bark, wood chips and other surfacing material delivery
- Soil, seed and compost delivery

Construction: PVC tube with rigid PVC helix.

**Service Temperature Range:** 

-4°F (-20°C) to +150°F (+65°C)\*

## Features and Advantages:

- Abrasion Resistant PVC Tube Formulated from highly durable PVC compounds for increased abrasion and tear resistance versus standard PVC hoses.
- Convoluted Outer Cover Provides increased hose flexibility. Allows for easier unwinding and winding on hose reels.
- Easy Slide Helix Rigid helix design protects hose tube from cover wear, and allows hose to slide easily over rough surfaces. Easy-to-handle.
- Transparent Construction "See-the-flow."
  Allows for visual confirmation of material flow.
- Phthalate Free

Nominal Specifications													
Series	ID		C	)D		king re (psi)		uum Hg (in)	Min. Bending Radius	Standard	Woight		
Number	(in)	(mm)	(in)	(mm)	68°F	104°F	68°F	104°F	at 68°F (in)	Length (ft)	Weight (lbs/ft)		
BARK400	4	101.6	4.45	113.0	18	11	15	10	10	100	0.95		
BARK500	5	127.0	5.47	138.9	17	10	14	8	11	100	1.29		

NOTE: Service life may vary depending on operating conditions and type of material being conveyed.

NOTE: For details of the following compliances, refer to footnotes listed on page 63.

<sup>\*</sup>Actual service temperature range is application dependent.















# Lawn King<sup>™</sup> LK<sup>™</sup> Series LKC<sup>™</sup> Series

**PVC Ducting/Material Handling Hose** 

## **General Applications:**

- Dust collection
- Lawn and leaf collection
- Material handling light duty

Construction: PVC tube with rigid PVC helix.

### **Service Temperature Range:**

-20°F (-29°C) to +150°F (+65°C)\*





## **Features and Advantages:**

- "Cold-Flex" Materials Hose remains flexible in sub-zero temperatures.
- Transparent Construction (LKC series only) "See-the-flow." Allows for visual confirmation of material flow.
- Easy Slide Helix Rigid helix design protects hose tube from cover wear, and allows hose to slide easily over rough surfaces. Easy-to-handle.
- Phthalate Free

Nominal Specifications														
Cariaa		ID	C	)D		king re (psi)		uum Hg (in)	Min. Bending Radius	Standard	Woight			
Series Number	(in)	(mm)	(in)	(mm)	68°F	104°F	68°F	104°F	at 68°F (in)	Length (ft)	Weight (lbs/ft)			
LK/LKC400	4	101.6	4.57	114.8	8	4	13	7	3	100/50	0.85			
LKC500	5	128.0	5.55	141.0	7	3	10	6	5	100	0.93			
LK/LKC600	6	152.4	6.63	168.3	6	3	7	5	6	100/50	1.34			
LKC700	7	177.8	7.56	192.0	4	2	6	4	7	50	1.53			
LK/LKC800	8	203.2	8.63	219.3	4	2	5	3	8	50/25	2.00			

NOTE: Service life may vary depending on operating conditions and type of material being conveyed.

**NOTE:** For details of the following compliances, refer to footnotes listed on page 63.

\*Actual service temperature range is application dependent.






















#### Features and Advantages:

- Durable Lightweight Polyurethane Tube Designed for dry applications where abrasion is a factor. Provides longer hose life and lower operating costs versus rubber or PVC hoses.
- Transparent Construction "See-the-flow." Allows for visual confirmation of material flow.

**Nominal Specifications** 

• Easy Slide Helix - Rigid helix design protects hose tube from cover wear, and allows hose to slide easily over rough surfaces. Easy-to-handle.

## Urevac™

## **UV1**<sup>™</sup> Series

**Polyurethane Ducting/ Material Handling Hose** 

## **UVE™** Series

#### **Polyurethane Ducting/ Material Handling Hose With Grounding Wire**

#### **General Applications:**

- Concrete resurfacing dust collection
- Ducting, ventilation and fume removal
- Dust collection
- Insulation blowing
- Material chutes
- Material handling standard duty

Construction: Ester polyurethane (TPU) tube with rigid PVC helix.

#### **Service Temperature Range:**

-40°F (-40°C) to +150°F (+65°C)\*

- "Cold-Flex" Materials Hose remains flexible in sub-zero temperatures.
- Oil Resistant Polyurethane Tube Resists most animal and petroleum based oils.
- Grounding Wire (UVE only) Multi-strand wire helps prevent the build-up of static electricity for added safety and to help keep material flowing smoothly. It's embedded within the rigid helix to prevent contamination of transferred materials.
- Phthalate Free

#### Working Vacuum **Standard** Pressure **Rating Hg** Min. Length (ft) ID 0D (psi) (in) Bending Weight Radius Series 104°F 68°F (in) (mm) (in) (mm) 68°F 104°F (lbs/ft) UV1 UVE Number at 68°F (in) 7 UV1-150 1 1/2 38.1 1.82 46.2 20 22 14 0.75 50 0.23 UV1/UVE-200 2 6 12 50.8 2.39 60.7 15 21 1.5 100/50 0.32 2 1/2 5 63.5 2.89 73.4 19 10 1.5 50 0.39 UV1-250 10 UV1/UVE-300 3 76.2 3.46 87.9 10 5 18 10 2.5 100/50 0.58 UV1/UVE-400 4 101.6 4.50 114.3 4 13 8 3 100/50 0.77 8

3

3

2

10

7

5

7

5

4

5

50

50

100/50

8.59 NOTE: Service life may vary depending on operating conditions and type of material being conveyed.

5.50

6.54

139.7

166.1

218.2

203.2 NOTE: For details of the following compliances, refer to footnotes listed on page 63.

127.0

152.4

\*Actual service temperature range is application dependent.

5

6

8

✓ CAUTION: This product is designed to dissipate static electricity when the embedded grounding wire is physically extracted and securely connected to ground, through the fitting or by other means.

7

6

4

PHTHALATE FREE<sup>(10)</sup>. RoHS<sup>(11)</sup>

Because we continually examine ways to improve our products, we reserve the right to alter specifications or discontinue products without prior notice.

UV1-500

UV1-800

UV1/UVE-600

0.89

1.15

1.75











## PVC Ducting/Material Handling Hose

#### **General Applications:**

- Cable protection
- Drain lines
- Ducting, ventilation and fume removal
- Dust collection
- Material handling light duty

Construction: PVC tube with rigid PVC helix.

#### **Service Temperature Range:**

-4°F (-20°C) to +150°F (+65°C)\*







#### **Features and Advantages:**

- Transparent Construction (GT series only) "See-the-flow." Allows for visual confirmation of material flow.
- Easy Slide Helix Rigid helix design protects hose tube from cover wear, and allows hose to slide easily over rough surfaces. Easy-to-handle.
- Anti-Microbial Tube (GTG series only) Inhibits growth of bacteria, fungi, mold and yeast.
- Phthalate Free

Nominal Specifications													
Carrian	ID		0	D		king re (psi)		uum Hg (in)	Min. Bending	Standard	Wainba		
Series Number	(in)	(mm)	(in)	(mm)	68°F	104°F	68°F	104°F	Radius at 68°F (in)	Length (ft)	Weight (lbs/ft)		
GT/GTG150	1-1/2	38.1	1.82	46.2	20	7	22	14	1	100/50	0.23		
GT/GTG200	2	50.8	2.39	60.8	15	6	21	12	2	100/50	0.30		
<b>▼</b> GT238	2-3/8	60.3	2.76	70.1	12	6	10	5	2	100	0.38		
GT/GTG250	2-1/2	63.5	2.89	73.4	10	5	19	10	2	100/50	0.39		
GT/GTG300	3	76.2	3.46	87.9	10	5	18	10	3	100/50	0.50		
GT350	3-1/2	88.9	4.02	102.0	9	4	15	8	3	100/50	0.68		
GT/GTG400	4	101.6	4.50	114.3	8	4	13	7	3	100/50	0.77		
GT500	5	127.0	5.50	139.7	7	3	10	6	5	100/50	0.91		
GT600	6	152.4	6.54	166.1	6	3	7	5	6	100/50	1.08		
GT800	8	203.2	8.59	218.2	4	2	5	3	8	50	1.74		
GT1000	10	254.0	11.68	296.6	2		2	_	10	50	2.70		

NOTE: Service life may vary depending on operating conditions and type of material being conveyed.

NOTE: For details of the following compliances, refer to footnotes listed on page 63.

\*Actual service temperature range is application dependent.











## "Cover Guard" CG™/CG-SL™ Series

## **PVC Ducting and Cover Protection Hose**

#### **General Applications:**

- Cable and hose bundle protection (MSHA)
- Dust collection
- Ducting, ventilation and fume removal
- Mine supply line cover protection

Construction: PVC tube with rigid PVC helix.

#### **Service Temperature Range:**

-4°F (-20°C) to +150°F (+65°C)\*

#### Features and Advantages:

- MSHA<sup>(08)</sup> Approved Meets U.S. Dept. of Labor Administration requirements for flame-resistance for use in mines for protection of hose bundles. Optional, special order, red or green colored helix also approved.
- Transparent Construction "See-the-flow."
   Allows for visual confiurmation of material flow.
- Easy Slide Helix Rigid helix design protects hose tube from cover wear, and allows hose to slide easily over rough surfaces. Easy-to-handle.
- CG-SL Series pre-slit for easy insertion of hose bundles.
- Phthalate Free

Nominal Specifications													
Series		D	OD			Working Pressure (psi)		uum Hg (in)	Min. Bending Radius	Standard Length	Weight		
Number	(in)	(mm)	(in)	(mm)	68°F	104°F	68°F	104°F	at 68°F (in)	(ft)	(lbs/ft)		
CG-SL100	1	25.4	1.28	31.9	n/a	n/a	n/a	n/a	.5	100	0.14		
CG-SL125	1-1/4	31.8	1.51	38.4	n/a	n/a	n/a	n/a	.75	100	0.18		
CG-SL150	1-1/2	38.1	1.76	45.1	n/a	n/a	n/a	n/a	1	100	0.21		
CG/CG-SL200	2	50.8	2.30	58.4	12	6	10	5	2	100	0.28		
CG238	2-3/8	60.3	2.76	70.1	12	6	10	5	2	100	0.38		
CG/CG-SL250	2-1/2	63.5	2.81	71.3	10	5	8	4	2	100	0.39		
CG/CG-SL300	3	76.2	3.35	85.0	8	4	7	3	3	100	0.45		
CG/CG-SL350	3-1/2	88.9	3.83	97.4	8	4	7	3	3	100	0.51		
CG/CG-SL400	4	102.4	4.39	111.4	6	3	6	3	3	100	0.64		

NOTE: Service life may vary depending on operating conditions and type of material being conveyed.

NOTE: For details of the following compliances, refer to footnotes listed on page 63.

MSHA(08), PHTHALATE FREE(10), ROHS(11)

<sup>\*</sup>Actual service temperature range is application dependent.











## Standard Duty PVC Suction Hose

#### **General Applications:**

- Agricultural liquid fertilizer
- Air seeder lines
- Drain lines
- Irrigation lines
- Mining applications
- Pumps, rental and construction dewatering
- Pumps, trash
- Rock dusting
- Water suction standard duty

Construction: PVC tube with rigid PVC helix.

#### **Service Temperature Range:**

-4°F (-20°C) to +150°F (+65°C)\*

#### **Features and Advantages:**

- Transparent Construction (H & K Series only) "See-the-flow." Allows for visual confirmation of material flow.
- MSHA<sup>(07)</sup> Approved (J Series only) Approved by the Mine Safety and Health Administration for flame-resistance for use in underground mines as water transfer hose.







- Smooth Outer Cover (Sizes 3/4" 5") Provides increased pressure rating and smooth surface for banding.
- Convoluted Outer Cover (Sizes 6" & 8") Provides increased hose flexibility.
- Phthalate Free

Nominal Specifications													
Corios	ID		C	)D		king re (psi)		uum Hg (in)	Min. Bending	Standard	Weight		
Series Number	(in)	(mm)	(in)	(mm)	68°F	104°F	68°F	104°F	Radius at 68°F (in)	Length (ft)	Weight (lbs/ft)		
H/J/K075	3/4	19.0	1.01	25.6	110	70	28	26	3	100	0.19		
H/J/K100	1	25.4	1.26	32.0	85	60	28	26	3	100	0.26		
H/J/K125	1-1/4	31.7	1.56	39.6	85	60	28	24	4	100	0.35		
H/J/K150	1-1/2	38.1	1.83	46.5	70	50	28	24	5	100	0.48		
H/J/K200	2	50.8	2.32	59.0	65	45	28	24	7	100	0.66		
H/J/K250	2-1/2	63.5	2.87	73.0	65	45	28	24	8	100	0.87		
H/J/K300	3	76.2	3.43	87.0	60	40	28	22	10	100	1.24		
H/J/K400	4	101.6	4.50	114.7	50	35	28	22	15	100	1.85		
H500	5	127.0	5.58	141.3	45	30	28	24	22	100/20	2.42		
H/J/K600	6	152.4	6.75	171.4	40	25	28	20	30	100/20	3.39		
H/J/K800	8	203.2	8.86	225.0	30	20	26	20	35	20	5.63		

NOTE: For details of the following compliances, refer to footnotes listed on page 63.

\*Actual service temperature range is application dependent.

MSHA(07), PHTHALATE FREE(10), ROHS(11)











## Tiger<sup>™</sup> Suction F<sup>™</sup>/G<sup>™</sup>/S<sup>™</sup> Series

#### Heavy Duty PVC Suction Hose

#### **General Applications:**

- Irrigation lines
- Pumps, rental and construction dewatering
- Pumps, trash
- Water suction heavy duty

**Construction:** PVC tube with rigid PVC helix. **Service Temperature Range:** 

-4°F (-20°C) to +150°F (+65°C)\*

#### **Features and Advantages:**

- Transparent Construction (F Series only) "See-the-flow." Allows for visual confirmation of material flow
- "Safety Orange" Color (G Series Only) For high visibility on job site. Reduces risk of running or tripping over hose.
- Smooth Outer Cover (Sizes 3/4" 4") Provides increased pressure rating and smooth surface for banding.
- Convoluted Outer Cover (Sizes 6" & 8") –
   Provides increased hose flexibility.
- Phthalate Free

Nominal Specifications													
Series	ı	D	OD			Working Pressure (psi)		uum Hg (in)	Min. Bending Radius	Standard Length	Weight		
Number	(in)	(mm)	(in)	(mm)	68°F	104°F	68°F	104°F	at 68°F (in)	(ft)	(lbs/ft)		
F075	3/4	19.0	1.01	25.6	115	75	Full	28	3	100	0.21		
F/G/S100	1	25.4	1.26	32.0	100	65	Full	28	3	100	0.27		
F/S125	1-1/4	31.7	1.56	39.6	100	65	Full	26	4	100	0.36		
F/G/S150	1-1/2	38.1	1.83	46.5	100	65	Full	26	5	100	0.48		
F/G/S200	2	50.8	2.38	60.4	100	65	Full	26	7	100	0.71		
F/G250	2-1/2	63.5	2.89	73.4	70	48	Full	26	8	100	0.96		
F/G/S300	3	76.2	3.44	87.4	70	45	Full	26	10	100	1.25		
F/G400	4	101.6	4.57	116.1	60	40	Full	26	15	100	1.95		
F/G600	6	152.4	6.77	172.0	40	25	28	22	25	100/20	3.76		
F/G800	8	203.2	8.90	226.1	30	20	28	18	30	20	6.00		

NOTE: Service life may vary depending on operating conditions and type of material being conveyed.

NOTE: For details of the following compliances, refer to footnotes listed on page 63.

<sup>\*</sup>Actual service temperature range is application dependent.











**Low Temperature PVC Suction Hose** 

#### **General Applications:**

- Extreme cold conditions
- Pumps, rental and construction dewatering
- Pumps, trash
- Water suction standard duty

**Construction:** PVC tube with rigid PVC helix.

**Service Temperature Range:** 

-40°F (-40°C) to +150°F (+65°C)\*





#### **Features and Advantages:**

- "Cold-Flex" Materials Hose remains flexible in sub-zero temperatures. Beware of imitations! Blue Water™ truly remains flexible in extreme cold.
- Transparent Construction "See-the-flow." Allows for visual confirmation of material flow.
- Smooth Outer Cover (Sizes 1" 4") Provides increased pressure rating and smooth surface for banding.
- Convoluted Outer Cover (Sizes 5" & 6") Provides increased hose flexibility.
- Phthalate Free

## Nominal Specifications

Series	ID (mm)		OD			Working Pressure (psi)		uum Hg (in)	Min. Bending Radius	Standard Length	Weight
Number	(in)	(mm)	(in)	(mm)	68°F	104°F	68°F	104°F	at 68°F (in)	(ft)	(lbs/ft)
BW075	3/4	19.1	1.01	25.6	115	75	Full	28	3	100	0.19
BW100	1	25.4	1.26	32.0	90	65	Full	28	3	100	0.22
BW125	1-1/4	31.8	1.56	39.6	90	65	Full	26	4	100	0.36
BW150	1-1/2	38.1	1.79	45.5	90	65	Full	26	5	100	0.48
BW200	2	50.8	2.35	59.8	90	65	Full	26	7	100	0.62
BW250	2-1/2	63.5	2.87	73.0	70	48	Full	26	8	100	0.87
BW300	3	76.2	3.43	87.0	65	45	Full	26	10	100	1.23
BW400	4	101.6	4.49	114.0	55	40	Full	26	15	100	1.83
BW500	5	127.0	5.57	141.5	45	30	28	24	25	100/20	2.42
BW600	6	152.4	6.69	170.0	40	25	28	22	30	100/20	3.36

NOTE: Service life may vary depending on operating conditions and type of material being conveyed.

**NOTE:** For details of the following compliances, refer to footnotes listed on page 63.

NOTE: Refer to Storage and Handling, and Max Coil Stack Height on page 65.

\*Actual service temperature range is application dependent.















# Cold Flex<sup>™</sup> CF<sup>™</sup> Series Extra Heavy Duty Low Temperature PVC Suction Hose

#### **General Applications:**

- Extreme cold conditions
- Irrigation lines
- Material handling standard duty
- Pumps, rental and construction dewatering
- Pumps, trash
- Slurry handling
- Water suction heavy duty

Construction: PVC tube with rigid PVC helix.

**Service Temperature Range:** -40°F (-40°C) to +150°F (+65°C)\*

#### **Features and Advantages:**

- Superior Vacuum Rating Our toughest and most durable liquid suction hose! Extremely thick hose tube and extra large helix provide for a tough, durable hose with all sizes rated to full vacuum (at 68°F).
- Cold Flex™ Materials Hose remains flexible in severe sub-zero temperatures.
- Convoluted Outer Cover Provides increased hose flexibility.
- Static Dissipative Tube Specially formulated to help prevent the build-up of static electricity for added safety and help keep material flowing smoothly.
- Phthalate Free

Nomir	Nominal Specifications													
Series	ı	D	OD			Working Pressure (psi)		uum Hg (in)	Min. Bending Radius	Standard Length	Weight			
Number	(in)	(mm)	(in)	(mm)	68°F	104°F	68°F	104°F	at 68°F (in)		(lbs/ft)			
CF150	1-1/2	38.1	1.84	46.7	100	65	Full	28	3	100	0.40			
CF200	2	50.8	2.41	61.2	100	65	Full	28	4	100	0.75			
CF250	2-1/2	63.5	2.93	74.5	90	55	Full	28	6	100	0.99			
CF300	3	76.2	3.59	91.2	80	50	Full	28	7	100	1.34			
CF400	4	101.6	4.67	118.6	65	35	Full	28	11	100	2.15			
CF600	6	152.4	6.87	174.4	50	25	Full	28	18	100/50/20	3.76			
CF800 <sup>†</sup>	8	204.8	9.13	232.0	35	15	Full	26	24	20	5.92			

NOTE: Service life may vary depending on operating conditions and type of material being conveyed.

NOTE: For details of the following compliances, refer to footnotes listed on page 63.

\*Actual service temperature range is application dependent.











## Heavy Duty PVC Liquid Suction Hose

#### **General Applications:**

- Extreme cold conditions (Sizes 4" 16")
- Fish suction
- Gold dredging
- Pumps, rental and construction dewatering
- Pumps, trash
- Slurry handling
- Water suction heavy duty

Construction: PVC tube with rigid PVC helix.

#### **Service Temperature Range:**

Sizes 1" - 3": -4°F (-20°C) to +150°F (+65°C)\*; Sizes 4" - 16": -40°F (-40°C) to +150°F (+65°C)\*

#### **Features and Advantages:**

- "Cold-Flex" Materials (Sizes 4" 16") Hose remains flexible in sub-zero temperatures.
- Transparent Construction "See-the-flow." Allows for visual confirmation of material flow.







- Convoluted Outer Cover Provides increased hose flexibility.
- Phthalate Free

Nominal Specifications													
Series	ı	D	0	D		king re (psi)		uum Hg (in)	Min. Bending Radius	Standard Length	Weight		
Number	(in)	(mm)	(in)	(mm)	68°F	104°F	68°F	104°F	at 68°F (in)	(ft)	(lbs/ft)		
W100	1	25.4	1.30	33.0	55	35	Full	28	1	100	0.21		
W125	1-1/4	31.7	1.60	40.6	50	30	Full	28	2	100	0.28		
W150	1-1/2	38.1	1.85	47.0	50	30	Full	28	2	100	0.34		
W200	2	50.8	2.40	61.0	50	30	Full	28	3	100	0.52		
W250	2-1/2	63.5	2.99	75.9	45	25	Full	28	4	100	0.77		
W300	3	76.2	3.64	92.5	45	25	Full	28	6	100	1.18		
W400	4	101.6	4.76	121.0	35	18	Full	28	8	100	1.92		
W500	5	127.0	5.75	146.0	35	18	28	25	12	100/20	2.95		
W600	6	152.4	7.00	177.8	30	15	28	25	14	100/20	3.76		
W800	8	203.2	9.18	233.2	30	15	28	25	24	40/20	5.99		
W1000	10	254.0	11.56	293.5	25	12	28	25	39	40/20	9.74		
W1200	12	304.8	13.64	346.5	20	10	28	25	59	40/20	12.77		
W1400 <sup>†</sup>	14	357.6	15.59	396.0	18	8	26	23	80	20	13.50		
W1600 <sup>†</sup>	16	408.4	17.72	450.0	12	5	24	20	95	20	16.00		

**NOTE:** Service life may vary depending on operating conditions and type of material being conveyed.

NOTE: For details of the following compliances, refer to footnotes listed on page 63.

†Non-stock item, minimum order required. Contact Kuriyama customer service for details.


<sup>\*</sup>Actual service temperature range is application dependent.











Our Most Flexible Suction Hose



#### Features and Advantages:

- "Cold-Flex" Materials (SH Series; Sizes 2½" 8") Hose remains flexible in sub-zero temperatures.
- Transparent Construction "See-the-flow."
   Allows for visual conformation of material flow.

## **WH<sup>™</sup> Series**

**Standard Duty PVC Liquid Suction Hose** 

## **SH™** Series

Standard Duty
Low Temperature
PVC Liquid Suction Hose

#### **General Applications:**

- Drain lines
- Dust collection
- Gold dredging
- Water suction standard duty

**Construction:** PVC tube with rigid PVC helix.

Service Temperature Range (WH Series): -4°F (-20°C) to +150°F (+65°C)\*

Service Temperature Range (SH Series): -40°F (-40°C) to +150°F (+65°C)\*

- Convoluted Outer Cover Provides increased hose flexibility.
- Phthalate Free

Nominal Specifications													
Series	ı	D	OD			Working Pressure (psi)		uum Hg (in)	Min. Bending Radius	Standard Length	Woight		
Number	(in)	(mm)	(in)	(mm)	68°F	104°F	68°F	104°F	at 68°F (in)	(ft)	Weight (lbs/ft)		
WH100	1	25.4	1.22	31.0	45	15	Full	24	1	100	0.15		
WH125	1-1/4	31.8	1.54	39.2	40	12	Full	24	1	100	0.20		
WH150	1-1/2	38.1	1.80	45.7	40	12	Full	24	1.5	100	0.25		
WH200	2	50.8	2.32	58.7	35	10	26	20	2.5	100	0.31		
SH250	2-1/2	63.5	9.97	75.5	30	9	24	18	3	100	0.43		
SH300	3	76.2	3.48	88.4	25	7	24	18	4	100	0.64		
SH400	4	101.6	5.52	114.8	25	7	18	14	6	100	1.06		
SH500	5	127.0	5.57	141.5	20	6	16	12	10	100	1.47		
SH600	6	153.4	6.69	169.9	20	6	14	10	12	100	2.27		
SH800	8	204.8	8.86	225.0	10	3	12	8	24	60	3.34		

**NOTE:** Service life may vary depending on operating conditions and type of material being conveyed.

NOTE: For details of the following compliances, refer to footnotes listed on page 63.

\*Actual service temperature range is application dependent.











## **WST™ Series**

#### Heavy Duty PVC Fabric Reinforced Suction & Discharge Hose

#### **General Applications:**

- Fish suction
- Irrigation lines
- Pumps, rental and construction dewatering
- Pumps, trash
- Suction and discharge
- Water suction heavy duty

**Construction:** Double-ply PVC tube, polyester fabric reinforcement and rigid PVC helix.

#### **Service Temperature Range:**

-4°F (-20°C) to +150°F (+65°C)\*







#### **Features and Advantages:**

- Fabric Reinforcement Designed with high tensile strength polyester yarn jacket to handle both suction and higher pressure discharge applications.
- Transparent Construction "See-the-flow." Allows for visual confirmation of material flow.
- Easy Slide Helix Rigid helix design protects hose tube from cover wear, and allows hose to slide easily over rough surfaces. Easy-to-handle.
- Phthalate Free

Nominal Specifications													
0	ı	D	OD			Working Pressure (psi)		uum Hg (in)	Min. Bending	Standard	Weinka		
Series Number	(in)			(mm)	68°F	104°F	68°F	104°F	Radius at 68°F (in)	Length (ft)	Weight (lbs/ft)		
WST150	1-1/2	38.1	1.95	49.5	110	70	Full	28	2.5	100	0.42		
WST200	2	50.8	2.60	66.0	100	65	Full	28	4	100	0.74		
WST300	3	76.2	3.62	92.0	100	50	Full	28	6	100/20	1.13		
WST400	4	101.6	4.76	121.0	75	37	Full	28	8	100/20	1.74		
WST500	5	127.0	5.98	151.9	70	35	28	25	11	100/20	2.95		
WST600	6	152.4	7.17	182.1	70	35	28	25	13	100/20	3.88		
WST800	8	203.5	9.21	234.0	60	30	26	20	18	25/20	5.57		


NOTE: Service life may vary depending on operating conditions and type of material being conveyed.

**NOTE:** For details of the following compliances, refer to footnotes listed on page 63.

\*Actual service temperature range is application dependent.









## WG<sup>™</sup> Series Heavy Duty PVC Liquid Suction Hose

#### **General Applications:**

- Fish suction
- Irrigation lines
- Pumps, rental and construction dewatering
- Pumps, trash
- Rock dusting
- Water suction heavy duty

Construction: PVC tube with rigid PVC helix.

#### **Service Temperature Range:**

-4°F (-40°C) to +150°F (+65°C)\*

#### **Features and Advantages:**

- Highly Durable PVC Tube Formulated from highly durable PVC compound for increased abrasion and tear resistance.
- Convoluted Outer Cover Provides increased hose flexibility.
- Phthalate Free

Nomir	Nominal Specifications														
Series	ID		OD		Working Pressure (psi)		Vacuum Rating Hg (in)		Min. Bending Radius	Standard Length	Weight				
Number	(in)	(mm)	(in)	(mm)	68°F	104°F	68°F	104°F	at 68°F (in)	(ft)	(lbs/ft)				
WG150	1-1/2	38.1	1.85	47.0	50	25	Full	28	2	100	0.34				
WG200	2	50.8	2.40	61.0	50	25	Full	28	3	100	0.52				
WG300	3	76.2	3.64	92.5	45	25	Full	28	6	100	1.18				
WG400	4	101.6	4.76	120.9	35	18	Full	28	8	100	1.93				

NOTE: Service life may vary depending on operating conditions and type of material being conveyed.

NOTE: For details of the following compliances, refer to footnotes listed on page 63.

\*Actual service temperature range is application dependent.





## "Marine Hose" MH™ Series PVC Suction Hose

#### **General Applications:**

- Drain lines
- Marine bilge discharge
- Marine plumbing
- Recreational vehicle (RV) plumbing

**Construction:** PVC tube with rigid PVC helix.

#### **Service Temperature Range:**

-4°F (-20°C) to +150°F (+65°C)\*







#### **Features and Advantages:**

- **Odor-resistant Tube** Special additives help eliminate the build-up of unwanted odors.
- Convoluted Outer Cover Provides increased hose flexibility.
- **Easy Installation** Ideal for working in confined areas. Permits installers to make smooth, tight turns. Requires fewer fittings than rigid pipe.
- Phthalate Free



**Custom Molded Cuff** — 1<sup>1</sup>/<sub>2</sub>" Molded cuff (shown above) is designed for use with Tigerflex® Series MH150 marine hose.

#### **Nominal Specifications** Working **Vacuum** Min. Bending Standard ID OD. Pressure (psi) Rating Hg (in) **Series** Radius Length Weight (in) 104°F 104°F Number (mm) (in) (mm) 68°F 68°F at 68°F (in) (ft) (lbs/ft) MH100 1 25.4 1.22 31.0 45 15 Full 24 100 0.15 1 MH125 1-1/4 32.0 1.49 38.0 40 12 Full 24 1.5 100 0.20 1-1/2 38.1 40 Full 24 MH150 1.77 45.0 12 2 100 0.25 MH200 50.8 2.32 59.0 35 10 26 2.5 100 0.31

NOTE: Service life may vary depending on operating conditions and type of material being conveyed.

NOTE: For details of the following compliances, refer to footnotes listed on page 63.

\*Actual service temperature range is application dependent.









## "Spa Hose" FMCR™ Series

#### **PVC Suction Hose**

#### **General Applications:**

- Commonly referred to as "flex pipe"
- Drain lines
- Spa, pool and hot tub plumbing

Construction: PVC tube with rigid PVC helix.

#### **Service Temperature Range:**

-4°F (-20°C) to +150°F (+65°C)\*

#### **Features and Advantages:**

 Precision Controlled OD – Designed to be glued into Schedule 40 PVC fittings.

- **Easy Installation** Ideal for working in confined areas. Permits installers to make smooth, tight turns. Requires fewer fittings than rigid pipe when plumbing a normal spa or hot tub application.
- Phthalate Free

Nominal Specifications														
Series	IPS Size	0	D		king re (psi)		uum Hg (in)	Min. Bending Radius	Standard Length	Weight				
Number	(in)	(in)	, , , ,		104°F	68°F	104°F	at 68°F (in)	(ft)	(lbs/ft)				
F16MCR	1/2	0.850	21.59	100	70	28	26	2	100/50	0.14				
F20MCR	3/4	1.053	26.75	100	70	28	26	2	100/50	0.21				
F27MCR	1	1.320	33.53	100	70	28	24	3	100/50	0.28				
F36MCR	1-1/4	1.663	42.24	80	55	28	24	4	100/50	0.37				
F42MCR	1-1/2	1.904	48.36	70	50	28	24	4	100/50	0.44				
F52MCR	2	2.381	60.48	70	50	28	24	6	100/50	0.58				
F78MCR	3	3.500	88.90	65	40	28	22	8	50	1.20				

NOTE: For details of the following compliances, refer to footnotes listed on page 63.

**NOTE:** Use with recommended primers and PVC cements; consult with glue supplier for recommendations. Coils of Tigerflex® Spa Hose should not be stacked more than five coils high. Hose which has been stacked high may be damaged over time.

NOTE: Black color available upon request. Minimum order quantity may apply. Contact Kuriyama customer service for details.

#### **Product Warning**

Like other materials, Spa Hoses can be damaged by rodents or insects, including termites. Our warranty does not cover damages caused by them. Spa Hose should not be used underground in areas infested by termites. This product warning shall be given to every purchaser of Spa Hose. (Rev. 7/98)

PHTHALATE FREE<sup>(10)</sup>, RoHS<sup>(11)</sup>

Because we continually examine ways to improve our products, we reserve the right to alter specifications or discontinue products without prior notice.

<sup>\*</sup>Actual service temperature range is application dependent.









## Tiger<sup>™</sup> Green TG<sup>™</sup> Series EPDM Suction Hose

#### General Applications:

- Agriculture liquid fertilizers
- Irrigation lines
- Liquid manure handling
- Marine bilge discharge
- Pumps, rental and construction dewatering
- Pumps, trash
- Septic and wastewater handling
- Used frack solution removal
- Water suction standard duty

**Construction:** EPDM tube with polyethylene helix.

#### **Service Temperature Range:**

-40°F (-40°C) to +160°F (+71°C)\*

#### **Features and Advantages:**

- Superior Rubber Compounds Tigerflex™ uses only the best available EPDM compounds, which provide the ideal combination of light-weight, flexibility, durability and chemical resistance.
- Superior Flexibility Our tests show up to 22% more flexible than the competition, especially in sub-zero weather! Tiger™ Green Hose is more flexible coming off the truck and easier to handle than other similar hoses.
- Easy Slide Helix Rigid helix design protects hose tube from cover wear, and allows hose to slide easily over rough surfaces and around corners. Easy-to-handle.
- Convoluted Outer Cover Provides increased hose flexibility.
- "Cold-Flex" Materials Hose remains flexible in sub-zero temperatures.



## **Nominal Specifications**

Series	Series ID		OD		Working Pressure (psi)			uum Hg (in)	Min. Bending Radius	Standard Length	Weight
Number	(in)	(mm)	(in)	(mm)	68°F	104°F	68°F	104°F	at 68°F (in)	(ft)	(lbs/ft)
TG100	1	25.4	1.40	35.5	65	45	FULL	28	2	100	0.28
TG125	1-1/4	31.8	1.63	41.4	60	40	FULL	28	3	100	0.33
TG150	1-1/2	38.1	1.93	49.0	50	35	FULL	28	3	100	0.44
TG200	2	50.8	2.51	63.8	50	35	FULL	28	5	100	0.67
TG250	2-1/2	63.5	3.07	78.0	45	30	FULL	28	5.5	100	0.95
TG300	3	76.2	3.60	91.5	45	30	FULL	26	7	100	1.14
TG400	4	101.6	4.70	119.5	40	25	FULL	26	11.5	100	1.84
TG600	6	152.4	6.85	174.0	30	20	28	24	20	100/20	3.07

NOTE: Service life may vary depending on operating conditions and type of material being conveyed.

NOTE: For details of the following compliances, refer to footnotes listed on page 63.

NOTE: Other colors available upon request. Minimum order quantity may apply. Contact Kuriyama Tigerflex department for details.

NOTE: Contact your nearest KOA warehouse for availability of 50 ft. lengths.

\*Actual service temperature range is application dependent.

**RoHS**(11)













## Tiger™ Yellow TY™ Series EPDM Suction Hose

#### **General Applications:**

- Agriculture liquid fertilizers
- Irrigation lines
- Liquid manure handling
- Marine bilge discharge
- Pumps, rental and construction dewatering
- Pumps, trash
- Septic and wastewater handling
- Used frack solution removal
- Water suction standard duty

**Construction:** EPDM tube with polyethylene helix.

#### **Service Temperature Range:**

-40°F (-40°C) to +160°F (+71°C)\*

#### **Features and Advantages:**

- Superior Rubber Compounds Tigerflex™ uses only the best available EPDM compounds, which provide the ideal combination of light-weight, flexibility, durability and chemical resistance.
- Superior Flexibility Our tests show up to 22% more flexible than the competition, especially in sub-zero weather! Tiger™ Yellow Hose is more flexible coming off the truck and easier to handle than other similar hoses.
- Easy Slide Helix Rigid helix design protects hose tube from cover wear, and allows hose to slide easily over rough surfaces and around corners. Easy-to-handle.
- Convoluted Outer Cover Provides increased hose flexibility.
- "Cold-Flex" Materials Hose remains flexible in sub-zero temperatures.

### **Nominal Specifications**

Series	Series ID		OD		Working Pressure (psi)		Vacuum Rating Hg (in)		Min. Bending Radius	Standard Length	Weight
Number	(in)	(mm)	(in)	(mm)	68°F	104°F	68°F	104°F	at 68°F (in)	(ft)	(lbs/ft)
TY100	1	25.4	1.40	35.5	65	45	FULL	28	2	100	0.28
TY125	1-1/4	31.8	1.63	41.4	60	40	FULL	28	3	100	0.33
TY150	1-1/2	38.1	1.93	49.0	50	35	FULL	28	3	100	0.44
TY200	2	50.8	2.51	63.8	50	35	FULL	28	5	100	0.67
TY300	3	76.2	3.60	91.5	45	30	FULL	26	7	100	1.14
TY400	4	101.6	4.70	119.5	40	25	FULL	26	11.5	100	1.84

NOTE: Service life may vary depending on operating conditions and type of material being conveyed.

**NOTE:** For details of the following compliances, refer to footnotes listed on page 63.

NOTE: Contact your nearest KOA warehouse for availability of 50 ft. lengths.

\*Actual service temperature range is application dependent.









## Tiger<sup>™</sup> Red TRED<sup>™</sup> Series

## Tiger<sup>™</sup> Blue TBLU<sup>™</sup> Series EPDM Suction Hoses

#### **General Applications:**

- Agriculture liquid fertilizers
- Irrigation lines
- Liquid manure handling
- Marine bilge discharge
- Pumps, rental and construction dewatering
- Pumps, trash
- Septic and wastewater handling
- Used frack solution removal
- Water suction standard duty

Construction: EPDM tube with polyethylene helix.

#### **Service Temperature Range:**

-40°F (-40°C) to 160°F (+71°C)\*

#### **Features and Benefits:**

- Superior Rubber Compounds Tigerflex™ uses only the best available EPDM compounds, which provide the ideal combination of light-weight, flexibility, durability and chemical resistance.
- Superior Flexibility Our tests show up to 22% more flexible than the competition, especially in sub-zero weather! Tiger™ Red and or Tiger™ Blue Hose is more flexible coming off the truck and easier to handle than other similar hoses.



- Easy Slide Helix Rigid helix design protects hose tube from cover wear, and allows hose to slide easily over rough surfaces and around corners. Easy-to-handle.
- Convoluted Outer Cover Provides increased hose flexibility.
- "Cold-Flex" Materials Hose remains flexible in sub-zero temperatures.
- **Color Choices** Choose from colors red or blue to match company equipment.

Nominal Specifications											
Series		ID	C	)D		king re (psi)		uum Hg (in)	Min. Bending Radius	Standard Length	Woight
Number	(in)	(mm)	(in)	(mm)	68°F	104°F	68°F	104°F	at 68°F (in)	(ft)	Weight (lbs/ft)
TRED/TBLU200	2	50.8	2.51	63.8	50	35	FULL	28	5	100	0.67
TRED/TBLU300	3	76.2	3.60	91.5	45	30	FULL	26	7	100	1.14
TRED/TBLU400	4	101.6	4.70	119.5	40	25	FULL	26	11.5	100	1.84

NOTE: Service life may vary depending on operating conditions and type of material being conveyed.

NOTE: For details of the following compliances, refer to footnotes listed on page 63.

NOTE: Contact your nearest KOA warehouse for availability of 50 ft. lengths.

\*Actual service temperature range is application dependent.

**RoHS**(11)













## General Applications:

- Agriculture liquid fertilizers
- Agri-foam systems
- Liquid manure handling
- Pumps, rental and construction dewatering
- Pumps, trash

MADE IN THE

USA

- Septic and wastewater handling
- Suction and discharge
- Water suction heavy duty

**Construction:** Double-ply EPDM, polyester fabric reinforcement and polyethylene helix.

#### **Service Temperature Range:**

-40°F (-40°C) to +160°F (+71°C)\*

#### **Features and Advantages:**

- Superior Rubber Compounds Tigerflex™ uses only the best available EPDM compounds, which provide the ideal combination of light-weight, flexibility, durability and chemical resistance.
- Fabric Reinforcement Designed with high tensile strength polyester yarn jacket to handle both suction, and higher pressure discharge applications.
- "Cold-Flex" Materials Hose remains flexible in sub-zero temperatures.
- Easy Slide Helix Rigid helix design protects hose tube from cover wear, and allows hose to slide easily over rough surfaces and around corners. Easy-to-handle.
- Convoluted Outer Cover Provides increased hose flexibility.

#### **Nominal Specifications** Working Vacuum Min. Bending Standard Rating Hg (in) ID Pressure (psi) Weight Series Radius Length

Mullipei	("")	('''''')	("")	('''''')	00 1	107	00 1	1071	at 00 i (iii)	(11)	(IDS/IL)
TSD125	1-1/4	31.8	1.70	43.2	100	75	FULL	28	3	100	0.41
TSD150	1-1/2	38.1	2.00	50.7	100	75	FULL	28	3	100	0.51
TSD200	2	50.8	2.54	64.5	100	75	FULL	28	5	100	0.73
TSD300	3	76.2	3.62	92.0	90	65	FULL	26	8	100	1.18
TSD400	4	101.6	4.53	121.0	75	50	28	26	9.5	100	1.40

NOTE: Service life may vary depending on operating conditions and type of material being conveyed.

📉 Kuriyama of America, Inc.

**NOTE:** For details of the following compliances, refer to footnotes listed on page 63.

NOTE: Contact your nearest KOA warehouse for availability of 50 ft. lengths.

\*Actual service temperature range is application dependent.







## **WOR™** Series

## Standard Duty Oil Resistant PVC Suction Hose


#### **General Applications:**

- Environmental clean-up
- Oil skimming
- Oil slurries
- Oil suction
- Vapor recovery hydrocarbon emissions

**Construction:** Oil resistant PVC tube with rigid PVC helix.

#### **Service Temperature Range:**

5°F (-15°C) to +150°F (+65°C)\*





#### **Features and Advantages:**

- Oil Resistant PVC Made with special oil resistant compounds which exhibit medium resistance to oil and other hydrocarbons.
- Convoluted Outer Cover Provides increased hose flexibility.
- Phthalate Free

Nominal Specifications											
Series	ı	D	C	)D		king re (psi)		uum Hg (in)	Min. Bending Radius	Standard	Woight
Number	(in)	(mm)	(in)	(mm)	68°F	104°F	68°F	104°F	at 68°F (in)	Length (ft)	Weight (lbs/ft)
W0R150	1-1/2	38.1	1.92	48.8	50	25	28	24	3	100	0.31
W0R200	2	50.8	2.40	61.0	40	20	28	24	4	100	0.50
W0R300	3	76.2	3.64	92.5	40	20	28	24	6	100	1.17
WOR400	4	101.6	4.72	119.9	35	18	28	22	10	100	1.74

NOTE: Service life may vary depending on operating conditions and type of material being conveyed.


NOTE: For details of the following compliances, refer to footnotes listed on page 63.

\*Actual service temperature range is application dependent.













## **ORV™** Series

## Standard Duty Oil Resistant PVC Suction Hose

#### **General Applications:**

- Environmental cleanup
- Oil skimming
- Oil slurries
- Oil suction
- Vapor recovery hydrocarbon emissions

**Construction:** Oil resistant PVC tube with rigid PVC helix.

**Service Temperature:** 5°F (-15°C) to +150°F (+65°C)\*

#### **Features and Benefits:**

- Oil Resistant PVC Tube Made with special oil resistant compounds which exhibit medium resistance to oil and other hydrocarbons.
- Smooth Outer Cover Provides increased pressure rating and smooth surface for banding.
- Phthalate Free

Nominal Specifications											
Sories	Series ID		OD		Working Pressure (psi)		Vacuum Rating Hg (in)		Min. Bending Radius	Standard Length	Weight
Number	(in)	(mm)	(in)	(mm)	68°F	104°F	68°F	104°F	at 68°F (in)	(ft)	(lbs/ft)
0RV075	3/4	19.0	1.01	25.6	100	60	28	26	3	100	0.19
ORV100	1	25.4	1.26	32.0	80	50	28	26	3	100	0.24
ORV150	1-1/2	38.1	1.76	44.6	60	40	28	24	5	100	0.35
ORV200	2	50.8	2.32	59.0	60	40	28	24	7	100	0.55
ORV300	3	76.2	3 41	86.7	65	40	28	22	10	100	1 09

**NOTE:** Service life may vary depending on operating conditions and type of material being conveyed.

NOTE: For details of the following compliances, refer to footnotes listed on page 63.

\*Actual service temperature range is application dependent.















**Heavy Duty Oil Resistant Polyurethane Suction Hose** 

#### **General Applications:**

- Material handling heavy duty abrasive
- Material chutes
- Oil suction heavy duty

**Construction:** Polyurethane tube with rigid PVC helix.

**Service Temperature Range:** 

-40°F (-40°C) to +150°F (+65°C)\*







#### **Features and Advantages:**

- Oil Resistant Polyurethane Tube Handles most fuels and oils. Excellent resistance to gasoline, diesel, ethanol, blends (up to E30) and biodiesels (up to B100).
- Abrasion Resistant Polyurethane Tube Solid polyurethane tube outlasts other materials when severe abrasion is a factor. Provides for longer hose life and lower operating costs versus rubber or PVC hoses.
- Transparent Construction "See-the-flow."
   Allows for visual confirmation of material flow.
- "Cold-Flex" Materials Hose remains flexible in sub-zero temperatures.
- Phthalate Free

Nominal Specifications											
Series	ı	D	0	D		king re (psi)		uum Hg (in)	Min. Bending Radius	Standard Length	Weight
Number	(in)	(mm)	(in)	(mm)	68°F	104°F	68°F	104°F	at 68°F (in)	(ft)	(lbs/ft)
0V100	1	25.4	1.26	32.0	85	60	28	26	3	100	0.23
0V125	1-1/4	31.7	1.49	37.8	85	60	28	24	5	100	0.30
0V150	1-1/2	38.1	1.76	44.6	70	50	28	24	5	100	0.35

65

45

28

NOTE: Service life may vary depending on operating conditions and type of material being conveyed.

2.32

NOTE: For details of the following compliances, refer to footnotes listed on page 63.

\*Actual service temperature range is application dependent.

50.8

0V200

59.0

0.55

100

#### **Accessories**





## **Banding Coils**

#### **Rigid PVC Coils**



- For food grade and non-food grade applications.
- · Easy assembly.
- Provides smoother surface for banding behind coupling.
- **BCWF BCRT** TV

\*Refer to Tigerflex Accessories compatability chart on page 60-62.

- Packaged singly: One piece to make one complete hose assembly coupled at each end.
- Cut one piece in half into two equal pieces; thread between hose helix.

#### **BCCF™** Series

- Clear, food grade, rigid PVC coils
- For hoses with a high-profile, counterclockwise helix\*

#### Food Grade, High-Profile, Counterclockwise Coils

Nominal Specifications									
Part Number	Fits Hose ID (in)	Color	Weight (lbs/ea)						
BCCF1.5	1-1/2	Clear	0.20						
BCCF2	2	Clear	0.30						
BCCF3	3	Clear	0.60						
BCCF4	4	Clear	0.90						
BCCF5	5	Clear	1.10						
BCCF6	6	Clear	1.30						
BCCF8	8	Clear	1.40						

#### **BCWF™** Series

- White, food grade, rigid PVC coils
- For hoses with a low-profile, counterclockwise helix\*

#### Food Grade, Low-Profile, Counterclockwise Coils

Nominal Specifications								
Fits Weight Part Number Hose ID (in) Color (lbs/ea)								
BCWF2	2	White	0.25					
BCWF3 3 White 0.45								

#### **BCRT™** Series

- Gray non-food grade, rigid PVC coils
- For hoses with a high-profile, clockwise helix\*

#### Non-Food Grade, High-Profile, Clockwise Coils

Nominal Specifications									
Fits Weight Part Number Hose ID (in) Color (lbs/ea)									
BCRT2	2	Gray	0.30						
BCRT3	3	Gray	0.60						
BCRT4	4	Gray	0.90						

#### For TV™ Vapor Recovery Hoses

Nominal Specifications								
Part Number	Fits Hose ID (in)	Color	Weight (lbs/ea)					
BCYL2	2.02	Yellow	0.25					
BCYL3	3.03	Yellow	0.45					
BCYL4	4.04	Yellow	0.75					

Because we continually examine ways to improve our products, we reserve the right to alter specifications or discontinue products without prior notice.

### **Accessories**





## **Banding Sleeves**



- Helps prevent overbending near the coupling.
- Cut into approximately 12-inch lengths; screw onto hose at each end.
- Phthalate Free

#### **SLV-VLT™** Series

- Clear, food grade, static dissipative PVC
- For hoses with a high-profile, counterclockwise helix\*

Nominal Specifications										
Fits Standard Weight Part Number Hose ID (in) Color Length (ft) (lbs/ea)										
SLV-VLT3X3	SLV-VLT3X3 3 Clear 3 3.50									
SLV-VLT4x3										

#### SLV-DRP™ Series

- Green, non-food grade flexible PVC
- For hoses with a high-profile, counterclockwise helix\*

Nominal Specifications										
Fits Standard Weight Part Number Hose ID (in) Color Length (ft) (lbs/ea)										
SLV-DRP3X3	SLV-DRP3X3 3.03 Green 3 3.06									
SLV-DRP4X3										

#### SLV-VAP™ Series

- Yellow, non-food grade flexible PVC
- For hoses with low-profile, counterclockwise helix\*

Nominal Specifications							
Part Number	Fits Hose ID (in)	Color	Standard Length (ft)	Weight (lbs/ea)			
SLV-VAP2X3	2.02	Yellow	3	1.80			
SLV-VAP3X3	3.03	Yellow	3	3.09			
SLV-VAP4X3	4.04	Yellow	3	4.20			

#### For NDH™ Drop and Transfer Hoses

Nominal Specifications								
Part Number	Fits Hose ID (in)	Color	Standard Length (ft)	Weight (lbs/ea)				
SLV-NDH2X3	2.02	Gray	3	1.83				
SLV-NDH3X3	3.03	Gray	3	3.06				
SLV-NDH4X3	4.04	Gray	3	4.29				



\*Refer to Tigerflex Accessories compatability chart on pages 60-62.

### **Accessories**



**NEW** 



## **TigerClamps**™

#### Spiral Double Bolt Clamps

- Zinc plated carbon steel and stainless steel.
- Two or more TigerClamps™ are suggested for 3" ID and larger hoses.
- Both hex nuts should be tightened equally to prevent leakage.
- Caution: proper evaluation of holding power for each clamp must be determined for each individual application.

#### For Counterclockwise Helix Hoses

Designed to fit most Tigerflex Hoses\*

Nominal Specifications           Part Number         Fits Hose ID (in)         Weight Each (lbs)         Standard Carton Qty.           SDBC-1.5         1-1/2         0.18         100           SDBC-2         2         0.36         100           SDBC-2.25         2-1/4         0.40         100           SDBC-2.5         2-1/2         0.48         100           SDBC-3         3         0.66         70									
SDBC-1.5	1-1/2	0.18	100						
SDBC-2	2	0.36	100						
SDBC-2.25	2-1/4	0.40	100						
SDBC-2.5	2-1/2	0.48	100						
SDBC-3	3	0.66	70						
SDBC-3.5	3-1/2	0.70	70						
SDBC-4	4	1.02	40						
SDBC-5	5	1.76	30						
SDBC-6	6	2.00	20						
SDBC-8	8	2.76	10						
SDBC-10	10	3.46	10						
SDBC-12	12	4.14	10						

#### For Clockwise Helix Hoses

Designed to fit Tigerflex TR1 and THT-series hoses\*

Part Number	Fits Hose ID (in)	Weight Each (lbs)	Standard Carton Qty.
SDBCR-1.5	1.5	0.18	100
SDBCR-2	2	0.36	100
SDBCR-3	3	0.66	70
SDBCR-4	4	1.02	40
SDBCR-5	5	1.76	30
SDBCR-6	6	2.00	20
SDBCR-8	8	2.76	10
SDBCR-10	10	3.46	10
SDBCR-12	12	4.14	10

<sup>\*</sup>Refer to Tigerflex Accessories compatability chart on pages 60-62.

## TigerClamp™ Stainless Steel Spiral Double Bolt Clamp

(For Counterclockwise Spiral)

Designed to Fit Most Tigerflex™ Hoses

Par Nu	t nber	Fits Hose ID (in)	Weight Each (lbs)	Standard Carton Qty.
SDI	3C-SS-1.5	1 1/2	0.40	100
SDI	BC-SS-2	2	0.42	100
SDI	3C-SS-2.5	2.5	0.53	100
SDI	3C-SS-3	3	0.88	50
SDI	3C-SS-3.5	3.5	0.77	70
SDI	BC-SS-4	4	1.01	40
SDI	3C-SS-6	6	2.09	20
SDI	RC_99_9	Ω	2 07	10

## Full Flow Swivel Coupling

Fits hoses: MULCH, MULCH-LT, BARK, LK and UV1



Aluminum Full-Flow Swivel Coupling Set (NPSM Threads)

Part	Size	Weight	Std.
Number	(in)	Each (lbs)	Carton
AL-MHS400	4	2.67	1



Aluminum Full-Flow Coupling Male (NPSM Threads)

Part	Size	Weight	Std.
Number	(in)	Each (lbs)	Carton
AL-MHM400	4	0.93	1



Aluminum Part D Coupler X Female (NPSM Threads)

Part	Size	Weight	Std.
Number	(in)	Each (lbs)	Carton
AL-MHD400	4	2.16	1



Aluminum Part A Male Adapter X Female (NPSM Threads)

Part	Size	Weight	Std.	
Number	(in)	Each (lbs)	Carton	
AL-MHA400	4	1.58	1	

Because we continually examine ways to improve our products, we reserve the right to alter specifications or discontinue products without prior notice.

## **Tigerflex™ Accessories Compatability Chart**



G = Suggested -- = Not Suggested

	Banding Coils			Ba	Banding Sleeves			Clamps		
Series	BCCF	BCWF	BCRT	SLV-VLT	SLV-DRP	SLV-VAP	SDBC	SDBC-R	A2150L1	
2001-200		G					G			
2001-300	G	G		<b>-</b>			G			
2001-400	G			G	G		G			
2001 other sizes	G						G			
2020-300	G				G		G			
2020-400	G			G	G		G			
2020 other sizes	G						G			
AMPH400	G						G			
AMPH other sizes	G						G			
BARK400	G						G			
BARK500	G						G			
BW500							G			
BW600							G			
BW other sizes										
CF200										
CF300										
CF400			<del> </del>	-						
CF400 CF600										
							G			
CF other sizes										
F600							G			
F800	G						G			
F other sizes										
FT all sizes										
G600							G			
G800	G						G			
G other sizes										
GC-C400	G						G			
GC-C500	G						G			
GC-C600	G						G			
GT/GTG/GTFE150	G						G		G	
GT/GTG/GTFE200		G				G	G			
GT/GTG/GTFE300		G				G	G			
GT/GTG/GTFE400	G					G	G			
GT/GTG/GTFE other sizes	G						G			
H600							G			
H800	G						G			
H other sizes										
J600							G			
J800	G						G			
J other sizes										
K600							G			
K800	G						G			
K other sizes										
LK/LKC300	G					G	G			
LK/LKC400	G						G			
LK/LKC other sizes	G						G			

NOTE: Banding coils and sleeves must be used in conjunction with a suitable hose clamp.

Refer to individual accessory pages in our Kuriyama-Couplings™ Catalog for detailed information on size availability.

CAUTION NOTE: This chart is provided only as a guideline for selection of hose accessories. Actual results will vary due to manufacturing tolerances.

## **Tigerflex™ Accessories Compatability Chart**



G = Suggested -- = Not Suggested

KTFCA0519

	Ва	anding Co	oils	Banding Sleeves			Cla	amps	Cuff
Series	BCCF	BCWF	BCRT	SLV-VLT	SLV-DRP	SLV-VAP	SDBC	SDBC-R	A2150L1
MH150							G		G
MH200		G					G		
MH other sizes									
MILK									
MILK-LT									
MULCH400							G		
MULCH500	G						G		
MULCH600	G						G		
ORV all sizes									
OV all sizes									
PF300	G						G		
PF400	G			G	G		G		
PF other sizes	G						G		
S300							G		
S400							G		
S other sizes									
SH300		G					G		
SH400	G			G	G		G		
SH other sizes	G						G		
TG/TY/TRED/TBLU all sizes									
TR1-200			G					G	
TR1-300			G					G	
TR1-400			G					G	
TR1 other sizes								G	
TSD all sizes									
UBK200		G					G		
UBK300		G					G		
UBK400	G						G		
UBK other sizes	G						G		
UF1-200		G					G		
UF1-300	G						G		
UF1-400	G						G		
UF1 other sizes	G						G		
UF2-200		G					G		
UF2-300	G				G		G		
UF2-400	G			G	G		G		
UF2 other sizes	G						G		
UFC200		G					G		
UFC300		G					G		
UFC400	G						G		
UV1/UVF150	G						G		
UV1/UVF200		G				G	G		
UV1/UVF300		G				G	G		
UV1/UVF400	G					G	G		
UV2-200	G					G	G		
UV2-400	G	G	Х	Х	Х	G	G	Х	Х

NOTE: Banding coils and sleeves must be used in conjunction with a suitable hose clamp. Refer to the individual accessory pages in our Kuriyama-Couplings<sup>TM</sup> Catalog for detailed information on size availability.

CAUTION NOTE: This chart is provided only as a guideline for selection of hose accessories. Actual results will vary due to manufacturing tolerances.

## **Tigerflex™ Accessories Compatability Chart**



G = Suggested -- = Not Suggested

	Banding Coils			<u>Ba</u>	Banding Sleeves			Clamps	
Series	BCCF	BCWF	BCRT	SLV-VLT	SLV-DRP	SLV-VAP	SDBC	SDBC-R	Cuff A2150L1
UV1/UVF/UVE other sizes	G						G		
UV2-300	G						G		
UV2 other sizes	G						G		
UV3-300	G	G				G	G		
UV3-400	G						G		
UV3 other sizes	G						G		
UVPE all sizes							G		
VOLT200	G					G	G		
VOLT300	G	G				G	G		
VOLT400	G			G	G		G		
VOLT other sizes	G				<u></u>		G		
VLT-SD300	G				G		G		
VLT-SD400	G			G	G	 	G		
VLT-SD other sizes	G						G		
W200		G					G		 
W300				_			<u> </u>		
		G					G		
W400	G			G	G		G		
W other sizes	G						G		
WBS200		G					G		
WBS300		G					G		
WBS400	G						G		
WBS other sizes	G						G		
WE200		G					G		
WE300		G			G		G		
WE400	G						G		
WE other sizes	G						G		
WG200		G					G		
WG300		G					G		
WG400	G			G	G		G		
WG other sizes	G						G		
WH200		G					G		
WOR150	G						G		
WOR200		G				G	G		
WOR300	G	G			G		G		
WOR400	G			G	G		G		
WST/WSTF300	G	G			G		G		
WST/WSTF400	G	G		G	G		G		
WST/WSTF other sizes	G						G		
WT200		G					G		
WT300	G	G					G		
WT400	G			G	G		G		
WT other sizes	G						G		

NOTE: Banding coils and sleeves must be used in conjunction with a suitable hose clamp.

Refer to the individual accessory pages in our Kuriyama-Couplings<sup>TM</sup> Catalog for detailed information on size availability.

CAUTION NOTE: This chart is provided only as a guideline for selection of hose accessories. Actual results will vary due to manufacturing tolerances.

## **Quality Assurance**



### ISO 9001 Registration

Tigerflex<sup>™</sup> hoses are manufactured with ISO 9001 registered quality management systems.

The ISO 9001 family of standards represents an international consensus on good manufacturing practices with the aim of ensuring that the organization consistently delivers the product or services that meet the customer's quality requirements.

ISO 9001 is a quality assurance model against which a plant's quality system can be independently audited.

## **Compliance Footnotes for Tigerflex™ Catalog Products**

- 3A Material approved by 3-A Sanitary Standards, Inc. for multi-use plastic materials, number: 20-25, as product contact surfaces in equipment for production, processing and handling of milk and milk products.
- BSE/TSE The majority of the raw materials used in our formulations are not manufactured (02)or derived from materials of animal origin. Nor do our products come into contact with materials of animal origin during processing. Our suppliers of raw materials have assured us their compounds exceed the relevant European Guidance on minimizing the Risk of Transmitting Animal Spongiform Encephalophy Agents Via Human and Veterinary Medical Products.
- (03)FDA - Material conforms to CFR title 21, parts 170-199.
- (04)FDA - Material conforms to CFR title 21, parts 177.1680 and 177.2600.
- FDA Material conforms to CFR title 21, parts 177.2600 and 175.105. (05)
- (06)FDA - Material conforms to CFR title 21, parts 177.2800 (5)(i), 21 CFR 170.39.
- MSHA Hose approved by the United States Department of Labor's Mine Safety and Health (07)Administration as having met Part 18, Title 30 CFR, and the Interim Fire Criteria for Acceptance of Products Taken into Underground Mines as water transfer hose.
- (80)MSHA – Hose approved by the United States Department of Labor's Mine Safety and Health Administration as having met the Interim Fire Criteria Acceptance of Products Taken Into Underground Mines as a hydraulic hose/hose bundle protection sleeve. Not intended for protection of electrical cables, and not intended for the repair or conveying of damaged hydraulic hoses.
- (09)NSF – Hose liner material approved under NSF 51 and 61 for use in potable water applications.
- (10)Phthalate Free – Manufactured from all phthalate free materials.
- RoHS The product complies with the requirements of the EU directive 2002/95/EC which is (11)on the restriction of the use of certain hazardous substances in electrical and electronic equipment.
- (12)USDA - Hose approved by the US Department of Agriculture for use in federally inspected meat and poultry plants.

## **Flexibility**



The terms Flexibility and Minimum Bend Radius are often used interchangeably. However, while closely related, their meanings are different.

Minimum Bend Radius is generally defined as the smallest radius to which a hose can be bent without damage. Tigerflex<sup>TM</sup> defines damage as a 5% reduction of the hose OD at the bend point (before kinking/collapse). Other manufacturers may define damage as complete hose kinking/collapse.

Flexibility is defined as the amount of force required in order to bend the hose to a specified radius without kinking. In order to provide a better understanding of the flexibility of Tigerflex<sup>™</sup> hoses we've performed extensive force-to-bend testing. This data provides a clearer picture of the actual flexibility of our hoses in order to assist in your hose selection process.

Food Grade							
	Ford	Force to Bend (lbs/F) *					
Series	2" ID x 3 ft	3" ID x 5 ft	4" ID x 7 ft				
GTF/GTFE	0.3	0.8	3.5				
UVF	2.5	3.6	5.5				
WT	4.5	6.5	16.0				
WE	5.5	8.8	21.4				
2001	5.6	9.0	21.0				
PF	-	13.0	19.0				
WBS	5.5	13.1	22.0				
WSTF	-	14.0	22.0				
VOLT	7.8	15.0	22.0				
MILK-LT	10.0	15.0	-				
MILK	11.0	17.0	-				
FT	13.0	24.0	41.0				
2020	-	31.0	41.0				
VLT-SD	-	33.0	42.4				

Material Handling						
	Ford	e to Bend (lbs/	/F) *			
Series	2" ID x 3 ft	3" ID x 5 ft	4" ID x 7 ft			
UV2	3.4	5.5	7.0			
BARK	-	-	7.6			
MULCH-LT	-	-	8.0			
TR1	3.4	5.0	8.0			
GC-C	-	-	9.0			
UBK	6	8	11.5			
UV3	-	7.0	13.0			
UFC	4.8	8.0	12.2			
UF1	4.8	8.0	12.2			
UVPE	5.5	7.5	-			
AMPH	5.5	10.0	15.5			
UF2	5.5	10.1	17.2			
MULCH	-	-	18.2			

Ducting						
	Force to Bend (lbs/F) *					
Series	2" ID x 3 ft	3" ID x 5 ft	4" ID x 7 ft			
CG/CG-SL	0.5	1.2	2.1			
GT/GTG	0.5	1.5	2.8			
LK/LKC	-	1.8	3.0			
UV1/UVE	3.0	3.7	5.5			

Liquid Suction						
	Forc	e to Bend (Lbs.	/F) *			
Series	2" ID x 3 ft.	3" ID x 5 ft.	4" ID x 7 ft.			
WH/SH	2.8	2.5	3.5			
MH	2.8	-	-			
WOR	2.8	5.3	10.0			
W	4.0	9.5	7.3			
WG	4.5	10.0	15.0			
BW	7.8	12.3	19.5			
ORV	10.0	12.0	-			
TG/TY	12.0	11.2	22.0			
TRED/TBLU	12.0	11.2	22.0			
WST		14.0	21.0			
CF	14.5	14.0	28.5			
TSD	14.8	18.8	-			
H/J/K	12.1	24.0	34.0			
OV	19.0	29.0	-			
S	24.6	29.0	35.5			
F/G	26.0	31.0	47.0			

A lower force-to-bend value indicates a more flexible hose.

\*Values listed indicated pounds of force required to bend a straight length of hose to 180° at 68°F.

These recommendations are based on our laboratory test reports which are, to the best of our knowledge, complete and accurate. However, actual hose force-to-bend requirements can vary due to many factors such as hose age and manufacturing tolerances. Therefore, no guarantee is expressed or implied by our publication of this chart. If doubt exists, we advise that a sample of the hose in question be obtained and tested under actual conditions. These values are provided for reference only and are subject to change.

## **Care and Maintenance**



Hoses have a limited service life and users must be alert to signs of impending failure. Users of industrial hose should have safety and inspection procedures in place. Hose users should be trained how to properly inspect a hose for signs of impending failure. Hose should be routinely inspected for signs of damage.

Length of hose service life is affected by several factors including the type of material conveyed, pressure, vacuum, number and degree of bends, amount of flexing and exposure to environmental elements. Since we have no control over the way in which the hose is used, we do not warrant our hose for any particular service life.

Hoses and fittings should be routinely inspected for signs of damage, such as:

- Cuts, cracks, severe abrasions or holes in the hose tube, helical support or grounding wire
- Ovaling, kinking, bulging or any other deformation of the hose's normal shape
- Hardening or soft spots
- Flaking or chipping
- Misalignment or weakening of the coupling retention
- Fitting or clamp damage such as loose clamps, missing pins, worn threads excessive corrosion

If any of these signs of damage are observed, contact your hose supplier for replacement or repair.

### **Recommended Practices**

Hoses should only be used to convey materials compatible with hose construction. Refer to the Chemical Resistance and Application Guides in this catalog.

Hoses should not be used at levels that exceed their working pressure or vacuum ratings, and should not be subjected to severe pressure spikes or abrupt drops in pressure.

Hoses can sustain damage at high temperatures. Care should be exercised to not exceed the temperature limits of the hose. Hose should not be installed near sources of high heat.

Do not subject hose to abuse during service. Hose should not be thrown, dropped or subjected to severe impacts. Machinery should not be moved by pulling on the hose. Protect the hose from sharp edges and corners by using appropriate hose covers or sleeves.

If hose is used in a suspended position it should be supported in multiple points with use of proper hose slings in order to evenly distribute the hose weight.

Hose should not be used in applications where hose failure would result in contents exposure to open flame or other ignition sources.

When not in service hoses should be drained and stored properly.

## **Storage and Handling**















The following storage conditions and handling procedures can enhance and substantially extend the ultimate life of Tigerflex™ hose.

Upon receipt of Tigerflex™ product, skids should be broken down and product inspected for shipping damage. Skids are configured for shipping purposes only.

Hose should be stored indoors out of direct sunlight. Hose should be stored a minimum of ten feet from fluorescent light fixtures.

Hose should always be stored flat on smooth surfaces. Hose should not be stored on its side as this can cause the section of the hose resting on the ground to become deformed, or "egg shaped".

Hose coils should not be stacked more than six coils high. Larger diameter hoses, 4" and above, should be stacked fewer than six coils high. Please refer to the following chart for recommended maximum stacking height requirements by hose size:

Hose Size (ID)	3/4"	1"	1-1/4"	1-1/2"	2"	2-1/2"	3"	4"	5"	6"	8"+
Max Coil Stack Height	6	6	6	6	6	6	6	5	3	2	1

Exceeding these coil stacking requirements may cause the compression load factor on the bottom coil to exceed the hose's load limitations, causing the bottom coil to flatten out.

Hose should be pulled from inventory on a first-in, first-out (FIFO) basis.

During storage, hose should be kept in its original wrapping when possible, and kept free of dust and dirt.

Hose should not be exposed to water, oils, solvents, or corrosive liquids and fumes during storage. Hose should be protected from rodents and insects.

Rubber hoses should not be stored near electrical equipment. The motor in the equipment can generate ozone, which can attack and damage rubber hose.

Hose should not be subjected to extreme temperatures. Ideal hose storage temperature is between 50°F and 70°F, and ideally should not exceed 100°F. Be aware, when the air temperature is over 90°F outdoor ground surfaces such as asphalt, concrete and gravel can be in excess of 150°F. Such extreme heat conditions could reduce service life of thermoplastic products. Do not store hoses near heat sources such as heat vents, heaters or radiators. Hoses should not be exposed to dampness or high humidity during storage.

Hose should not be kinked or run over by any equipment. Do not drag the hose during storage & shipping. In the handling of larger ID hose, dollies should be used in transporting whenever possible. Slings or handling rigs, properly placed in multiple locations throughout the hose, should be used to support heavier hose. Hanging and supporting coils using forklift forks without protection may damages hose.

Kuriyama of America, Inc.

## The Effect of Temperature on Working Pressure & Vacuum Ratings

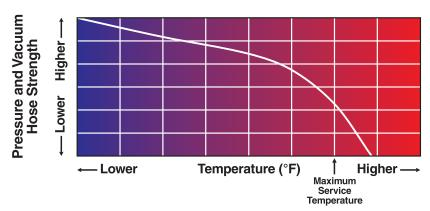


As a general rule, the working pressure and vacuum ratings for plastic reinforced hoses are based on room temperature conditions. The maximum allowable working pressure or vacuum/suction for a hose decreases as the temperature increases and the material becomes softer and more elastic. Excessive bending of a hose while in service can also

affect the allowable service application working pressure and vacuum.

Working pressure and vacuum ratings can be affected significantly by the type of fitting used, the method of attachment, and the temperature to which the hose assembly is exposed in service. The graph below demonstrates the overall trend.

Pressure and vacuum hose strength decreases as temperature increases



## **Working Pressure Ratings**

Working pressure and vacuum ratings are given in this catalog at 68°F and 104°F. Between 104°F and the maximum service temperature, it must be noted that a rapid decline in the pressure or vacuum rating of the hose may occur, and all factors relating to the hose, fittings and service conditions must be taken into consideration.

No warranty is expressed or implied, as applications and methods of fitting installation may vary widely. Before placing a hose in service, the user must determine the suitability of the product under the correct working conditions, and assumes all risk and liability in connection therewith.

📉 Kuriyama of America, Inc.

## **Chemical Resistance Guides**



Many new materials have been developed to handle the wide range of modern chemicals being used in industry today. Many of these materials are now being used in the construction of Tigerflex<sup>™</sup> hose.

The Chemical Resistance Guides which appears on the following pages have been prepared to assist the user in the selection of the correct hose for the application.

These recommendations are based on laboratory and test reports which are, to the best of our

knowledge, complete and accurate. However, the degree of chemical resistance of any given material depends upon many variables, including such factors as length of exposure, temperature, pressure, fluid velocity, and chemical concentration.

Therefore, no guarantee is expressed or implied by our publication of these Chemical Resistance Guides. If an element of doubt exists, we advise that a sample of the specific hose selected be obtained and tested under actual conditions.

Furthermore, listings in these Chemical Resistance Guides do not imply conformance to any U. S. Department of Agriculture (USDA), Food and Drug Administration (FDA) or any other federal, provincial or state laws which may be applicable when handling food products. For information on the conformance of any specific hose product with FDA, USDA, or 3-A Sanitary Standards, please refer to the notes accompanying the information and specifications for each hose featured in this catalog.

## **Warning**

The Chemical Resistance Guides shown on the following pages are intended for general guidance only. The information contained therein is based upon tests we believe to be reliable, but the accuracy or completeness thereof is not guaranteed. No warranty is expressed or implied, as specific application

parameters, such as temperature, pressure and chemical concentrations vary widely. Furthermore, use of these hoses for handling multiple chemical products, either singly or as a mixture, may introduce uncontrollable factors relating to chemical resistance.

Before using any hose, the user is responsible for determining the suitability of the hose for the intended application. Therefore, the user assumes all risk and responsibility for determining the suitability of any hose for handling any chemical or chemicals.

## Chemical Resistance Guides PlastiXs®



Many new materials have been developed to handle the wide range of modern chemicals being used in industry today. Many of these materials are now being used in the construction of Tigerflex<sup>™</sup> hose.

The Chemical Resistance Guides which appears on the following pages have been prepared to assist the user in the selection of the correct hose for the application.

These recommendations are based on laboratory and test reports which are, to the best of our

knowledge, complete and accurate. However, the degree of chemical resistance of any given material depends upon many variables, including such factors as length of exposure, temperature, pressure, fluid velocity, and chemical concentration.

Therefore, no guarantee is expressed or implied by our publication of these Chemical Resistance Guides. If an element of doubt exists, we advise that a sample of the specific hose selected be obtained and tested under actual conditions.

Furthermore, listings in these Chemical Resistance Guides do not imply conformance to any U. S. Department of Agriculture (USDA), Food and Drug Administration (FDA) or any other federal, provincial or state laws which may be applicable when handling food products. For information on the conformance of any specific hose product with FDA, USDA, or 3-A Sanitary Standards, please refer to the notes accompanying the information and specifications for each hose featured in this catalog.

## **Warning**

The Chemical Resistance Guides shown on the following pages are intended for general guidance only. The information contained therein is based upon tests we believe to be reliable, but the accuracy or completeness thereof is not guaranteed. No warranty is expressed or implied, as specific application

parameters, such as temperature, pressure and chemical concentrations vary widely. Furthermore, use of these hoses for handling multiple chemical products, either singly or as a mixture, may introduce uncontrollable factors relating to chemical resistance.

Before using any hose, the user is responsible for determining the suitability of the hose for the intended application. Therefore, the user assumes all risk and responsibility for determining the suitability of any hose for handling any chemical or chemicals.



Key: E — Excellent

G - Good

L - Limited

U - Unsatisfactory

	– Excell	CIIL	G — (	300u	
	Hose Materials of Construction and Temperatures				
Material Handled	lled PVC			oplastic ethane	
	68°F	104°F	68°F	104°F	
Acetaldehyde	U	U	U	U	
Acetaldehyde 40 Pct. Acetate Solvents-Crude		U		U	
Acetate Solvents-Orde	ľ	U	Ĺ	Ü	
Acetic Acid 0-10 Pct.	G	Ĺ	U	Ü	
Acetic Acid 10-20 Pct.	G	L	U	U	
Acetic Acid 20-30 Pct Acetic Acid 30-60 Pct.	G G	L L	U U	U U	
Acetic Acid 80 Pct.	L	Ĺ	Ü	Ü	
Acetic Acid Vapors	G	G	U	U	
Acetic Acid-Glacial	L	U	U	U	
Acetic Anhydride Acetone	U	U U	U L	U U	
Acetylene	Ē	Ē	Ē	Ĕ	
Acrylonitrile	E	G	-	-	
Adipic Acid	G	L	U	U	
Alcohol (See Type) Allyl Alcohol 96 Pct.	U	U	U	U U	
Allyl Chloride	L	L	Ü	Ü	
Alum	E	E	E	E	
Aluminum Acetate	G	L	_	_	
Aluminum Chloride Aluminum Fluoride	E E	E E	L E	L E	
Aluminum Hydroxide	Ē	Ĺ	G	Ĺ	
Aluminum Nitrate	Ē	E	Ē	E	
Aluminum Oxalate	_	_	_	_	
Aluminum Oxychloride Aluminum Sulfate	E E	E E		 E	
Ammonia – Aqueous	[	Ü	Ĺ	Ū	
Ammonia – Dry Gas	L	Ü	Ĺ	Ü	
Ammonia-Liquid	Ū	U	L	U	
Ammoniated Latex Ammonium Bicarbonate	E	L			
Ammonium Carbonate	Е	Е	Е	Е	
Ammonium Chloride	Е	Е	G	L	
Ammonium Fluoride 25 Pct.	U	U	L	U	
Ammonium Hydrosulphide Ammonium Hydroxide 28 Pct.	G	G	L	U	
Ammonium Metaphosphate	Ē	Ë	G	G	
Ammonium Nitrate	E	Е	G	G	
Ammonium Persulfate	E	E	G	G	
Ammonium Phosphate (Ammoniacal)	_	_	_	_	
Ammonium Phosphate-Neutral	Е	Е	G	G	
Ammonium Sulfate	Е	Е	Е	Е	
Ammonium Sulfide	E E	E E	E	E	
Ammonium Thiocyanate Amyl Acetate	U	U	G U	G U	
Amyl Alcohol	L	Ü	Ü	Ü	
Amyl Chloride	U	U	_	_	
Aniline	L	U	U	U	
Aniline Chlorohydrate Aniline Hydrochloride	U U	U U	U U	U U	
Aniline Sulphate	_	_	_	_	
Animal Oils	Е	G	_	_	
Anthraquinone	E	E	_		
Anthraqunonesulfonic Acid Antimony Pentaculcride	E	E	U —	U —	
Antimony Trichloride	E	Е	Е	Е	
Apple (Sauce or Juice)	Е	Е	_	_	
Aqua Regia Aromatic Hydrocarbons	L	U	U	U —	
Arsenic Acid 80 Pct.	U E	U G	U	U	
Arylsulfonic Acid	Ĺ	Ü	Ü	Ü	
Asphalt	U	U	Е	Е	
ASTM Fuel #1 Oil	G	L	E E	E E	
ASTM Fuel #3 Oil ASTM Fuel A	L G	L	E	E	
ASTM Fuel B	Ü	Ū	G	Ĺ	
ASTM Fuel C	U	U	G	L	
Baby Food	E	E	_	_	
Barium Carbonate Barium Chloride	E E	E E	E E	E E	
Barium Hydroxide	Ē	E	G	Ĺ	
Barium Sulfate	E	Е	Е	Е	
Barium Sulfide	E	E	Е	E	

	Hose Materials of Construction and Temperatures			
Material Handled	Pi	vc		oplastic ethane
	68°F	104°F	68°F	104°F
Barley Beer Beet-Sugar Liquor Benzaldehyde Benzene Benzene-Sulfonic Acid 10 Pct.	т с с п п п	п с с п п с		_ _ _ _ U
Benzoic Acid Benzol Benzyl Alcohol Berries Bismuth Carbonate Black Liquor (Paper industry) Bleach-12.5 Pct. Active CL	G U   E E E G	L U E E E	U  E 	U U — E —
Borax Bordeaux Mixture Boric Acid Boron Trifluoride Brine Bromic Acid Bromine-Liquid Bromine-Water Brussel Sprouts Butadiene		G E E E L U U E U	E	E U E U U U
Butane Butanediol Butanol-Primary Butanol-Secondary Butter Buttyl Acetate Butyl Alcohol	E   U U G U E	E	E L L L	E U U U U
Butyl Cellosolve Butyl Phenol Butylene Butynedial (Erythritol) Butyraldehyde Butyric Acid 20 Pct.	D T E D   T r	0 0 0 0 0 0 0 0 0 0 0 0 0 0 0 0 0 0 0	_ E U _ L	
Calcium Bisulfite Calcium Carbonate Calcium Chlorate Calcium Chloride Calcium Hydroxide Calcium Hypochlorite Calcium Hyrate Calcium Phosphate		E E E E E	E E G L G U E —	E L U L U
Calcium Sulfate Camphor Oil Cane Sugar Liquors Carbon Bisulfide Carbon Dioxide (Aqueous Solution)	E   E U E	E — U E	E — — E	E — — — E
Carbon Dioxide Gas (Wet) Carbon Disulphide Carbon Monoxide Carbon Tetrachloride Carbonic Acid Carrots	E U E U E	E U E U E	E E L U	E — E U U
Casein Castor Oil Catsup Caustic Potash Caustic Soda	E E E L	G E G E L	E E — L L	E E U U
Cellosolve Cheese Cherries Chloracetic Acid Chloral Hydrate Chloric Acid 20 Pct. Chlorinated Hydrocarbons		U G E U E E	G   U G U	_ _ _ _ _
Chlorine Gas (Dry) Chlorine Gas (Moist) Chlorine Water 2 Pct. Chlorine Water Saturated Chlorobenzene Chloroform	9 E L L   U D	E U U U U	U U U	U U U U
Chlorsulfonic Acid Chocolate Chrome Alum	L G E	U L E	U — E	U — E

Because we continually examine ways to improve our products, we reserve the right to alter specifications or discontinue products without prior notice.



L — Limited

Key: E -	- Excell	ent	G — (	Good
		Naterials of	of Construc eratures	ction
Material Handled	P	vc		oplastic ethane
	68°F	104°F	68°F	104°F
Chromic Acid 10 Pct. Chromic Acid 25 Pct. Chromic Acid 30 Pct. Chromic Acid 40 Pct. Chromic Acid 50 Pct. Chromic Acid Plating Solution	G G L L	L U U U	U U U U	U U U U
Cider Citric Acid Coal Tar Coconut Oil Cola Drinks Copper Chloride Copper Cyanide Copper Fluoride 2 Pct. Copper Nitrate Copper Sulfate Core Oils Corn Oils Cottonseed Oil Creosote Cresylic Acid 50 Pct. Crude Oil-Sour		E U U E G G E G L U U U E	U U E   E E E E   E   L U E	U U E E E E U U E
Crude Oil-Sweet Cyclohexane Cyclohexanol Cyclohexanone Demineralized Water Detergents, Synthetic Developers, Photographic Dextrin Dextrose Di-acetone Alcohol Di-isodecyl Phthalate Diazo Salts Dibutyl Phthalate	E L U U E E E E   U E U	E U U U E G E E G — U E U	E U G — — — — — — — — — — — — — — — — — —	E U U U U
Dichlorobenzene Diesel Oils Diethyl Ether Diethyl Ether Diethylene Glycol Diglycolic Acid Dimethylamine Dioctyl Phthalate	U L E E U	U U E G U U	— — — — — —	— — — — — U
Diotylphthalate Disodium Phosphate Distilled Water Eggs (yolks or white) Emulsifiers Emulsions, Photographic Ethers Ethyl Acetate Ethyl Acrylate	U E E E U U	U E E E U U	G E G — G L	L E U — L U
Ethyl Alcohol Ethyl Alcohol 0-50 Pct. Ethyl Alcohol 50-98 Pct. Ethyl Butyrate Ethyl Chloride Ethyl Ether Ethyl Formate Ethylen Bromide	G G L U U E	L U U U	G L U G	
Ethylene Dichloride Ethylene Glycol Ethylene Oxide Fatty Acids Ferric Chloride Ferric Nitrate Ferric Sulfate	U E E E	U E U G E E	U U G U G E E	U L U L E E
Ferrous Ammonium Citrate Ferrous Chloride Ferrous Sulfate Figs Fish Solubles Fixing Solution Photographic Flour Fluorine Gas-Dry	E E E E E U	E E E G U	E E — E — U	E E G 

PVC   Poly		Hose Materials of Construction and Temperatures				
Fluorine Gas-Wet	Material Handled	P	vc			
Fluorosilicic Acid   E		68°F	104°F	68°F	104°F	
Fluoresilicic Acid 40 Pct.						
Fluorosilicic Acid Concentrate		_	_			
Food Products, such as Milk, Buttermilk,   Molasses, Salad Oils, Fruit   E	Fluorosilicic Acid 40 Pct.	–	_	_	_	
Molasses, Salad Oils, Fruit		-	_	_	_	
Fortic Acid		F	F	_	_	
Formic Acid 10 Pct.				U	U	
Formic Acid 100 Pet. Formic Acid 28 Pet. Formic Acid 3 Pet. Formic Acid 3 Pet. Formic Acid 3 Pet. Formic Acid 50 Pet. Formic Acid 50 Pet. Formic Acid 50 Pet. Formic Acid 50 Pet. Formic Acid 50 Pet. Formic Acid 50 Pet. Frustose Fire 6 E E E E E E E Full 10 U U U U U U U U U U U U U U U U U U				<del></del>	<del>_</del>	
Formic Acid 3 Pct.						
Formic Acid 50 Pct.   L				_	_	
Fren-12 Frent-12 Fructose Fruit Pulps and Julices Gas - Natural (Wet) Fur Bury Advantage Gas-Natural (Wet) Fur Bury All Company Fur Bury All		1				
Fructoses Fruit Pulps and Juices Field Oil Furfural Furfuryl Alcohol Gallic Acid Gas-Coke Oven Gas-Casche Oven Gas-Manufactured U U U U Gas-Manufactured U U U Gas-Manufactured U U U Gas-Manufactured U Gas-Manufactured U Gas-Manufactured U Gas-Manufactured U Gas-Manufactured U Gas-Manufactured U Gas-Manufactured U Gas-Manufactured U Gas-Manufactured U U U ———————————————————————————————						
Fruit Pulps and Juices Fuel Oil Furfuryl Alcohol Furfuryl Alcohol E Furfural Gas-Coke Oven Gas-Coke Oven Gas-Sahural (Wet) Gas-Natural (Ivry) E Gas-Natural (Wet) Gas-Shatural (Wet) Gas-Soline Gasoline U U U Gasoline - Sour Gasoline - Sour Casoline Gasoline - Sour L Gasoline - Ga						
Furfural						
Furfuryl Alcohol			_	_	- 1	
Gallic Ácid			_	U —	U —	
Gas-Coke Oven				_		
Gas-Natural (Dry)	Gas-Coke Oven	G	G	G	G	
Sas-Natural (Wet)				_	_	
Gasoline						
Casoline - Sour						
Selatine		1				
Singer Ale   Sin						
Ginger Ale				<u> </u>		
Slycerine (Glycerol)		_		_	_	
Slycol						
Glycolic Acid 30 Pct.						
Grade Sugar         — <t< td=""><td></td><td></td><td></td><td></td><td></td></t<>						
Grapefruit Juice         E         E         —         —           Grease         E         L         —         —           Green Liquor (Paper industry)         E         E         —         —           Heptachlor         E         L         —         —           Hexandecanol         —         —         —         —           Hexanol, Tertiary         L         U         —         —           Honey         E         E         E         —         —           Hydrochloric Acid 10 Pct.         E         E         E         U	Grade Sugar	_	_	_	_	
Grease         E         L         —         —           Green Liquor (Paper industry)         E         E         —				_	_	
Green Liquor (Paper industry)					_	
Heyatane				_	_	
Hexane		1			_	
Hexanol, Tertiary		L	U			
Honey		L	U	_	_	
Hydrochloric Acid 10 Pct.					_	
Hydrochloric Acid 48 Pct.		_			_	
Hydrocyanic Acid 10 Pct.					-	
Hydrofluoric Acid 4 Pct.	Hydrocyanic Acid 10 Pct.	_	_	_	_	
Hydrofluoric Acid 48 Pct.   G						
Hydrofluoric Acid 60 Pct.						
Hydrofluoroboric Acid						
Hydrogen	Hydrofluoroboric Acid			_	_	
Hydrogen Bromide (Dry)						
Hydrogen Chloride (Dry) (Liquid)		_	<u>u</u>		<u> </u>	
Hydrogen Peroxide 3 -12 Pct.		_	_	Е	Е	
Hydrogen Peroxide 30 Pct.				U	U	
Hydrogen Peroxide 50 Pct.				- G	_	
Hydrogen Peroxide 90 Pct.						
Hydrogen Sulfide - Aqueous Solution	Hydrogen Peroxide 90 Pct.	U	U	U		
Hydrogen Sulfide – Dry         E         E         —         —           Hydrombromic Acid 20 Pct.         E         E         G         U         U           Hydroqujanione         E         E         E         E         E           Hydroxylamine Sulfate         E         E         E         —         —         —           Hypochlorous Acid         E         E         E         L         U         U           Inks         —         —         —         —         —         —           Iodine (In Alcohol)         U         U         U         U         U         U           Iso-octane         G         L         —         —         —         —           Isopropyl Acetate         U         U         U         U         —         —	Hydrogen Phosphide			_	_	
Hydrombromic Acid 20 Pct.	nyurogen Sumae – Aqueous Solution Hydrogen Sulfide – Dry					
Hydroquinone         E         E         E         E           Hydroxylamine Sulfate         E         E         E         —         —           Hypochlorous Acid         E         E         L         U         U           Inks         —         —         —         —         —           Iodine (In Alcohol)         U         U         U         U         U         U           Iso-octane         G         L         —         —         —           Isopropyl Acetate         U         U         U         —         —	Hydrombromic Acid 20 Pct.			U	U	
Hypochlorous Acid	Hydroquinone				E	
Inks						
Iodine (In Alcohol)         U         U         U         U           Iso-octane         G         L         —         —           Isopropyl Acetate         U         U         U         —				_	<del>-</del>	
Isopropyl Acetate U U U — —	lodine (In Alcohol)			U	U	
				_	_	
ISONTONYI AICONOL I - G I - I	Isopropyl Acetate Isopropyl Alcohol	U E	U G			
Jelly E E — —				_	_	



Key: E — Excellent

G-Good

L - Limited

U - Unsatisfactory

	/: E — EXC	eneni	<u> </u>	– Good		
	Hos	Hose Materials of Construction and Temperatures				
Material Handled		PVC	Thermopla Polyureth			
	68°I	104	°F 68°	°F 104°	F	
Jet Fuels JP 3,4,5	U	U	G E			
Kerosene Ketones	U	U	-			
Kraft Liquor (Paper industry)	E	E	-	-   -		
Lacquer Thinners Lactic Acid 28 Pct.	L	U E	G			
Lard (marginal)	G	L	_			
Lard Oil	E	G	E			
Lauric Acid Lauryl Chloride	E E	E E	L			
Lauryl Sulfate	Ē	E	_	-   "		
Lead Acetate	E	E	E	E		
Lead Arsenate Lead Nitrate			_	:   _		
Lead Tetra-ethyl	_	_	-   -	-   _		
Lemon Juice	E	G	-	-   -		
Lime Sulfur Linoleic Acid	E E	E E	_	-		
Linseed Oil	E	E	E			
Liquors (Chemical)	E	G		-   -		
Lubricating Oils Magnesium Carbonate	U E	U	E E			
Magnesium Chloride	E	E	G	L		
Magnesium Hydroxide	E E	E E	G E			
Magnesium Nitrate Magnesium Sulfate	[	E				
Maleic Acid 25 Pct. Aqueous	E	E	L			
Maleic Acid 50 Pct. Maleic Acid Concentrated	-	-	-	-   -		
Malic Acid	E	E	L	U		
Manganese Suphate		-	_	-   -		
Mayonnaise Mercuric Chloride	E G	E G	G			
Mercuric Cyanide	G	G	-			
Mercurous Nitrate	G	G	G	G		
Mercury Metallic Soaps	G —	G —				
Methyl Acetate	U	U	-	-   -		
Methyl Alcohol Methyl Bromide	L	U	L	U		
Methyl Chloride	Ü	Ü	U	U		
Methyl Ethyl Ketone	U	U	L			
Methyl Isobutyl Ketone Methyl Sulfate	U E	U G	E			
Methyl Sulfuric Acid	Ē	Ĕ	Ū			
Methylated Spirit	_ U	-	-	·		
Methylene Chloride Milk	E E	U E	U	. U		
Mineral Oils	E	G	E			
Mineral Spirits Molasses	l –	l –	l E			
Monochlorobenzene	U	U	-	-   -		
Naphtha Naphthalana	U	U	E	E		
Napthalene Nickel Acetate	L	U	E	E		
Nickel Chloride	E	E	E	E		
Nickel Nitrate Nickel Sulphate	E E	E E	E E			
Nicotine	E	E	E			
Nicotine Acid	E	G	L	U		
Nitric Acid (Anhydrous) Nitric Acid 10 Pct.	U E	U G	U			
Nitric Acid 25 Pct.	G	L	U	U		
Nitric Acid 35 Pct.	G	L.	U			
Nitric Acid 40 Pct. Nitric Acid 50 Pct.	G	L	U	. U		
Nitric Acid 60 Pct.	G	U	U			
Nitric Acid 68 Pct. Nitric Acid 70 Pct.	L U	U	U	U		
Nitrobenzene	U	U	U			
Nitrous Oxide	E	E	Ē			
Oats Octyl Alcohol	E	U	_			
Oils and Fats	E	G	E	E		
Oils, Petroleum	E	G	E	E		
Oleic Acid	G	L	U	U		

	Hose Materials of Construction and Temperatures				
Material Handled	P	VC		oplastic ethane	
	68°F	104°F	68°F	104°F	
Oleum	U	U	U	U	
Olives Orange Juice	E E	E E	_	_	
Oxalic Acid	E	Е	U	U	
Oxygen Ozone	E L	E U	E	E	
Palmitic Acid 10 Pct.	E	G	U	U	
Palmitic Acid 70 Pct. Paraffin	L E	U G	U	U	
Peaches	E	E E		_	
Peanut Butter	E	G	_	_	
Peas Pentachlorophenol in Oil	E G	E L	_	_	
Pentane	G	U	_	_	
Peracetic Acid 40 Pct. Perchloric Acid 10 Pct.	U G	U L	U U	U U	
Perchloric Acid 70 Pct.	L	Ū	Ü	Ü	
Perchlorethylene	U	U		_	
Petrol Petroleum Ether	U L	U L	_	_	
Phenol	U	U	U	U	
Phenylhydrazine Phenylhydrazine Hydrochloride	U L	U U			
Phosgene (Gas)	Е	G	_	_ _ _	
Phosgene (Liquid) Phosphoric Acid — 0-25 Pct.	U E	U E	U	U	
Phosphoric Acid — 0-25 Pct. Phosphoric Acid — 25-50 Pct.	Ē	E	U	U	
Phosphoric Acid — 50-90 Pct.	E	E	U	U	
Phosphorus (Yellow) Phosphorus Pentoxide	G U	L U	_	_	
Phosphorus Trichloride	U	U	_	_	
Photographic Chemicals Photographic Developers	E	E	E	G	
Photographic Emulsions		_		_	
Photographic Fixers	U	U	— U	U	
Picric Acid Pineapple Juice	E	E	—	— U	
Pitch	G	L	_	_	
Plating Solutions Brass	E E	E	E	E	
Cadmium	E	Е	E	E	
Chromium Copper	G E	G E	G E	G E	
Gold	Е	Е	Е	Е	
Judium Lead	E E	E E	E E	E E	
Nickel	Е	Ē	Ē	Ē	
Rhodium Silver	E E	E E	E E	E E	
Tin	Ē	E	E	E	
Zinc	E	G	E	E	
Potassium Acid Sulfate Potassium Antimonate	E E	E E	E E	E E	
Potassium Bicarbonate	Е	Е	Е	E	
Potassium Bichromate Potassium Bisulfite	E E	E E	E E	E E	
Potassium Bisulphate	_	_	_	_	
Potassium Borate 1 Pct. Potassium Bromate 10 Pct.	E E	E E	E E	E E	
Potassium Bromide	Е	Е	Е	Е	
Potassium Carbonate Potassium Chlorate	E E	E E	E G	E G	
Potassium Chloride	E	Е	Е	G	
Potassium Chromate 40 Pct.	E E	E E	G	G	
Potassium Cuprocyanide Potassium Cyanide	E	E	E	E	
Potassium Dichromate 40 Pct.	Е	Е	G	G	
Potassium Ferricyanide Potassium Fluoride	E E	E E	E E	E G	
Potassium Hydroxide 10 Pct.	Е	Е	L	U	
Potassium Hydroxide 20 Pct. Potassium Hydroxide 35 Pct.	E E	E E	U U	U U	
Potassium Hydroxide 35 Pct. Potassium Hydroxide Conc.	_	_	_	_	
Potassium Hypochlorite	G	L	U	U	
Potassium Nitrate Potassium Perborate	E E	E E	E E	E E	
		_			

Because we continually examine ways to improve our products, we reserve the right to alter specifications or discontinue products without prior notice.



Key: E - Excellent

L - Limited

Key: E -	- Excelle	ent	G - C	Good
		Naterials o and Temp	of Construc eratures	ction
Material Handled	P	vc		oplastic ethane
	68°F	104°F	68°F	104°F
Potassium Perchlorite	E G	E G	G G	L L
Potassium Permanganate 10 Pct. Potassium Persulfate	E	E	E	E
Potassium Phosphate Potassium Sulfate	— Е	— Е	— Е	— Е
Potassium Sulfide	Е	Е	Е	Е
Potassium Thiosulfate Potatoes	E E	E E	E —	E —
Propane	Е	Е	Е	E
Propargyl Alcohol Propyl Alcohol	E E	E L	G	L
Propylene Dichloride Propylene Glycol	U U	U	U U	U U
Prune Juice	E	E	_	_
Raisins Ritchfield "A" Weed Killer	E E	E L	_	
Salicylic Acid	_	_	_	<del></del>
Salt Water Selenic Acid	E E	E G	G U	U U
Shortening Silicic Acid	G E	L E		U
Silicic Acid Silicone Fluids			<del>-</del>	<del>-</del>
Silver Cyanide Silver Nitrate	E E	E E	E E	E E
Silver Plating Solutions	Е	G	E	E
Soap Solution Soda	E E	E E	G —	U —
Sodium Acetate	Е	Е	E	E
Sodium Acid Sulfate Sodium Aluminate	E —	E —	E —	E
Sodium Antimonate	E	E	E	E
Sodium Arsenite Sodium Benzoate	E E	E G	E E	E E
Sodium Bicarbonate Sodium Bisulfate	E E	E E	E E	E E
Sodium Bisulfite	Е	Е	Е	Е
Sodium Bromide Sodium Carbonate (Soda Ash)	E E	E E	E E	G E
Sodium Chlorate	G	L	G	G
Sodium Chloride Sodium Cyanide	E E	E E	E E	G E
Sodium Dichromate Sodium Ferricyanide	E E	G E	E E	G E
Sodium Ferrocyanide Sodium Ferrocyanide	Е	Е	Е	Е
Sodium Fluoride Sodium Hydroxide 10 Pct.	E L	E L	E L	G U
Sodium Hydroxide 35 Pct.	U	U	Ū	Ü
Sodium Hydroxide 50 Pct. Sodium Hydroxide Saturated	U E	U E	U	U
Sodium Hypochlorite	E	E	Ü	Ü
Sodium Nitrate Sodium Nitrite	E E	E E	E E	E E
Sodium Phosphate-Acid Sodium Silicate	G E	G E	U E	U E
Sodium Sulfate	Е	Е	Е	Е
Sodium Sulfide Sodium Sulfite	E E	E E	E E	E E
Sodium Thisulfate (Hypo)	Е	E	Е	G
Soya Beans Soya Oil	E E	U G	_	
Soybean Oil Spinach	E E	E E		
Squash	Е	Е	<del>-</del>	<del>-</del>
Stannic Chloride Stannous Chloride	E E	E G	E E	G G
Starch	_	_		U U
Stearic Acid Stoddard Solvent	E L	G U	L G	G G
Styrene Sucrose	U	U	_	_
Sugar (All Forms)	E	E	_	
Sulfur Sulfuric Acid 0-10 Pct.	G E	G G		U
Sulfuric Acid 10-40 Pct.	E	G	U	Ü
Sulfuric Acid 50-60 Pct. Sulfuric Acid 70 Pct.	E E	G G	U U	U U

## **EPDM Chemical Resistance Guide**



Key: G — Good

L — Limited

Material Handled	68°F	104°F
Acetic Acid	G	G
Acetone	G	G
Aluminum Acetate	G	G
Aluminum Chloride	G	G
Aluminum Hydroxide	G	G
Aluminum Sulfate	G	G
Ammonia (Gas)	G	G
Ammonia (Liquid)	G	G
Ammonium Acetate (Conc.)	G	G
Ammonium Chloride	G	G
Ammonium Hydroxide	G	G
Ammonium Nitrate	G	G
Aniline	L	L
Aniline Sulfate	U	U
Barium Chloride	G	G
Barium Hydroxide	G	G
Beer	G	G
Benzen Alcohol	L	L
Benzene	U	U
Bromine	U	U
Butyl Alcohol	L	L
Calcium Carbonate	G	G
Calcium Chloride (Conc.)	G	G
Calcium Hyprocholite (Conc.)L	L	
Carbon Monoxide	G	G
Carbon Tetrachloride	L	L
Carbonic Acid	G	G
Carbonic Acid Gas	G	G
Cetyl Alcohol	L	L
Chlorine - 10% Gas	L	L
- 100% Gas	L	L
(Solution)	L	L
Chloroform	U	U
Chromate (Plating Solution)	L	L
Citric Acid	G	G
Copper Chloride	G	G
Copper Nitrate	G	G
Copper Sulfate	G	G
Creosote Oil	U	U

Material Handled	68°F	104°F
Development Sol.	L	L
Dextrin	G	G
Dichlorethylene	U	U
Dichloro Benzene	U	U
Diethyl Ether	G	G
Emulsifier	G	G
Ether	G	G
Ethyl Acetate	L	L
Ethyl Alcohol - 6%	G	G
- 100%	G	G
_Ethylene Chloride	L	L
Ethylene Glycol	G	G
Fluorine	U	U
Glycerol	G	G
Grape Sugar	G	G
Hormamide- 40%	G	G
Hydrochloric Acid - 10%	G	L
- 20%	G	L
Concentrate	G	<u>L</u>
Hydrogen	G	G
Hydrogen Chloride (Anhydrous)	G	L
Hydrogen Peroxide - 3%	U	U
- 30%	U	U
(Above 80%)	U	U
Hydrogen Sulfide	G	G
lodine	U	U
Iron Chloride	G	G
Iron Sulfate	G	G
Isopropyl Alcohol	G	G
Magnesium Carbonate	G	G
_Magnesium Chloride	G	G
Magnesium Hydroxide	G	G
Magnesium Sulfate	G	G
Methanol - 20%	G	G
Methyl Alcohol- 6%	G	G
- 100%	G	G
Methyl Ethel Ketone	G	G
Methylene Chloride	L	L
Mineral Oil	U	U

Material Handled	68°F	104°
Monochloro Benzene	U	U
Nitric Acid - 5%	L	L
- 50%	L	L
- 70%	U	U
- 95%	U	U
Oleic Acid	L	L
Ozone	G	G
Parraffin	U	U
Perchlorethylene	U	U
Phenol	L	L
Phosphoric Acid - 30%	G	G
Photosensitive Emulsion	G	G
Potassium Bichromate	U	U
Potassium Bromide	G	G
Potassium Chloride	G	G
Potassium Cyanide	G	G
Potassium Fluoride	G	G
Potassium Hydroxide - 10%	G	G
(Conc.)	G	G
Potassium Permanganate	U	U
Potassium Phosphate	G	G
Propylene Glycol	G	G
Sake (Alcohol)	G	G
Salt Water	G	G
Sauce	G	G
Sodium Bicarbonate	G	G
Sodium Chloride	G	G
Sodium Hydroxide - 10%	G	G
(Conc.)	G	G
Sodium Hypoclorite - 15%	G	G
Soy Sauce	G	G
Stearic acid	L	L
Sulfur Dioxide	U	U
Sulfuric Acid	L	L
Sulfurous Acid - 30%	L	L
Tetrahydrofuron	L	L
Toluene	U	U
Transformer Oil	U	U
Water	G	G
Zinc Chloride	G	G

## **SBR Chemical Resistance Guide**



Key: G — Good

L — Limited

Material Handled	68°F
1,1-dichloroethylene	U
1,2-dichloroethane	U
Acetic Acid (10%)	L
Acetone	L
Aluminum Acetate	L
Aluminum Chloride	G
Aluminum Hydroxide	G
Aluminum Sulfide	L
Ammonia (Gas)	G
Ammonia (Liquid)	G
Ammonium Acetate (Conc.)	G
Ammonium Bicarbonate	G
Ammonium Chloride	G
Ammonium Hydroxide	U
Ammonium Nitrate	G
Aniline	U
Aniline Sulfate	U
Barium Chloride	G
Barium Hydroxide	G
Beer	L
Benzene	U
Benzyl Alcohol	U
Bromine	U
Butyl Alcohol	G
Calcium Carbonate	G
Calcium Chloride (Conc.)	G
Calcium Chloride (in 20% Mesh)	G
Calcium Hypochlorite (15% Cl2)	U
Calcium Hypochlorite (Conc.)	U
Carbon Dioxide	U
Carbon Monoxide	L
Carbon Tetrachloride	U
Carbonic Acid	L
Carbonic Acid Gas	G
Cetyl Alcohol	L
Chlorine (10% Gas)	U
Chlorine (100% Gas)	U
Chlorine (Solution)	U
Chloroform	U

Material Handled	68°F
Chromate (25%)	U
Citric Acid	G
Copper Chloride	G
Copper Nitrate	G
Copper Sulfate	
Creosote Oil	U
Dextrin	G
Dichlorobenzene	U
Dichloromethane	U
Diethyl Ether	U
Emulsifier	G
Ether	L
Ethyl Acetate	U
Ethyl Alcohol (100%)	G
Ethyl Alcohol (6%)	G
Ethylene Glycol	G
Fluorine	U
Formaldehyde (40%)	L
Glycerol	G
Grape Sugar	G
Hydrochloric Acid (10%)	L
Hydrochloric Acid (20%)	L
Hydrochloric Acid (Conc.)	L
Hydrogen	L
Hydrogen Chloride (Anhydride)	L
Hydrogen Peroxide (3%)	U
Hydrogen Peroxide (30%)	U
Hydrogen Peroxide (80% or more)	U
Hydrogen Sulfide	U
lodine	U
Iron Chloride	G
Iron Sulfate	G
Isopropyl Alcohol	L
Magnesium Carbonate	G
Magnesium Chloride	G
Magnesium Hydroxide	L
Magnesium Sulfate	L
Methyl Alcohol (100%)	G
Methyl Alcohol (6%)	G

Material Handled	68°F
Methyl Ethyl Ketone (MEK)	U
Mineral Oil	U
Monochlorobenzene	U
Nitric Acid (5%)	U
Nitric Acid (50%)	U
Nitric Acid (70%)	U
Nitric Acid (95%)	U
Nitrous Acid (10%)	L
Oleic Acid	U
Oxalic Acid	L
Ozone	U
Paraffin	U
Perchloroethylene	U
Phenol	U
Phosphoric Acid (30%)	U
Potassium Bichromate	U
Potassium Bromide	G
Potassium Chloride	G
Potassium Cyanide	G
Potassium Fluoride	G
Potassium Hydroxide (10%)	L
Potassium Hydroxide (Conc.)	L
Potassium Permanganate	U
Potassium Sulfate	G
Propylene Glycol	L
Sake	G
Salt Water	G
Sodium Bicarbonate	G
Sodium Chloride	G
Sodium Hydroxide (10%)	G
Sodium Hydroxide (Conc.)	G
Soy Sauce	G
Stearic Acid	L
Sulfuric Acid (10%)	U
Tetrahydrofuran	U
Toluene	U
Transformer Oil	U
Water	G
Zinc chloride	G

## **Tigerflex<sup>™</sup> Products Custom Inquiry Form**

Company Profile				
Company Name			Contact	
Address	(	City	St	tate Zip
Phone	Fax		E-mail _	
Application Details				
Application				
				Indoor 🗖 Outdoor 🗖
				Solid 🖬 Liquid 🖫 Gas 🖫
-				·
Hose Construction				
Hose style:				
• Smooth profile (e.g. F series): 🖵				
• Convoluted profile (e.g. W series	s): 🗖			
• Externally reinforced (e.g. GT se	ries): 🖵			
• Other:   Describe				
Similar to existing Tigerflex™ hos	e part number	(s) (if applicable)		
Flex material		Flex color		Food Grade? Yes 🗆 No 🗆
Helix material		Helix color _		Food Grade? Yes 🗆 No 🗆
Yarn reinforcement? Yes ☐ No ☐	•			Grounding wire? Yes ☐ No ☐
Hose size(s) (ID)				
Required working pressure		·		-
Required bending radius		Required hose weig		Ibs
Hose Length		Tolerance +/		
Approvals required?				
Other requirements				
<b>Delivery Information</b>				
Estimated annual volume		Reoccurring? Yes	s □ No □	Required ship date
Special packaging or shipping rec	luirements			
Submit to:				
Fax: (847) 885-9010 • Email: custo	omerservice@l	kuriyama.com • Subi	mission dat	te

## Cautionary Statement

All Products sold and distributed by Kuriyama of America, Inc. are in the nature of commodities and they are sold by published specifications and not for particular purposes, uses or applications. Purchaser shall first determine their suitability for the intended purposes, uses or applications and shall either conduct its own engineering studies or tests, or retain qualified engineers, consultants or testing laboratories and consult with them before determining the proper use, suitability or propriety of the merchandise or Products for the intended purposes, uses or applications.

Kuriyama of America, Inc. ("Seller") does not recommend the Products for any particular purpose, use or application, and the Purchaser or user thereof shall assume full responsibility for the suitability, propriety, use and application of the Products. Purchaser shall follow all instructions contained in Seller's catalogs, brochures, technical bulletins and other documents regarding the Products. The Products, including but not limited to, hose, tubing or couplings, may fail due to the use or conveyance of substances at elevated or lowered temperatures or at excessive pressure, the conveyance of abrasive, injurious, flammable, explosive or damaging substances.

Hose or tubing used in bent configurations will be subjected to increased abrasion. Hose clamps or couplings may loosen after initial installation and all sections of hose and tubing including connections, couplings, clamps, conductivity and bonding should be inspected frequently, regularly and consistently, and should be replaced, adjusted or re-tightened for the avoidance of leakage, for the prevention of injuries or damages, and for general safety purposes. Except as indicated in its Limited Warranty, Seller shall not be liable or responsible for direct or indirect injuries or damages caused by or attributed to the failure or malfunction of any Products sold or distributed by it.

Purchasers or users of the Products should frequently and consistently undertake inspections and protective measures with respect to the use and application of Products, which should include the examination of tube and cover, conditions of the hose or tubing, and the identification, repair or replacement of sections showing cracking, blistering, separations, internal and external abrasions, leaking or slipped couplings or connections and make proper proof tests.

## **Limited Warranty**

The Products sold or distributed by Seller are warranted to its customers to be free from defects in material and workmanship at the time of shipment by us, subject to the following provisions. ALL WARRANTY CLAIMS SHALL BE MADE WITHIN SIX (6) MONTHS AFTER SELLER SHIPPED THE PRODUCTS. SELLER'S LIABILITY HEREUNDER IS LIMITED AT SELLER'S EXCLUSIVE DISCRETION, TO 1) THE PURCHASE PRICE OF ANY PRODUCTS PROVING DEFECTIVE; 2) REPAIR OF ANY DEFECTIVE PRODUCT OR PART THEREOF; OR 3) REPLACEMENT OF ANY DEFECTIVE PRODUCT OR PART UPON ITS AUTHORIZED RETURN TO SELLER.

THIS WARRANTY IS IN LIEU OF AND EXCLUDES ALL OTHER WARRANTIES. EXPRESSED. IMPLIED. STATUTORY. OR OTHERWISE CREATED UNDER APPLICABLE LAW INCLUDING, BUT NOT LIMITED TO, THE WARRANTY OF MERCHANTABILITY AND THE WARRANTY OF FITNESS FOR A PARTICULAR PURPOSE. IN NO EVENT SHALL SELLER OR THE MANUFACTURER OF THE PRODUCT BE LIABLE FOR SPECIAL, INCIDENTAL, OR CONSEQUEN-TIAL DAMAGES, INCLUDING LOSS OF PROFITS, WHETHER OR NOT CAUSED BY OR RESULTING FROM THE NEGLIGENCE OF SELLER AND/OR THE MANUFACTURER OF THE PRODUCT, UNLESS SPECIFICALLY PROVIDED HEREIN. IN ADDITION, THIS WARRANTY SHALL NOT APPLY TO ANY PRODUCTS OR PORTIONS THEREOF WHICH HAVE BEEN SUBJECTED TO ABUSE, MISUSE, IMPROPER INSTALLATION, MAINTENANCE, OR OPERATION, ELECTRICAL FAILURE OR ABNORMAL CONDITIONS, AND TO PRODUCTS WHICH HAVE BEEN TAMPERED WITH, ALTERED, MODIFIED, REPAIRED, REWORKED BY ANYONE NOT APPROVED BY SELLER, OR USED IN ANY MANNER INCONSISTENT WITH THE PROVISIONS OF THE "CAUTIONARY STATEMENT" ABOVE OR ANY INSTRUCTIONS OR SPECIFICATIONS PROVIDED WITH OR FOR THE PRODUCT.

09/17/18 RFV

#### Distributed by:

Tel 888.792.2223 sales@plastixs.com











